

## LCCI – London Tomorrow Businesses – March 2019

Methodology: ComRes interviewed 502 London business decision makers online between 11<sup>th</sup> March and 20<sup>th</sup> March 2019. Data were weighted to be representative of all London businesses by company size and broad industry sector. ComRes is a member of the British Polling Council and abides by its rules. Full tables at <u>www.comresglobal.com</u>

All press releases or other publications must be checked with ComRes before use. ComRes requires 48 hours to check a press release unless otherwise agreed.

For information about commissioning research please contact <u>info@comresglobal.com</u> or call +44 (0)20 7871 8660.

To register for Pollwatch, featuring commentary and insight from the ComRes team, please email: pollwatch@comresglobal.com

### **REPUTATION | COMMUNICATIONS | PUBLIC POLICY**

Four Millbank | London | SW1P 3JA | T. +44 (0)20 7871 8660 Rond-Point Schuman / Schumanplein 6 | Box 5 | 1040 Bruxelles | T. +32 (0)2 234 63 82 51/F Raffles City | No.268 Xi Zang Middle Road | HuangPu District Shanghai | 200001 China | T. +86 (0)21 2312 7674

Q1A_SUM. However you voted in the June 2016 referendum, what, if anything, do you see as the biggest potential opportunities Brexit could bring for London? SUMMARY TABLE	1
Q1A_1. However you voted in the June 2016 referendum, what, if anything, do you see as the biggest potential opportunities Brexit could bring for London? Biggest potential opportunity	. 2
Q1A_2. However you voted in the June 2016 referendum, what, if anything, do you see as the biggest potential opportunities Brexit could bring for London? Second biggest potential opportunity	4
Q1A_3. However you voted in the June 2016 referendum, what, if anything, do you see as the biggest potential opportunities Brexit could bring for London? Third biggest potential opportunity Base: All business leaders	6
Q1A_TOP 3. However you voted in the June 2016 referendum, what, if anything, do you see as the biggest potential opportunities Brexit could bring for London? NET: TOP 3 POTENTIAL OPPORTUNITIES SUMMARY	8
Q1A_NOT TOP 3. However you voted in the June 2016 referendum, what, if anything, do you see as the biggest potential opportunities Brexit could bring for London? NET: NOT TOP 3 POTENTIAL OPPORTUNITIES SUMMARYBase: All business leaders	. 10
Q1Aa. However you voted in the June 2016 referendum, what, if anything, do you see as the biggest potential opportunities Brexit could bring for London? For London to position itself as a truly global city trading internationallyBase: All business leaders	. 12
Q1Ab. However you voted in the June 2016 referendum, what, if anything, do you see as the biggest potential opportunities Brexit could bring for London? For London to benefit from the UK making new trade deals with countries outside the EU	. 13
Q1Ac. However you voted in the June 2016 referendum, what, if anything, do you see as the biggest potential opportunities Brexit could bring for London? For reform of the political system so that cities like London get more power over how their tax revenues are spent	. 14
Q1Ad. However you voted in the June 2016 referendum, what, if anything, do you see as the biggest potential opportunities Brexit could bring for London? To have a migration system that targets people with the labour and skills London needs in the future	. 15
Q1Ae. However you voted in the June 2016 referendum, what, if anything, do you see as the biggest potential opportunities Brexit could bring for London? For London businesses to face less red tape and regulation	. 16
Q1Af. However you voted in the June 2016 referendum, what, if anything, do you see as the biggest potential opportunities Brexit could bring for London? For people and businesses in the UK to have lower taxes	. 17
Q1Ag. However you voted in the June 2016 referendum, what, if anything, do you see as the biggest potential opportunities Brexit could bring for London? Other	. 18
Q1B_SUM. However you voted in the June 2016 referendum, what, if anything, do you see as the biggest potential opportunities Brexit could bring for London? SUMMARY TABLE	. 19
Q1B_1. However you voted in the June 2016 referendum, what, if anything, do you see as the biggest potential opportunities Brexit could bring for London? Biggest potential opportunity Base: All business leaders excl. don't know	20
Q1B_2. However you voted in the June 2016 referendum, what, if anything, do you see as the biggest potential opportunities Brexit could bring for London? Second biggest potential opportunity Base: All business leaders excl. don't know	. 22
Q1B_3. However you voted in the June 2016 referendum, what, if anything, do you see as the biggest potential opportunities Brexit could bring for London? Third biggest potential opportunity Base: All business leaders excl. don't know	. 24
Q1B_TOP 3. However you voted in the June 2016 referendum, what, if anything, do you see as the biggest potential opportunities Brexit could bring for London? NET: TOP 3 POTENTIAL OPPORTUNITIES SUMMARY	. 26
Q1B_NOT TOP 3. However you voted in the June 2016 referendum, what, if anything, do you see as the biggest potential opportunities Brexit could bring for London? NET: NOT TOP 3 POTENTIAL OPPORTUNITIES SUMMARY	. 28
Q1Ba. However you voted in the June 2016 referendum, what, if anything, do you see as the biggest potential opportunities Brexit could bring for London? For London to position itself as a truly global city trading internationally Base: All business leaders excl. don't know	. 30
Q1Bb. However you voted in the June 2016 referendum, what, if anything, do you see as the biggest potential opportunities Brexit could bring for London? For London to benefit from the UK making new trade deals with countries outside the EU	. 31
Q1Bc. However you voted in the June 2016 referendum, what, if anything, do you see as the biggest potential opportunities Brexit could bring for London? For reform of the political system so that cities like London get more power over how their tax revenues are spent	. 32



Q1Bd. However you voted in the June 2016 referendum, what, if anything, do you see as the biggest potential opportunities Brexit could bring for London? To have a migration system that targets people with the labour and skills London needs in the future	33
Q1Be. However you voted in the June 2016 referendum, what, if anything, do you see as the biggest potential opportunities Brexit could bring for London? For London businesses to face less red tape and regulation	34
Q1Bf. However you voted in the June 2016 referendum, what, if anything, do you see as the biggest potential opportunities Brexit could bring for London? For people and businesses in the UK to have lower taxes Base: All business leaders excl. don't know	35
Q1Bg. However you voted in the June 2016 referendum, what, if anything, do you see as the biggest potential opportunities Brexit could bring for London? Other	36
Q2A_SUM. However you voted in the June 2016 referendum, what, if anything, do you see as the biggest potential risks Brexit could have for London? SUMMARY TABLE	37
Q2A_1. However you voted in the June 2016 referendum, what, if anything, do you see as the biggest potential risks Brexit could have for London? Biggest potential risk	38
Q2A_2. However you voted in the June 2016 referendum, what, if anything, do you see as the biggest potential risks Brexit could have for London? Second biggest potential risk Base: All business leaders	40
Q2A_3. However you voted in the June 2016 referendum, what, if anything, do you see as the biggest potential risks Brexit could have for London? Third biggest potential risk Base: All business leaders	42
Q2A_TOP 3. However you voted in the June 2016 referendum, what, if anything, do you see as the biggest potential risks Brexit could have for London? NET: TOP 3 POTENTIAL RISKS SUMMARY	44
Q2A_NOT TOP 3. However you voted in the June 2016 referendum, what, if anything, do you see as the biggest potential risks Brexit could have for London? NET: NOT TOP 3 POTENTIAL RISKS SUMMARY	46
Q2Aa. However you voted in the June 2016 referendum, what, if anything, do you see as the biggest potential risks Brexit could have for London? Reduced access to European markets	48
Q2Ab. However you voted in the June 2016 referendum, what, if anything, do you see as the biggest potential risks Brexit could have for London? Increased costs of trading with European countries	49
Q2Ac. However you voted in the June 2016 referendum, what, if anything, do you see as the biggest potential risks Brexit could have for London? Reduced ability to travel to European countries	50
Q2Ad. However you voted in the June 2016 referendum, what, if anything, do you see as the biggest potential risks Brexit could have for London? Short-term uncertainty about the UK's relationships with other countries	51
Q2Ae. However you voted in the June 2016 referendum, what, if anything, do you see as the biggest potential risks Brexit could have for London? Difficulties recruiting the labour and skills the UK requires	52
Q2Af. However you voted in the June 2016 referendum, what, if anything, do you see as the biggest potential risks Brexit could have for London? The loss of international investment in the UK	53
Q2Ag. However you voted in the June 2016 referendum, what, if anything, do you see as the biggest potential risks Brexit could have for London? Other Base: All business leaders	54
Q2B_SUM. However you voted in the June 2016 referendum, what, if anything, do you see as the biggest potential risks Brexit could have for London? SUMMARY TABLE	55
Q2B_1. However you voted in the June 2016 referendum, what, if anything, do you see as the biggest potential risks Brexit could have for London? Biggest potential risk	56
Q2B_2. However you voted in the June 2016 referendum, what, if anything, do you see as the biggest potential risks Brexit could have for London? Second biggest potential risk Base: All business leaders excl. don't know	57
Q2B_3. However you voted in the June 2016 referendum, what, if anything, do you see as the biggest potential risks Brexit could have for London? Third biggest potential risk	59
Q2B_TOP 3. However you voted in the June 2016 referendum, what, if anything, do you see as the biggest potential risks Brexit could have for London? NET: TOP 3 POTENTIAL RISKS SUMMARY	61



Q2B_NOT TOP 3. However you voted in the June 2016 referendum, what, if anything, do you see as the biggest potential risks Brexit could have for London? NET: NOT TOP 3 POTENTIAL RISKS SUMMARY	63
Q2Aa. However you voted in the June 2016 referendum, what, if anything, do you see as the biggest potential risks Brexit could have for London? Reduced access to European markets	65
Q2Ab. However you voted in the June 2016 referendum, what, if anything, do you see as the biggest potential risks Brexit could have for London? Increased costs of trading with European countries	66
Q2Ac. However you voted in the June 2016 referendum, what, if anything, do you see as the biggest potential risks Brexit could have for London? Reduced ability to travel to European countries	67
Q2Ad. However you voted in the June 2016 referendum, what, if anything, do you see as the biggest potential risks Brexit could have for London? Short-term uncertainty about the UK's relationships with other countries	68
Q2Ae. However you voted in the June 2016 referendum, what, if anything, do you see as the biggest potential risks Brexit could have for London? Difficulties recruiting the labour and skills the UK requires	69
Q2Af. However you voted in the June 2016 referendum, what, if anything, do you see as the biggest potential risks Brexit could have for London? The loss of international investment in the UK	70
Q2Ag. However you voted in the June 2016 referendum, what, if anything, do you see as the biggest potential risks Brexit could have for London? Other	71
Q3A_SUM. After the UK leaves the European Union, which of the following do you think should be the priorities for London? SUMMARY TABLE	72
Q3A_1. After the UK leaves the European Union, which of the following do you think should be the priorities for London? Highest priority Base: All business leaders	73
Q3A_2. After the UK leaves the European Union, which of the following do you think should be the priorities for London? Second highest priority Base: All business leaders	74
Q3A_3. After the UK leaves the European Union, which of the following do you think should be the priorities for London? Third highest priority Base: All business leaders	75
Q3A_TOP 3. After the UK leaves the European Union, which of the following do you think should be the priorities for London? NET: TOP 3 PRIORITIES SUMMARY	76
Q3A_NOT TOP 3. After the UK leaves the European Union, which of the following do you think should be the priorities for London? NET: NOT TOP 3 PRIORITIES SUMMARY	77
Q3Aa. After the UK leaves the European Union, which of the following do you think should be the priorities for London? Building more homes Base: All business leaders	78
Q3Ab. After the UK leaves the European Union, which of the following do you think should be the priorities for London? Building a third runway at Heathrow	79
Q3Ac. After the UK leaves the European Union, which of the following do you think should be the priorities for London? Building Crossrail 2 Base: All business leaders	80
Q3Ad. After the UK leaves the European Union, which of the following do you think should be the priorities for London? Building a second runway at Gatwick	81
Q3Ae. After the UK leaves the European Union, which of the following do you think should be the priorities for London? Tackling knife crime	82
Q3Af. After the UK leaves the European Union, which of the following do you think should be the priorities for London? Upskilling London's workforce	83
Q3B_SUM. After the UK leaves the European Union, which of the following do you think should be the priorities for London? SUMMARY TABLE Base: All business leaders excl. don't know	84
Q3B_1. After the UK leaves the European Union, which of the following do you think should be the priorities for London? Highest priority Base: All business leaders excl. don't know	85



Q3B_2. After the UK leaves the European Union, which of the following do you think should be the priorities for London? Second highest priority	86
Q3B_3. After the UK leaves the European Union, which of the following do you think should be the priorities for London? Third highest priority Base: All business leaders excl. don't know	. 87
Q3B_TOP 3. After the UK leaves the European Union, which of the following do you think should be the priorities for London? NET: TOP 3 PRIORITIES SUMMARY Base: All business leaders excl. don't know	88
Q3B_NOT TOP 3. After the UK leaves the European Union, which of the following do you think should be the priorities for London? NET: NOT TOP 3 PRIORITIES SUMMARY Base: All business leaders excl. don't know	89
Q3Ba. After the UK leaves the European Union, which of the following do you think should be the priorities for London? Building more homes Base: All business leaders excl. don't know	90
Q3Bb. After the UK leaves the European Union, which of the following do you think should be the priorities for London? Building a third runway at Heathrow	91
Q3Bc. After the UK leaves the European Union, which of the following do you think should be the priorities for London? Building Crossrail 2 Base: All business leaders excl. don't know	92
Q3Bd. After the UK leaves the European Union, which of the following do you think should be the priorities for London? Building a second runway at Gatwick	93
Q3Be. After the UK leaves the European Union, which of the following do you think should be the priorities for London? Tackling knife crime	94
Q3Bf. After the UK leaves the European Union, which of the following do you think should be the priorities for London? Upskilling London's workforce	. 95
Q4_1. For each of these pairs of statements, please indicate which one is closest to your views:	96
Q4_2. For each of these pairs of statements, please indicate which one is closest to your views: Base: All business leaders	97
Q4_3. For each of these pairs of statements, please indicate which one is closest to your views:	98
Q5A_SUM. To what extent do you agree or disagree with each of the following statements? SUMMARY TABLE	99
Q5A_1. To what extent do you agree or disagree with each of the following statements? London is well-placed to take advantage of a more global outlook for the UK	. 100
Q5A_2. To what extent do you agree or disagree with each of the following statements? Even if there are short term setbacks, London will prosper after Brexit	. 101
Q5A_3. To what extent do you agree or disagree with each of the following statements? Brexit is an opportunity for London's local and regional government to take more control over how the city is run	102
Q5B_SUM. To what extent do you agree or disagree with each of the following statements? SUMMARY TABLE	. 103
Q5B_1. To what extent do you agree or disagree with each of the following statements? London is well-placed to take advantage of a more global outlook for the UK	. 104
Q5B_2. To what extent do you agree or disagree with each of the following statements? Even if there are short term setbacks, London will prosper after Brexit	. 105
Q5B_3. To what extent do you agree or disagree with each of the following statements? Brexit is an opportunity for London's local and regional government to take more control over how the city is run	106
Q6A_SUM. After the UK leaves the European Union, which of the following do you think will be most important to ensure London is successful? SUMMARY TABLE	. 107



Q6A_1. After the UK leaves the European Union, which of the following do you think will be most important to ensure London is successful? Most important	108
Q6A_2. After the UK leaves the European Union, which of the following do you think will be most important to ensure London is successful? Second most important	110
Q6A_3. After the UK leaves the European Union, which of the following do you think will be most important to ensure London is successful? Third most important	112
Q6A_TOP 3. After the UK leaves the European Union, which of the following do you think will be most important to ensure London is successful? NET: TOP 3 IMPORTANT SUMMARY	. 114
Q6A_NOT TOP 3. After the UK leaves the European Union, which of the following do you think will be most important to ensure London is successful? NET: NOT TOP 3 IMPORTANT SUMMARY	116
Q6Aa. After the UK leaves the European Union, which of the following do you think will be most important to ensure London is successful? Giving the Mayor more control over tax levels in London	118
Q6Ab. After the UK leaves the European Union, which of the following do you think will be most important to ensure London is successful? Ensuring that more of the tax collected in London is spent in London	119
Q6Ac. After the UK leaves the European Union, which of the following do you think will be most important to ensure London is successful? Putting suburban rail services under the control of Transport for London	. 120
Q6Ad. After the UK leaves the European Union, which of the following do you think will be most important to ensure London is successful? Giving the Mayor more powers to encourage the building of new homes in London	. 121
Q6Ae. After the UK leaves the European Union, which of the following do you think will be most important to ensure London is successful? Allowing London to set its own immigration targets for people with key skills (e.g. in technology or medicine)	122
Q6Af. After the UK leaves the European Union, which of the following do you think will be most important to ensure London is successful? Giving the Mayor more control over education provision in London	123
Q6Ag. After the UK leaves the European Union, which of the following do you think will be most important to ensure London is successful? Giving the Mayor more control over healthcare provision in London	124
Q6B_SUM. After the UK leaves the European Union, which of the following do you think will be most important to ensure London is successful? SUMMARY TABLE	125
Q6B_1. After the UK leaves the European Union, which of the following do you think will be most important to ensure London is successful? Most important	126
Q6B_2. After the UK leaves the European Union, which of the following do you think will be most important to ensure London is successful? Second most important	128
Q6B_3. After the UK leaves the European Union, which of the following do you think will be most important to ensure London is successful? Third most important	130
Q6B_TOP 3. After the UK leaves the European Union, which of the following do you think will be most important to ensure London is successful? NET: TOP 3 IMPORTANT SUMMARY	. 132
Q6B_NOT TOP 3. After the UK leaves the European Union, which of the following do you think will be most important to ensure London is successful? NET: NOT TOP 3 IMPORTANT SUMMARY Base: All business leaders excl. don't know	134
Q6Ba. After the UK leaves the European Union, which of the following do you think will be most important to ensure London is successful? Giving the Mayor more control over tax levels in London	136
Q6Bb. After the UK leaves the European Union, which of the following do you think will be most important to ensure London is successful? Ensuring that more of the tax collected in London is spent in London	137
Q6Bc. After the UK leaves the European Union, which of the following do you think will be most important to ensure London is successful? Putting suburban rail services under the control of Transport for London	. 138
Q6Bd. After the UK leaves the European Union, which of the following do you think will be most important to ensure London is successful? Giving the Mayor more powers to encourage the building of new homes in London	139



Q6Be. After the UK leaves the European Union, which of the following do you think will be most important to ensure London is successful? Allowing London to set its own immigration targets for people with key skills (e.g. in technology or medicine)Base: All business leaders excl. don't know	. 140
Q6Bf. After the UK leaves the European Union, which of the following do you think will be most important to ensure London is successful? Giving the Mayor more control over education provision in London	141
Q6Bg. After the UK leaves the European Union, which of the following do you think will be most important to ensure London is successful? Giving the Mayor more control over healthcare provision in London	142



LCCI - London Tomorrow 2019 – Wave 3 Q1A\_SUM. However you voted in the June 2016 referendum, what, if anything, do you see as the biggest potential opportunities Brexit could bring for London?

### SUMMARY TABLE Base: All business leaders

							NETS	
	Total	Biggest potential opportunity	Second biggest potential opportunity	Third biggest potential opportunity	Don't know	Top 3 potential opportunities	Not top 3 potential opportunities	Mean
For London to benefit from the UK making new trade deals	502	97	95	73	65	265	172	1.9
with countries outside the EU	100%	19%	19%	15%	13%	53%	34%	
For London to position itself as a truly global city trading	502	112	65	60	65	237	200	1.8
internationally	100%	22%	13%	12%	13%	47%	40%	
For London businesses to face less red tape and regulation	502	67	78	74	65	219	218	2.0
	100%	13%	16%	15%	13%	44%	43%	
To have a migration system that targets people with the	502	51	76	78	65	205	232	2.1
labour and skills London needs in the future	100%	10%	15%	16%	13%	41%	46%	
For people and businesses in the UK to have lower taxes	502	40	49	53	65	142	295	2.1
	100%	8%	10%	11%	13%	28%	59%	
For reform of the political system so that cities like London	502	33	43	61	65	137	300	2.2
get more power over how their tax revenues are spent	100%	7%	9%	12%	13%	27%	60%	
Other	502	37	3	2	65	42	395	1.2
	100%	7%	1%	*	13%	8%	79%	

Table 1/1

Online fieldwork: 11th - 20th March 2019

# LCCI - London Tomorrow 2019 – Wave 3 Q1A\_1. However you voted in the June 2016 referendum, what, if anything, do you see as the biggest potential opportunities Brexit could bring for London?

### Biggest potential opportunity Base: All business leaders

		BUSINE	SS SIZE				INDU	STRY				MANUFACTURIN	G/SERVICES	LOCA	TION
	Total	0-9	10+	Agriculture, forestry & fishing / production	Construction /	Motor trades / wholesale / retail / transport & storage / accommodation & food services	Information &	Finance & insurance / business administration and support	Professional, scientific & technical	Public administration and defence / education / health	Arts, entertainment, recreation and other services	Manufacturing	Services	Inner London	Outer London
Significance Level: 95%	, otai	a	b	*C	d	e	f	g	h	i	j	k		m	n
Unweighted Total	502	345	157	17	73	107	42	63	99	36	65	54	448	278	224
Weighted Total	502 100%	450 100%	52 100%	18 100%	70 100%	104 100%	67 100%	57 100%	119 100%	30 100%	38 100%	49 100%	453 100%	256 100%	246 100%
For London to position itself as a truly global city trading internationally	112 22%	102 23%	11 20%	2 11%	14 20% j	30 28% ij	19 29% ij	18 31% ij	24 21% j	3 8%	3 7%	9 19%	103 23%	45 17%	68 27% m
For London to benefit from the UK making new trade deals with countries outside the EU	97 19%	86 19%	11 21%	3 17%	18 26% f	25 24% f	2 3%	9 16% f	24 20% f	10 32% fj	6 15%	11 22%	86 19%	53 21%	44 18%
For London businesses to face less red tape and regulation	67 13%	59 13%	8 14%	2 9%	10 14%	17 16%	15 22% h	7 13%	9 8%	3 12%	4 12%	5 10%	62 14%	34 13%	33 13%
To have a migration system that targets people with the labour and skills London needs in the future	51 10%	48 11% b	3 5%	-	13 19% egij	8 8%	6 10%	3 6%	16 14%	1 4%	2 5%	5 9%	46 10%	29 11%	22 9%
For people and businesses in the UK to have lower taxes	40 8%	34 8%	6 11%	3 17%	4 6%	9 9%	2 4%	8 14% h	6 5%	4 14%	3 7%	6 12%	34 8%	22 9%	18 7%

Columns Tested: a,b - c,d,e,f,g,h,i,j - k,l - m,n



-Page 2

Table 2/1

# LCCI - London Tomorrow 2019 – Wave 3 Q1A\_1. However you voted in the June 2016 referendum, what, if anything, do you see as the biggest potential opportunities Brexit could bring for London?

### Biggest potential opportunity Base: All business leaders

		BUSINE	SS SIZE				INDUS	STRY				MANUFACTURIN	LOCATION		
	Total	0-9	10+	Agriculture, forestry & fishing / production	Construction / property	Motor trades / wholesale / retail / transport & storage / accommodation & food services	Information & communication	Finance & insurance / business administration and support	Professional, scientific & technical	Public administration and defence / education / health	Arts, entertainment, recreation and other services	Manufacturing	Services	Inner London	Outer London
Significance Level: 95%		а	b	*c	d	е	f	g	h	i	j	k	I	m	n
Unweighted Total	502	345	157	17	73	107	42	63	99	36	65	54	448	278	224
Weighted Total	502 100%	450 100%	52 100%	18 100%	70 100%	104 100%	67 100%	57 100%	119 100%	30 100%	38 100%	49 100%	453 100%	256 100%	246 100%
For reform of the political system so that cities like London get more power over how their tax revenues are spent	33 7%	25 6%	8 16% a	3 19%	5 8%	4 4%	6 8%	1 1%	7 6%	4 12% g	4 10% g	6 12%	27 6%	15 6%	18 7%
Other	37 7%	34 8%	3 6%	* 1%	-	2 2%	1 2%	6 10% de	17 15% def	2 8% d	8 21% def	*	37 8% k	17 7%	20 8%
Don't know	65 13%	62 14% b	3 6%	5 26%	5 8%	9 9%	15 22% deg	5 8%	15 12%	3 10%	9 23% deg	8 15%	57 13%	40 16%	25 10%

Columns Tested: a,b - c,d,e,f,g,h,i,j - k,l - m,n



Online fieldwork: 11th - 20th March 2019

# LCCI - London Tomorrow 2019 – Wave 3 Q1A\_2. However you voted in the June 2016 referendum, what, if anything, do you see as the biggest potential opportunities Brexit could bring for London?

### Second biggest potential opportunity Base: All business leaders

		BUSINE	SS SIZE	INDUSTRY MA								MANUFACTURIN	G/SERVICES	LOCA	TION
	Total	0-9	10+	Agriculture, forestry & fishing / production	Construction /	Motor trades / wholesale / retail / transport & storage / accommodation & food services	Information & communication	Finance & insurance / business administration and support	Professional, scientific & technical	Public administration and defence / education / health	Arts, entertainment, recreation and other services	Manufacturing	Services	Inner London	Outer London
Significance Level: 95%	, otai	a	b	*c	d	e	f	g	h	i	j	k		m	n
Unweighted Total	502	345	157	17	73	107	42	63	99	36	65	54	448	278	224
Weighted Total	502 100%	450 100%	52 100%	18 100%	70 100%	104 100%	67 100%	57 100%	119 100%	30 100%	38 100%	49 100%	453 100%	256 100%	246 100%
For London to benefit from the UK making new trade deals with countries outside the EU	95 19%	84 19%	11 20%	1 5%	12 17%	28 27% ij	16 24%	9 15%	23 19%	3 9%	4 12%	4 8%	91 20% k	41 16%	54 22%
For London businesses to face less red tape and regulation	78 16%	72 16%	6 11%	3 18%	15 21% ej	10 10%	8 13%	12 21% e	21 18%	5 16%	3 9%	11 23%	66 15%	38 15%	40 16%
To have a migration system that targets people with the labour and skills London needs in the future	76 15%	65 14%	11 22% a	2 11%	11 15%	27 26% fgh	7 11%	7 12%	11 9%	5 16%	6 17%	8 17%	68 15%	31 12%	45 18% m
For London to position itself as a truly global city trading internationally	65 13%	57 13%	8 16%	4 23%	11 16% f	17 16% f	1 1%	6 10%	11 9%	11 38% defghj	5 13% f	9 19%	56 12%	36 14%	29 12%
For people and businesses in the UK to have lower taxes	49 10%	43 10%	6 12%	3 16%	9 13%	6 6%	8 13%	6 11%	9 8%	2 6%	6 15% e	6 11%	43 10%	35 13% n	14 6%

Prepared by ComRes Ltd

Columns Tested: a,b - c,d,e,f,g,h,i,j - k,l - m,n



Online fieldwork: 11th - 20th March 2019

# LCCI - London Tomorrow 2019 – Wave 3 Q1A\_2. However you voted in the June 2016 referendum, what, if anything, do you see as the biggest potential opportunities Brexit could bring for London?

### Second biggest potential opportunity Base: All business leaders

		BUSINES	SS SIZE	INDUSTRY M								MANUFACTURIN	G/SERVICES	LOCA	TION
	Total	0-9	10+	Agriculture, forestry & fishing / production	Construction / property	Motor trades / wholesale / retail / transport & storage / accommodation & food services	Information & communication	Finance & insurance / business administration and support	Professional, scientific & technical	Public administration and defence / education / health	Arts, entertainment, recreation and other services	Manufacturing	Services	Inner London	Outer London
Significance Level: 95%		а	b	*c	d	e	f	g	h	i	j	k	I	m	n
Unweighted Total	502	345	157	17	73	107	42	63	99	36	65	54	448	278	224
Weighted Total	502 100%	450 100%	52 100%	18 100%	70 100%	104 100%	67 100%	57 100%	119 100%	30 100%	38 100%	49 100%	453 100%	256 100%	246 100%
For reform of the political system so that cities like London get more power over how their tax revenues are spent	43 9%	41 9%	3 5%	-	7 9%	4 4%	11 16% ej	11 19% ehj	9 8%	1 5%	1 3%	3 5%	41 9%	19 7%	24 10%
Other	3 1%	3 1%	-	-	-	1 1%	:	:	1 1%	-		-	3 1%	-	3 1%
Don't know	65 13%	62 14% b	3 6%	5 26%	5 8%	9 9%	15 22% deg	5 8%	15 12%	3 10%	9 23% deg	8 15%	57 13%	40 16%	25 10%
None of the above	28 6%	24 5%	4 8%	* 1%	-	2 2%	1 1%	2 4%	19 16% defgi	* 1%	3 9% de	*	28 6%	17 6%	11 5%

Columns Tested: a,b - c,d,e,f,g,h,i,j - k,l - m,n



Online fieldwork: 11th - 20th March 2019

Table 3/2

# LCCI - London Tomorrow 2019 – Wave 3 Q1A\_3. However you voted in the June 2016 referendum, what, if anything, do you see as the biggest potential opportunities Brexit could bring for London?

### Third biggest potential opportunity Base: All business leaders

		BUSINE	SS SIZE				INDUS	STRY				MANUFACTURIN	G/SERVICES	LOCA	TION
	Total	0-9	10+	Agriculture, forestry & fishing / production	Construction /	Motor trades / wholesale / retail / transport & storage / accommodation & food services	Information & communication	Finance & insurance / business administration and support	Professional, scientific & technical	Public administration and defence / education / health	Arts, entertainment, recreation and other services	Manufacturing	Services	Inner London	Outer London
Significance Level: 95%	Total	a	b	*c	d	e	f	g	h	i	j	k		m	n
Unweighted Total	502	345	157	17	73	107	42	63	99	36	65	54	448	278	224
Weighted Total	502 100%	450 100%	52 100%	18 100%	70 100%	104 100%	67 100%	57 100%	119 100%	30 100%	38 100%	49 100%	453 100%	256 100%	246 100%
To have a migration system that targets people with the labour and skills London needs in the future	78 16%	69 15%	9 17%	2 10%	11 16%	14 14%	15 23% h	11 19%	12 10%	9 30% ehj	4 10%	9 19%	69 15%	30 12%	48 19% m
For London businesses to face less red tape and regulation	74 15%	65 14%	9 18%	4 24%	15 21% f	21 20%	5 7%	6 10%	17 14%	3 10%	4 12%	8 16%	66 15%	34 13%	40 16%
For London to benefit from the UK making new trade deals with countries outside the EU	73 15%	67 15%	6 12%	2 11%	9 13%	11 11%	9 13%	12 22%	20 17%	4 15%	5 14%	5 10%	68 15%	37 15%	36 15%
For reform of the political system so that cities like London get more power over how their tax revenues are spent	61 12%	53 12%	7 14%	2 9%	10 14%	15 15%	6 9%	5 8%	14 12%	2 6%	7 19%	6 11%	55 12%	44 17% n	17 7%
For London to position itself as a truly global city trading internationally	60 12%	52 12%	8 14%	2 10%	7 10%	14 14%	5 8%	9 15%	14 12%	6 21% j	2 6%	2 4%	57 13%	29 11%	30 12%

Columns Tested: a,b - c,d,e,f,g,h,i,j - k,l - m,n



# LCCI - London Tomorrow 2019 – Wave 3 Q1A\_3. However you voted in the June 2016 referendum, what, if anything, do you see as the biggest potential opportunities Brexit could bring for London?

### Third biggest potential opportunity Base: All business leaders

	[	BUSINE	SS SIZE				INDU	STRY				MANUFACTURIN	G/SERVICES	LOCA	TION
	Total	0-9	10+	Agriculture, forestry & fishing / production	Construction /	Motor trades / wholesale / retail / transport & storage / accommodation & food services	Information & communication	Finance & insurance / business administration and support	Professional, scientific & technical	Public administration and defence / education / health	Arts, entertainment, recreation and other services	Manufacturing	Services	Inner London	Outer London
Significance Level: 95%		а	b	*c	d	e	f	g	h	i	j	k	1	m	n
Unweighted Total	502	345	157	17	73	107	42	63	99	36	65	54	448	278	224
Weighted Total	502 100%	450 100%	52 100%	18 100%	70 100%	104 100%	67 100%	57 100%	119 100%	30 100%	38 100%	49 100%	453 100%	256 100%	246 100%
For people and businesses in the UK to	53	48	5	2	11	16	11	6	4	2	1	10	43	22	31
have lower taxes	11%	11%	9%	9%	16% hj	15% hj	16% hj	11% j	3%	8%	2%	21% I	9%	8%	13%
Other	2	1	*	-	1	-	-	-	-	-	*	1	*	*	1
	*	*	1%	-	2%	-	-	-	-	-	1%	3% I	*	*	1%
Don't know	65 13%	62 14% b	3 6%	5 26%	5 8%	9 9%	15 22% deg	5 8%	15 12%	3 10%	9 23% deg	8 15%	57 13%	40 16%	25 10%
None of the above	36 7%	32 7%	4 8%	* 1%	-	3 3%	1 1%	4 6% d	23 20% defgi	* 1%	5 13% defi	*	36 8%	20 8%	17 7%

Prepared by ComRes Ltd

Columns Tested: a,b - c,d,e,f,g,h,i,j - k,l - m,n



Online fieldwork: 11th - 20th March 2019

Table 4/2

LCCI - London Tomorrow 2019 – Wave 3 Q1A\_TOP 3. However you voted in the June 2016 referendum, what, if anything, do you see as the biggest potential opportunities Brexit could bring for London?

## NET: TOP 3 POTENTIAL OPPORTUNITIES SUMMARY Base: All business leaders

		BUSINE	SS SIZE				INDU	STRY				MANUFACTURIN	G/SERVICES	LOCA	TION
				Agriculture, forestry & fishing /	Construction /	Motor trades / wholesale / retail / transport & storage / accommodation	Information &	Finance & insurance / business administration	Professional, scientific &	Public administration and defence / education /	Arts, entertainment, recreation and			Inner	Outer
	Total	0-9	10+	production	property	& food services	communication	and support	technical	health	other services	Manufacturing	Services	London	London
Significance Level: 95%		а	b	*c	d	е	f	g	h	i	j	k	I	m	n
Unweighted Total	502	345	157	17	73	107	42	63	99	36	65	54	448	278	224
Weighted Total	502	450	52	18	70	104	67	57	119	30	38	49	453	256	246
, , , , , , , , , , , , , , , , , , ,	100%	100%	100%	100%	100%	100%	100%	100%	100%	100%	100%	100%	100%	100%	100%
For London to benefit from the UK making	265	237	28	6	40	64	27	30	66	17	15	19	245	132	133
new trade deals with countries outside the EU	53%	53%	54%	33%	57%	62%	40%	53%	56%	56%	40%	40%	54%	51%	54%
20						TJ							K		
For London to position itself as a truly global	237	211	26	8	32	61	25	33	49	20	10	21	216	110	127
city trading internationally	47%	47%	50%	43%	46%	58%	38%	57%	41%	68%	26%	42%	48%	43%	52%
					j	fhj		j	j	dfhj					
For London businesses to face less red tape	219	196	23	9	39	47	28	25	47	11	12	24	195	106	113
and regulation	44%	44%	44%	51%	56%	46%	42%	44%	40%	38%	32%	50%	43%	42%	46%
					rij										
To have a migration system that targets	205	182	23	4	35	50	29	22	39	15	12	22	183	90	115
people with the labour and skills London	41%	40%	43%	22%	50%	48%	43%	38%	33%	50%	33%	45%	40%	35%	47%
needs in the future					hj	h									m
For people and businesses in the UK to	142	126	16	8	24	31	22	20	19	8	9	22	120	79	64
have lower taxes	28%	28%	31%	42%	35%	30%	33%	36%	16%	27%	25%	44%	27%	31%	26%
					h	h	h	h				1			

Columns Tested: a,b - c,d,e,f,g,h,i,j - k,l - m,n



LCCI - London Tomorrow 2019 – Wave 3 Q1A\_TOP 3. However you voted in the June 2016 referendum, what, if anything, do you see as the biggest potential opportunities Brexit could bring for London?

## NET: TOP 3 POTENTIAL OPPORTUNITIES SUMMARY Base: All business leaders

	Γ	BUSINES	SS SIZE				INDU	STRY				MANUFACTURIN	G/SERVICES	LOCA	ATION
	Total	0-9	10+	Agriculture, forestry & fishing / production	Construction / property	Motor trades / wholesale / retail / transport & storage / accommodation & food services	Information & communication	Finance & insurance / business administration and support	Professional, scientific & technical	Public administration and defence / education / health	Arts, entertainment, recreation and other services	Manufacturing	Services	Inner London	Outer London
Significance Level: 95%		а	b	*c	d	e	f	g	h	i	j	k	I	m	n
Unweighted Total	502	345	157	17	73	107	42	63	99	36	65	54	448	278	224
Weighted Total	502 100%	450 100%	52 100%	18 100%	70 100%	104 100%	67 100%	57 100%	119 100%	30 100%	38 100%	49 100%	453 100%	256 100%	246 100%
For reform of the political system so that cities like London get more power over how their tax revenues are spent	137 27%	119 26%	18 35% a	5 28%	22 31%	23 22%	23 34%	16 28%	31 26%	7 23%	12 31%	14 29%	123 27%	77 30%	60 24%
Other	42 8%	38 8%	4 7%	* 1%	1 2%	3 3%	1 2%	6 10% d	19 16% def	2 8%	8 22% def	1 3%	40 9%	18 7%	24 10%
Don't know	65 13%	62 14% b	3 6%	5 26%	5 8%	9 9%	15 22% deg	5 8%	15 12%	3 10%	9 23% deg	8 15%	57 13%	40 16%	25 10%

Prepared by ComRes Ltd

Columns Tested: a,b - c,d,e,f,g,h,i,j - k,l - m,n



Online fieldwork: 11th - 20th March 2019

Table 5/2

LCCI - London Tomorrow 2019 – Wave 3 Q1A\_NOT TOP 3. However you voted in the June 2016 referendum, what, if anything, do you see as the biggest potential opportunities Brexit could bring for London?

## NET: NOT TOP 3 POTENTIAL OPPORTUNITIES SUMMARY Base: All business leaders

		BUSINE	SS SIZE				INDU	STRY				MANUFACTURIN	G/SERVICES	LOCA	TION
	Total	0-9	10+	Agriculture, forestry & fishing / production	Construction / property	Motor trades / wholesale / retail / transport & storage / accommodation & food services	Information & communication	Finance & insurance / business administration and support	Professional, scientific & technical	Public administration and defence / education / health	Arts, entertainment, recreation and other services	Manufacturing	Services	Inner London	Outer London
Significance Level: 95%		а	b	*c	d	e	f	g	h	i i	j	k	I	m	n
Unweighted Total	502	345	157	17	73	107	42	63	99	36	65	54	448	278	224
Weighted Total	502	450	52	18	70	104	67	57	119	30	38	49	453	256	246
	100%	100%	100%	100%	100%	100%	100%	100%	100%	100%	100%	100%	100%	100%	100%
For reform of the political system so that	300	269	31	8	43	72	30	36	74	20	17	27	273	139	161
cities like London get more power over how their tax revenues are spent	60%	60%	59%	46%	61%	70% fj	44%	64% j	62% j	67% fj	45%	56%	60%	54%	66% m
For people and businesses in the UK to	295	263	33	6	40	64	30	32	85	19	20	20	275	138	158
have lower taxes	59%	58%	62%	32%	58%	61%	45%	56%	71% fgj	63%	52%	41%	61% k	54%	64% m
To have a migration system that targets	232	206	26	9	29	45	23	31	66	12	17	19	213	126	106
people with the labour and skills London needs in the future	46%	46%	50%	52%	42%	43%	35%	54% f	55% f	41%	44%	39%	47%	49%	43%
For London businesses to face less red tape	218	192	26	4	25	47	24	28	57	16	17	17	201	110	108
and regulation	43%	43%	50%	22%	36%	46%	36%	48%	48%	52%	45%	35%	44%	43%	44%
For London to position itself as a truly global	200	177	23	6	33	34	27	20	55	7	19	21	179	106	94
city trading internationally	40%	39%	43%	30%	47% i	33%	40%	35%	46% i	23%	51% ei	42%	40%	41%	38%

Columns Tested: a,b - c,d,e,f,g,h,i,j - k,l - m,n



LCCI - London Tomorrow 2019 – Wave 3 Q1A\_NOT TOP 3. However you voted in the June 2016 referendum, what, if anything, do you see as the biggest potential opportunities Brexit could bring for London?

### NET: NOT TOP 3 POTENTIAL OPPORTUNITIES SUMMARY Base: All business leaders

		BUSINE	SS SIZE				INDU	STRY				MANUFACTURIN	G/SERVICES	LOCA	TION
	Total	0-9	10+	Agriculture, forestry & fishing / production	Construction / property	Motor trades / wholesale / retail / transport & storage / accommodation & food services	Information & communication	Finance & insurance / business administration and support	Professional, scientific & technical	Public administration and defence / education / health	Arts, entertainment, recreation and other services	Manufacturing	Services	Inner London	Outer London
Significance Level: 95%		а	b	*c	d	е	f	g	h	i	j	k	I	m	n
Unweighted Total	502	345	157	17	73	107	42	63	99	36	65	54	448	278	224
Weighted Total	502 100%	450 100%	52 100%	18 100%	70 100%	104 100%	67 100%	57 100%	119 100%	30 100%	38 100%	49 100%	453 100%	256 100%	246 100%
For London to benefit from the UK making new trade deals with countries outside the EU	172 34%	151 34%	21 40%	7 41%	25 35%	31 30%	25 38%	22 39%	38 32%	10 35%	14 36%	22 45%	150 33%	85 33%	88 36%
Other	395 79%	350 78%	45 87% a	13 73%	63 90% fhj	91 88% hj	51 76% j	47 82% j	85 72% j	24 82% j	21 55%	40 82%	355 78%	198 77%	197 80%
Don't know	65 13%	62 14% b	3 6%	5 26%	5 8%	9 9%	15 22% deg	5 8%	15 12%	3 10%	9 23% deg	8 15%	57 13%	40 16%	25 10%

Columns Tested: a,b - c,d,e,f,g,h,i,j - k,l - m,n



Table 6/2

LCCI - London Tomorrow 2019 – Wave 3 Q1Aa. However you voted in the June 2016 referendum, what, if anything, do you see as the biggest potential opportunities Brexit could bring for London?

For London to position itself as a truly global city trading internationally Base: All business leaders

		Г	BUSINES	SS SIZE				INDU	STRY				MANUFACTURIN	G/SERVICES	LOCA	TION
		Total	0-9	10+	Agriculture, forestry & fishing / production	Construction /	Motor trades / wholesale / retail / transport & storage / accommodation & food services	Information & communication	Finance & insurance / business administration and support	Professional, scientific & technical	Public administration and defence / education / health	Arts, entertainment, recreation and other services	Manufacturing	Services	Inner London	Outer London
Significance Level: 95%			a	b	*c	d	e	f	g	h	i	j	k	I	m	n
Unweighted Total		502	345	157	17	73	107	42	63	99	36	65	54	448	278	224
Weighted Total		502 100%	450 100%	52 100%	18 100%	70 100%	104 100%	67 100%	57 100%	119 100%	30 100%	38 100%	49 100%	453 100%	256 100%	246 100%
Biggest potential opportunity (1	)	112 22%	102 23%	11 20%	2 11%	14 20% j	30 28% ij	19 29% ij	18 31% ij	24 21% j	3 8%	3 7%	9 19%	103 23%	45 17%	68 27% m
Second biggest potential opportunity (2)	)	65 13%	57 13%	8 16%	4 23%	11 16% f	17 16% f	1 1%	6 10%	11 9%	11 38% defghj	5 13% f	9 19%	56 12%	36 14%	29 12%
Third biggest potential opportunity (3)	)	60 12%	52 12%	8 14%	2 10%	7 10%	14 14%	5 8%	9 15%	14 12%	6 21% j	2 6%	2 4%	57 13%	29 11%	30 12%
Don't know		65 13%	62 14% b	3 6%	5 26%	5 8%	9 9%	15 22% deg	5 8%	15 12%	3 10%	9 23% deg	8 15%	57 13%	40 16%	25 10%
NETS																
Net: Top 3 potential opportunities		237 47%	211 47%	26 50%	8 43%	32 46% j	61 58% fhj	25 38%	33 57% j	49 41% j	20 68% dfhj	10 26%	21 42%	216 48%	110 43%	127 52%
Not top 3 potential opportunities		200 40%	177 39%	23 43%	6 30%	33 47% i	34 33%	27 40%	20 35%	55 46% i	7 23%	19 51% ei	21 42%	179 40%	106 41%	94 38%
Mean score Standard deviation Standard error		1.8 .82 .05	1.8 .82 .07	1.9 .84 .09	2.0 .74 .26	1.8 .79 .13	1.8 .82 .11	1.4 .84 .20	1.7 .87 .15	1.8 .87 .13	2.2 .65 .13	1.9 .75 .18	1.7 .67 .13	1.8 .84 .06	1.9 .81 .07	1.7 .83 .08

Columns Tested: a,b - c,d,e,f,g,h,i,j - k,l - m,n

Page 12

LCCI - London Tomorrow 2019 – Wave 3 Q1Ab. However you voted in the June 2016 referendum, what, if anything, do you see as the biggest potential opportunities Brexit could bring for London?

For London to benefit from the UK making new trade deals with countries outside the EU Base: All business leaders

		BUSINE	SS SIZE				INDU	STRY				MANUFACTURIN	G/SERVICES	LOCA	TION
	Total	0-9	10+	Agriculture, forestry & fishing / production	Construction /	Motor trades / wholesale / retail / transport & storage / accommodation & food services	Information & communication	Finance & insurance / business administration and support	Professional, scientific & technical	Public administration and defence / education / health	Arts, entertainment, recreation and other services	Manufacturing	Services	Inner London	Outer London
Significance Level: 95%		а	b	*c	d	e	f	g	h	i	j	k	I	m	n
Unweighted Total	502	345	157	17	73	107	42	63	99	36	65	54	448	278	224
Weighted Total	502 100%	450 100%	52 100%	18 100%	70 100%	104 100%	67 100%	57 100%	119 100%	30 100%	38 100%	49 100%	453 100%	256 100%	246 100%
Biggest potential opportunity (1)	97 19%	86 19%	11 21%	3 17%	18 26% f	25 24% f	2 3%	9 16% f	24 20% f	10 32% fj	6 15%	11 22%	86 19%	53 21%	44 18%
Second biggest potential opportunity (2)	95 19%	84 19%	11 20%	1 5%	12 17%	28 27% ij	16 24%	9 15%	23 19%	3 9%	4 12%	4 8%	91 20% k	41 16%	54 22%
Third biggest potential opportunity (3)	73 15%	67 15%	6 12%	2 11%	9 13%	11 11%	9 13%	12 22%	20 17%	4 15%	5 14%	5 10%	68 15%	37 15%	36 15%
Don't know	65 13%	62 14% b	3 6%	5 26%	5 8%	9 9%	15 22% deg	5 8%	15 12%	3 10%	9 23% deg	8 15%	57 13%	40 16%	25 10%
NETS															
Net: Top 3 potential opportunities	265 53%	237 53%	28 54%	6 33%	40 57%	64 62% fj	27 40%	30 53%	66 56%	17 56%	15 40%	19 40%	245 54% k	132 51%	133 54%
Not top 3 potential opportunities	172 34%	151 34%	21 40%	7 41%	25 35%	31 30%	25 38%	22 39%	38 32%	10 35%	14 36%	22 45%	150 33%	85 33%	88 36%
Mean score	1.9	1.9	1.8	1.8	1.8	1.8	2.2	2.1 e	1.9	1.7	2.0	1.7	1.9	1.9	1.9
Standard deviation Standard error	.80 .05	.80 .06	.79 .09	.99 .35	.81 .12	.73 .09	.60 .14	.85 .14	.82 .11	.90 .21	.87 .17	.87 .17	.79 .05	.82 .07	.77 .07

Columns Tested: a,b - c,d,e,f,g,h,i,j - k,l - m,n

LCCI - London Tomorrow 2019 – Wave 3 Q1Ac. However you voted in the June 2016 referendum, what, if anything, do you see as the biggest potential opportunities Brexit could bring for London?

For reform of the political system so that cities like London get more power over how their tax revenues are spent Base: All business leaders

		ſ	BUSINES	S SIZE				INDU	STRY				MANUFACTURIN	G/SERVICES	LOCA	TION
		Total	0-9	10+	Agriculture, forestry & fishing / production	Construction / property	Motor trades / wholesale / retail / transport & storage / accommodation & food services	Information & communication	Finance & insurance / business administration and support	Professional, scientific & technical	Public administration and defence / education / health	Arts, entertainment, recreation and other services	Manufacturing	Services	Inner London	Outer London
Significance Level: 95%			а	b	*c	d	e	f	g	h	i	j	k	I	m	n
Unweighted Total		502	345	157	17	73	107	42	63	99	36	65	54	448	278	224
Weighted Total		502 100%	450 100%	52 100%	18 100%	70 100%	104 100%	67 100%	57 100%	119 100%	30 100%	38 100%	49 100%	453 100%	256 100%	246 100%
Biggest potential opportunity (1	)	33 7%	25 6%	8 16% a	3 19%	5 8%	4 4%	6 8%	1 1%	7 6%	4 12% g	4 10% g	6 12%	27 6%	15 6%	18 7%
Second biggest potential opportunity (2	?)	43 9%	41 9%	3 5%	-	7 9%	4 4%	11 16% ej	11 19% ehj	9 8%	1 5%	1 3%	3 5%	41 9%	19 7%	24 10%
Third biggest potential opportunity (3	5)	61 12%	53 12%	7 14%	2 9%	10 14%	15 15%	6 9%	5 8%	14 12%	2 6%	7 19%	6 11%	55 12%	44 17% n	17 7%
Don't know		65 13%	62 14% b	3 6%	5 26%	5 8%	9 9%	15 22% deg	5 8%	15 12%	3 10%	9 23% deg	8 15%	57 13%	40 16%	25 10%
NETS																
Net: Top 3 potential opportunities		137 27%	119 26%	18 35% a	5 28%	22 31%	23 22%	23 34%	16 28%	31 26%	7 23%	12 31%	14 29%	123 27%	77 30%	60 24%
Not top 3 potential opportunities		300 60%	269 60%	31 59%	8 46%	43 61%	72 70% fj	30 44%	36 64% j	74 62% j	20 67% fj	17 45%	27 56%	273 60%	139 54%	161 66% m
Mean score		2.2	2.2 b	1.9	1.6	2.2	2.5	2.0	2.2	2.2	1.7	2.3	2.0	2.2	2.4 n	2.0
Standard deviation Standard error		.81 .07	.78 .08	.95 .13	1.04 .52	.83 .18	.77 .14	.75 .21	.55 .13	.82 .15	.92 .29	.95 .21	.93 .26	.79 .07	.79 .08	.78 .10

Columns Tested: a,b - c,d,e,f,g,h,i,j - k,l - m,n



LCCI - London Tomorrow 2019 – Wave 3 Q1Ad. However you voted in the June 2016 referendum, what, if anything, do you see as the biggest potential opportunities Brexit could bring for London?

To have a migration system that targets people with the labour and skills London needs in the future Base: All business leaders

			BUSINE	SS SIZE				INDU	STRY				MANUFACTURIN	G/SERVICES	LOCA	ATION
		Total	0-9	10+	Agriculture, forestry & fishing / production	Construction /	Motor trades / wholesale / retail / transport & storage / accommodation & food services	Information & communication	Finance & insurance / business administration and support	Professional, scientific & technical	Public administration and defence / education / health	Arts, entertainment, recreation and other services	Manufacturing	Services	Inner London	Outer London
Significance Level: 95%	F		а	b	*c	d	e	f	g	h	i	j	k	I	m	n
Unweighted Total		502	345	157	17	73	107	42	63	99	36	65	54	448	278	224
Weighted Total		502 100%	450 100%	52 100%	18 100%	70 100%	104 100%	67 100%	57 100%	119 100%	30 100%	38 100%	49 100%	453 100%	256 100%	246 100%
Biggest potential opportunity	(1)	51 10%	48 11% b	3 5%	-	13 19% egij	8 8%	6 10%	3 6%	16 14%	1 4%	2 5%	5 9%	46 10%	29 11%	22 9%
Second biggest potential opportunity	(2)	76 15%	65 14%	11 22% a	2 11%	11 15%	27 26% fgh	7 11%	7 12%	11 9%	5 16%	6 17%	8 17%	68 15%	31 12%	45 18% m
Third biggest potential opportunity	(3)	78 16%	69 15%	9 17%	2 10%	11 16%	14 14%	15 23% h	11 19%	12 10%	9 30% ehj	4 10%	9 19%	69 15%	30 12%	48 19% m
Don't know		65 13%	62 14% b	3 6%	5 26%	5 8%	9 9%	15 22% deg	5 8%	15 12%	3 10%	9 23% deg	8 15%	57 13%	40 16%	25 10%
NETS																
Net: Top 3 potential opportunities		205 41%	182 40%	23 43%	4 22%	35 50% hj	50 48% h	29 43%	22 38%	39 33%	15 50%	12 33%	22 45%	183 40%	90 35%	115 47% m
Not top 3 potential opportunities		232 46%	206 46%	26 50%	9 52%	29 42%	45 43%	23 35%	31 54% f	66 55% f	12 41%	17 44%	19 39%	213 47%	126 49%	106 43%
Mean score Standard deviation Standard error		2.1 .78 .06	2.1 .80 .07	2.3 .67 .09	2.5 .58 .26	1.9 .85 .14	2.1 .67 .10	2.3 .83 .19	2.4 .76 .15	1.9 .86 .15	2.5 .66 .16	2.2 .70 .15	2.2 .78 .16	2.1 .79 .06	2.0 .82 .08	2.2 .75 .08

Columns Tested: a,b - c,d,e,f,g,h,i,j - k,l - m,n



LCCI - London Tomorrow 2019 – Wave 3 Q1Ae. However you voted in the June 2016 referendum, what, if anything, do you see as the biggest potential opportunities Brexit could bring for London?

## For London businesses to face less red tape and regulation Base: All business leaders

			BUSINE	SS SIZE				INDU	STRY				MANUFACTURIN	G/SERVICES	LOCA	TION
		Total	0-9	10+	Agriculture, forestry & fishing / production	Construction / property	Motor trades / wholesale / retail / transport & storage / accommodation & food services	Information & communication	Finance & insurance / business administration and support	Professional, scientific & technical	Public administration and defence / education / health	Arts, entertainment, recreation and other services	Manufacturing	Services	Inner London	Outer London
Significance Level: 95%			а	b	*c	d	e	f	g	h	i	j	k	I	m	n
Unweighted Total		502	345	157	17	73	107	42	63	99	36	65	54	448	278	224
Weighted Total		502 100%	450 100%	52 100%	18 100%	70 100%	104 100%	67 100%	57 100%	119 100%	30 100%	38 100%	49 100%	453 100%	256 100%	246 100%
Biggest potential opportunity	(1)	67 13%	59 13%	8 14%	2 9%	10 14%	17 16%	15 22% h	7 13%	9 8%	3 12%	4 12%	5 10%	62 14%	34 13%	33 13%
Second biggest potential opportunity	(2)	78 16%	72 16%	6 11%	3 18%	15 21% ej	10 10%	8 13%	12 21% e	21 18%	5 16%	3 9%	11 23%	66 15%	38 15%	40 16%
Third biggest potential opportunity	(3)	74 15%	65 14%	9 18%	4 24%	15 21% f	21 20%	5 7%	6 10%	17 14%	3 10%	4 12%	8 16%	66 15%	34 13%	40 16%
Don't know		65 13%	62 14% b	3 6%	5 26%	5 8%	9 9%	15 22% deg	5 8%	15 12%	3 10%	9 23% deg	8 15%	57 13%	40 16%	25 10%
NETS																
Net: Top 3 potential opportunities		219 44%	196 44%	23 44%	9 51%	39 56% hj	47 46%	28 42%	25 44%	47 40%	11 38%	12 32%	24 50%	195 43%	106 42%	113 46%
Not top 3 potential opportunities		218 43%	192 43%	26 50%	4 22%	25 36%	47 46%	24 36%	28 48%	57 48%	16 52%	17 45%	17 35%	201 44%	110 43%	108 44%
Mean score Standard deviation Standard error Columns Tested: a b - c d e f g b i i -		2.0 .80 .05	2.0 .80 .07	2.1 .88 .11	2.3 .79 .28	2.1 .79 .13	2.1 .89 .12	1.6 .76 .20	1.9 .74 .14	2.2 .73 .12	2.0 .79 .22	2.0 .89 .19	2.1 .73 .14	2.0 .81 .06	2.0 .81 .08	2.1 .80 .08

Columns Tested: a,b - c,d,e,f,g,h,i,j - k,l - m,n



Table 11/1

LCCI - London Tomorrow 2019 – Wave 3 Q1Af. However you voted in the June 2016 referendum, what, if anything, do you see as the biggest potential opportunities Brexit could bring for London?

### For people and businesses in the UK to have lower taxes Base: All business leaders

			BUSINES	SS SIZE										IG/SERVICES	LOCA	TION
		Total	0-9	10+	Agriculture, forestry & fishing / production	Construction / property	Motor trades / wholesale / retail / transport & storage / accommodation & food services	Information & communication	Finance & insurance / business administration and support	Professional, scientific & technical	Public administration and defence / education / health	Arts, entertainment, recreation and other services	Manufacturing	Services	Inner London	Outer London
Significance Level: 95%			a	b	*C	d	e	f	g	h	i	j	k	1	m	n
Unweighted Total		502	345	157	17	73	107	42	63	99	36	65	54	448	278	224
Weighted Total		502 100%	450 100%	52 100%	18 100%	70 100%	104 100%	67 100%	57 100%	119 100%	30 100%	38 100%	49 100%	453 100%	256 100%	246 100%
Biggest potential opportunity	(1)	40 8%	34 8%	6 11%	3 17%	4 6%	9 9%	2 4%	8 14% h	6 5%	4 14%	3 7%	6 12%	34 8%	22 9%	18 7%
Second biggest potential opportunity	(2)	49 10%	43 10%	6 12%	3 16%	9 13%	6 6%	8 13%	6 11%	9 8%	2 6%	6 15% e	6 11%	43 10%	35 13% n	14 6%
Third biggest potential opportunity	(3)	53 11%	48 11%	5 9%	2 9%	11 16% hj	16 15% hj	11 16% hj	6 11% j	4 3%	2 8%	1 2%	10 21% I	43 9%	22 8%	31 13%
Don't know		65 13%	62 14% b	3 6%	5 26%	5 8%	9 9%	15 22% deg	5 8%	15 12%	3 10%	9 23% deg	8 15%	57 13%	40 16%	25 10%
NETS																
Net: Top 3 potential opportunities		142 28%	126 28%	16 31%	8 42%	24 35% h	31 30% h	22 33% h	20 36% h	19 16%	8 27%	9 25%	22 44% I	120 27%	79 31%	64 26%
Not top 3 potential opportunities		295 59%	263 58%	33 62%	6 32%	40 58%	64 61%	30 45%	32 56%	85 71% fgj	19 63%	20 52%	20 41%	275 61% k	138 54%	158 64% m
Mean score Standard deviation Standard error		2.1 .81 .07	2.1 .81 .08	2.0 .82 .12	1.8 .82 .33	2.3 .75 .15	2.2 .89 .15	2.4 .70 .19	1.9 .85 .18	1.9 .74 .17	1.8 .91 .30	1.8 .61 .15	2.2 .86 .18	2.1 .80 .07	2.0 .75 .08	2.2 .86 .11

Columns Tested: a,b - c,d,e,f,g,h,i,j - k,l - m,n



Online fieldwork: 11th - 20th March 2019

LCCI - London Tomorrow 2019 – Wave 3 Q1Ag. However you voted in the June 2016 referendum, what, if anything, do you see as the biggest potential opportunities Brexit could bring for London?

### Other

Base: All business leaders

			BUSINE	SS SIZE				INDU	STRY				MANUFACTURIN	IG/SERVICES	LOCA	ATION
		Total	0-9	10+	Agriculture, forestry & fishing / production	Construction / property	Motor trades / wholesale / retail / transport & storage / accommodation & food services	Information & communication	Finance & insurance / business administration and support	Professional, scientific & technical	Public administration and defence / education / health	Arts, entertainment, recreation and other services	Manufacturing	Services	Inner London	Outer London
Significance Level: 95%			а	b	*c	d	е	f	g	h	i	j	k	I	m	n
Unweighted Total		502	345	157	17	73	107	42	63	99	36	65	54	448	278	224
Weighted Total		502 100%	450 100%	52 100%	18 100%	70 100%	104 5 100%	67 100%	57 100%	119 100%	30 100%	38 100%	49 100%	453 100%	256 100%	246 100%
Biggest potential opportunity	(1)	37 7%	34 8%	3 6%	* 1%	-	2 2%	1 2%	6 10% de	17 15% def	2 8% d	8 21% def	*	37 8% k	17 7%	20 8%
Second biggest potential opportunity	(2)	3 1%	3 1%	-	-	-	1 1%	-	:	1 1%	-	-	-	3 1%	-	3 1%
Third biggest potential opportunity	(3)	2	1 *	* 1%	-	1 2%	-	-	:	-	-	* 1%	1 3% I	*	*	1 1%
Don't know		65 13%	62 14% b	3 6%	5 26%	5 8%	9 9%	15 22% deg	5 8%	15 12%	3 10%	9 23% deg	8 15%	57 13%	40 16%	25 10%
NETS																
Net: Top 3 potential opportunities		42 8%	38 8%	4 7%	* 1%	1 2%	3 5 3%	1 2%	6 10% d	19 16% def	2 8%	8 22% def	1 3%	40 9%	18 7%	24 10%
Not top 3 potential opportunities		395 79%	350 78%	45 87% a	13 73%	63 90% fhj	91 5 88% hj	51 76% j	47 82% j	85 72% j	24 82% j	21 55%	40 82%	355 78%	198 77%	197 80%
Mean score Standard deviation Standard error		1.2 .46 .07	1.1 .44 .08	1.2 .76 .20	1.0 - -	3.0 - -	1.4 .58 .24	1.0 - -	1.0 - -	1.1 .27 .07	1.0 - -	1.1 .46 .12	2.8 1.10 .78	1.1 .32 .05	1.0 .25 .05	1.2 .56 .11

Columns Tested: a,b - c,d,e,f,g,h,i,j - k,l - m,n

Table 13/1

# LCCI - London Tomorrow 2019 – Wave 3 Q1B\_SUM. However you voted in the June 2016 referendum, what, if anything, do you see as the biggest potential opportunities Brexit could bring for London?

SUMMARY TABLE Base: All business leaders excl. don't know

				]		NETS	
	Total	Biggest potential opportunity	Second biggest potential opportunity	Third biggest potential opportunity	Top 3 potential opportunities	Not top 3 potential opportunities	Mean
For London to benefit from the UK making new trade deals	437	97	95	73	265	172	1.9
with countries outside the EU	100%	22%	22%	17%	61%	39%	
For London to position itself as a truly global city trading	437	112	65	60	237	200	1.8
internationally	100%	26%	15%	14%	54%	46%	
For London businesses to face less red tape and regulation	437	67	78	74	219	218	2.0
	100%	15%	18%	17%	50%	50%	
To have a migration system that targets people with the	437	51	76	78	205	232	2.1
labour and skills London needs in the future	100%	12%	17%	18%	47%	53%	
For people and businesses in the UK to have lower taxes	437	40	49	53	142	295	2.1
	100%	9%	11%	12%	32%	68%	
For reform of the political system so that cities like London	437	33	43	61	137	300	2.2
get more power over how their tax revenues are spent	100%	8%	10%	14%	31%	69%	
Other	437	37	3	2	42	395	1.2
	100%	9%	1%	*	10%	90%	

Prepared by ComRes Ltd



Online fieldwork: 11th - 20th March 2019

# LCCI - London Tomorrow 2019 – Wave 3 Q1B\_1. However you voted in the June 2016 referendum, what, if anything, do you see as the biggest potential opportunities Brexit could bring for London?

### Biggest potential opportunity Base: All business leaders excl. don't know

		BUSINE	SS SIZE				INDU	STRY				MANUFACTURIN	G/SERVICES	LOCA	TION
	Total	0-9	10+	Agriculture, forestry & fishing / production	Construction /	Motor trades / wholesale / retail / transport & storage / accommodation & food services	Information & communication	Finance & insurance / business administration and support	Professional, scientific & technical	Public administration and defence / education / health	Arts, entertainment, recreation and other services	Manufacturing	Services	Inner London	Outer London
Significance Level: 95%		а	b	*c	d	e	f	g	h	i	j	k	I	m	n
Unweighted Total	444	298	146	14	68	99	35	59	87	32	50	48	396	240	204
Weighted Total	437 100%	388 100%	49 100%	13 100%	64 100%	95 100%	52 100%	53 100%	104 100%	27 100%	29 100%	41 100%	396 100%	216 100%	221 100%
For London to position itself as a truly global city trading internationally	112 26%	102 26%	11 22%	2 15%	14 21%	30 31% ij	19 37% ij	18 34% ij	24 23% j	3 9%	3 9%	9 22%	103 26%	45 21%	68 31% m
For London to benefit from the UK making new trade deals with countries outside the EU	97 22%	86 22%	11 23%	3 23%	18 29% f	25 27% f	2 4%	9 17%	24 23% f	10 36% f	6 19% f	11 26%	86 22%	53 25%	44 20%
For London businesses to face less red tape and regulation	67 15%	59 15%	8 15%	2 12%	10 15%	17 17%	15 28% h	7 14%	9 9%	3 13%	4 15%	5 12%	62 16%	34 16%	33 15%
To have a migration system that targets people with the labour and skills London needs in the future	51 12%	48 12% b	3 5%	-	13 21% egij	8 9%	6 12%	3 7%	16 16%	1 4%	2 7%	5 11%	46 12%	29 13%	22 10%
For people and businesses in the UK to have lower taxes	40 9%	34 9%	6 11%	3 24%	4 6%	9 10%	2 5%	8 16%	6 6%	4 15%	3 9%	6 14%	34 9%	22 10%	18 8%

Columns Tested: a,b - c,d,e,f,g,h,i,j - k,l - m,n



Online fieldwork: 11th - 20th March 2019

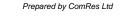
Table 15/1

# LCCI - London Tomorrow 2019 – Wave 3 Q1B\_1. However you voted in the June 2016 referendum, what, if anything, do you see as the biggest potential opportunities Brexit could bring for London?

### Biggest potential opportunity Base: All business leaders excl. don't know

		BUSINE	SS SIZE				INDU	STRY				MANUFACTURIN	G/SERVICES	LOCA	TION
	Total	0-9	10+	Agriculture, forestry & fishing / production	Construction / property	Motor trades / wholesale / retail / transport & storage / accommodation & food services	Information & communication	Finance & insurance / business administration and support	Professional, scientific & technical	Public administration and defence / education / health	Arts, entertainment, recreation and other services	Manufacturing	Services	Inner London	Outer London
Significance Level: 95%		а	b	*c	d	е	f	g	h	i	j	k	I	m	n
Unweighted Total	444	298	146	14	68	99	35	59	87	32	50	48	396	240	204
Weighted Total	437 100%	388 100%	49 100%	13 100%	64 100%	95 100%	52 100%	53 100%	104 100%	27 100%	29 100%	41 100%	396 100%	216 100%	221 100%
For reform of the political system so that cities like London get more power over how their tax revenues are spent	33 8%	25 6%	8 17% a	3 26%	5 8%	4 4%	6 11% g	1 1%	7 7%	4 14% eg	4 12% g	6 15%	27 7%	15 7%	18 8%
Other	37 9%	34 9%	3 6%	* 1%	-	2 2%	1 2%	6 11% de	17 17% def	2 9% d	8 27% defgi	*	37 9% k	17 8%	20 9%

Columns Tested: a,b - c,d,e,f,g,h,i,j - k,l - m,n





Online fieldwork: 11th - 20th March 2019

# LCCI - London Tomorrow 2019 – Wave 3 Q1B\_2. However you voted in the June 2016 referendum, what, if anything, do you see as the biggest potential opportunities Brexit could bring for London?

### Second biggest potential opportunity Base: All business leaders excl. don't know

	Γ	BUSINE	SS SIZE				INDU	STRY				MANUFACTURIN	G/SERVICES	LOCA	TION
	Total	0-9	10+	Agriculture, forestry & fishing / production	Construction /	Motor trades / wholesale / retail / transport & storage / accommodation & food services	Information & communication	Finance & insurance / business administration and support	Professional, scientific & technical	Public administration and defence / education / health	Arts, entertainment, recreation and other services	Manufacturing	Services	Inner London	Outer London
Significance Level: 95%		а	b	*c	d	e	f	g	h	i	j	k	I	m	n
Unweighted Total	444	298	146	14	68	99	35	59	87	32	50	48	396	240	204
Weighted Total	437 100%	388 100%	49 100%	13 100%	64 100%	95 100%	52 100%	53 100%	104 100%	27 100%	29 100%	41 100%	396 100%	216 100%	221 100%
For London to benefit from the UK making new trade deals with countries outside the EU	95 22%	84 22%	11 22%	1 7%	12 19%	28 29% i	16 31% i	9 17%	23 22%	3 9%	4 15%	4 9%	91 23% k	41 19%	54 24%
For London businesses to face less red tape and regulation	78 18%	72 19%	6 12%	3 25%	15 23% е	10 11%	8 16%	12 22% e	21 20%	5 18%	3 11%	11 28%	66 17%	38 18%	40 18%
To have a migration system that targets people with the labour and skills London needs in the future	76 17%	65 17%	11 23%	2 15%	11 16%	27 29% gh	7 14%	7 13%	11 10%	5 18%	6 22%	8 20%	68 17%	31 14%	45 20%
For London to position itself as a truly global city trading internationally	65 15%	57 15%	8 17%	4 30%	11 17% f	17 18% f	1 1%	6 11%	11 10%	11 42% defghj	5 17% f	9 23%	56 14%	36 17%	29 13%
For people and businesses in the UK to have lower taxes	49 11%	43 11%	6 12%	3 21%	9 14%	6 6%	8 16%	6 11%	9 9%	2 6%	6 20% e	6 13%	43 11%	35 16% n	14 7%

Columns Tested: a,b - c,d,e,f,g,h,i,j - k,l - m,n



Online fieldwork: 11th - 20th March 2019

# LCCI - London Tomorrow 2019 – Wave 3 Q1B\_2. However you voted in the June 2016 referendum, what, if anything, do you see as the biggest potential opportunities Brexit could bring for London?

### Second biggest potential opportunity Base: All business leaders excl. don't know

	ſ	BUSINES	SS SIZE				INDUS	TRY				MANUFACTURIN	G/SERVICES	LOCA	ATION
	Total	0-9	10+	Agriculture, forestry & fishing / production	Construction / property	Motor trades / wholesale / retail / transport & storage / accommodation & food services	Information & communication	Finance & insurance / business administration and support	Professional, scientific & technical	Public administration and defence / education / health	Arts, entertainment, recreation and other services	Manufacturing	Services	Inner London	Outer London
Significance Level: 95%		а	b	*c	d	е	f	g	h	i	j	k	I	m	n
Unweighted Total	444	298	146	14	68	99	35	59	87	32	50	48	396	240	204
Weighted Total	437	388	49	13	64	95	52	53	104	27	29	41	396	216	221
	100%	100%	100%	100%	100%	100%	100%	100%	100%	100%	100%	100%	100%	100%	100%
For reform of the political system so that	43	41	3	-	7	4	11	11	9	1	1	3	41	19	24
cities like London get more power over how	10%	10%	5%	-	10%	4%	20%	20%	9%	5%	3%	6%	10%	9%	11%
their tax revenues are spent							ej	ej							
Other	3	3	-	-	-	1	-	-	1	-	-	-	3	-	3
	1%	1%	-	-	-	1%	-	-	1%	-	-	-	1%	-	1%
None of the above	28	24	4	*	-	2	1	2	19	*	3	*	28	17	11
	6%	6%	9%	1%	-	2%	2%	5%	18%	1%		*	7%	8%	5%
									defgi		de				

Columns Tested: a,b - c,d,e,f,g,h,i,j - k,l - m,n



Online fieldwork: 11th - 20th March 2019

# LCCI - London Tomorrow 2019 – Wave 3 Q1B\_3. However you voted in the June 2016 referendum, what, if anything, do you see as the biggest potential opportunities Brexit could bring for London?

### Third biggest potential opportunity Base: All business leaders excl. don't know

		BUSINE	SS SIZE				INDU	STRY				MANUFACTURIN	G/SERVICES	LOCA	TION
	Total	0-9	10+	Agriculture, forestry & fishing / production	Construction / property	Motor trades / wholesale / retail / transport & storage / accommodation & food services	Information & communication	Finance & insurance / business administration and support	Professional, scientific & technical	Public administration and defence / education / health	Arts, entertainment, recreation and other services	Manufacturing	Services	Inner London	Outer London
Significance Level: 95%		а	b	*c	d	e	f	g	h	i	j	k	I	m	n
Unweighted Total	444	298	146	14	68	99	35	59	87	32	50	48	396	240	204
Weighted Total	437 100%	388 100%	49 100%	13 100%	64 100%	95 100%	52 100%	53 100%	104 100%	27 100%	29 100%	41 100%	396 100%	216 100%	221 100%
To have a migration system that targets people with the labour and skills London needs in the future	78 18%	69 18%	9 18%	2 14%	11 17%	14 15%	15 29% h	11 21%	12 12%	9 33% ehj	4 13%	9 22%	69 17%	30 14%	48 22% m
For London businesses to face less red tape and regulation	74 17%	65 17%	9 19%	4 33%	15 23%	21 22%	5 9%	6 11%	17 16%	3 11%	4 15%	8 19%	66 17%	34 16%	40 18%
For London to benefit from the UK making new trade deals with countries outside the EU	73 17%	67 17%	6 13%	2 15%	9 14%	11 12%	9 17%	12 23%	20 19%	4 17%	5 18%	5 12%	68 17%	37 17%	36 16%
For reform of the political system so that cities like London get more power over how their tax revenues are spent	61 14%	53 14%	7 15%	2 12%	10 15%	15 16%	6 12%	5 9%	14 13%	2 7%	7 25% gi	6 13%	55 14%	44 20% n	17 8%
For London to position itself as a truly global city trading internationally	60 14%	52 13%	8 15%	2 13%	7 11%	14 15%	5 10%	9 17%	14 13%	6 24% j	2 8%	2 5%	57 15%	29 14%	30 14%

Columns Tested: a,b - c,d,e,f,g,h,i,j - k,l - m,n



Online fieldwork: 11th - 20th March 2019

Table 17/1

# LCCI - London Tomorrow 2019 – Wave 3 Q1B\_3. However you voted in the June 2016 referendum, what, if anything, do you see as the biggest potential opportunities Brexit could bring for London?

### Third biggest potential opportunity Base: All business leaders excl. don't know

	[	BUSINE	SS SIZE				INDUS	STRY				MANUFACTURIN	G/SERVICES	LOCA	TION
	Total	0-9	10+	Agriculture, forestry & fishing / production	Construction / property	Motor trades / wholesale / retail / transport & storage / accommodation & food services	Information & communication	Finance & insurance / business administration and support	Professional, scientific & technical	Public administration and defence / education / health	Arts, entertainment, recreation and other services	Manufacturing	Services	Inner London	Outer London
Significance Level: 95%		а	b	*c	d	e	f	g	h	i	j	k	I	m	n
Unweighted Total	444	298	146	14	68	99	35	59	87	32	50	48	396	240	204
Weighted Total	437 100%	388 100%	49 100%	13 100%	64 100%	95 100%	52 100%	53 100%	104 100%	27 100%	29 100%	41 100%	396 100%	216 100%	221 100%
For people and businesses in the UK to	53	48	5	2	11	16	11	6	4	2	1	10	43	22	31
have lower taxes	12%	12%	10%	12%	18% hj	17% hj	21% hj	12%	4%	8%	3%	25% I	11%	10%	14%
Other	2	1	*	-	1	-		-	-		*	1	*	*	1
	*	*	1%	-	2%	-	-	-	-	-	1%	3% I	*	*	1%
None of the above	36	32	4	*	-	3	1	4	23	*	5	*	36	20	17
	8%	8%	9%	1%	-	4%	2%	7% d	22% defgi	1%	16% defi	*	9% k	9%	8%

Columns Tested: a,b - c,d,e,f,g,h,i,j - k,l - m,n



Online fieldwork: 11th - 20th March 2019

Table 17/2

LCCI - London Tomorrow 2019 – Wave 3 Q1B\_TOP 3. However you voted in the June 2016 referendum, what, if anything, do you see as the biggest potential opportunities Brexit could bring for London?

## NET: TOP 3 POTENTIAL OPPORTUNITIES SUMMARY Base: All business leaders excl. don't know

		BUSINE	SS SIZE				INDU	STRY				MANUFACTURIN	G/SERVICES	LOCA	TION
	Total	0-9	10+	Agriculture, forestry & fishing / production	Construction /	Motor trades / wholesale / retail / transport & storage / accommodation & food services	Information & communication	Finance & insurance / business administration and support	Professional, scientific & technical	Public administration and defence / education / health	Arts, entertainment, recreation and other services	Manufacturing	Services	Inner London	Outer London
Significance Level: 95%		а	b	*c	d	e	f	g	h	i	j	k	I	m	n
Unweighted Total	444	298	146	14	68	99	35	59	87	32	50	48	396	240	204
Weighted Total	437 100%	388 100%	49 100%	13 100%	64 100%	95 100%	52 100%	53 100%	104 100%	27 100%	29 100%	41 100%	396 100%	216 100%	221 100%
For London to benefit from the UK making new trade deals with countries outside the EU	265 61%	237 61%	28 57%	6 45%	40 62%	64 68%	27 52%	30 57%	66 64%	17 62%	15 53%	19 47%	245 62% k	132 61%	133 60%
For London to position itself as a truly global city trading internationally	237 54%	211 54%	26 54%	8 59%	32 49%	61 64% hj	25 49%	33 62% j	49 47%	20 75% dfhj	10 34%	21 50%	216 55%	110 51%	127 57%
For London businesses to face less red tape and regulation	219 50%	196 51%	23 47%	9 70%	39 61% j	47 50%	28 53%	25 48%	47 45%	11 42%	12 42%	24 59%	195 49%	106 49%	113 51%
To have a migration system that targets people with the labour and skills London needs in the future	205 47%	182 47%	23 46%	4 29%	35 55% h	50 52% h	29 55%	22 41%	39 37%	15 55%	12 42%	22 53%	183 46%	90 42%	115 52% m
For people and businesses in the UK to have lower taxes	142 32%	126 32%	16 33%	8 57%	24 38% h	31 33% h	22 42% h	20 39% h	19 18%	8 30%	9 32%	22 52% I	120 30%	79 36%	64 29%

Columns Tested: a,b - c,d,e,f,g,h,i,j - k,l - m,n



Table 18/1

LCCI - London Tomorrow 2019 – Wave 3 Q1B\_TOP 3. However you voted in the June 2016 referendum, what, if anything, do you see as the biggest potential opportunities Brexit could bring for London?

## NET: TOP 3 POTENTIAL OPPORTUNITIES SUMMARY Base: All business leaders excl. don't know

		BUSINES	SS SIZE				INDU	STRY				MANUFACTURIN	G/SERVICES	LOCA	ATION
	Total	0-9	10+	Agriculture, forestry & fishing / production	Construction / property	Motor trades / wholesale / retail / transport & storage / accommodation & food services	Information & communication	Finance & insurance / business administration and support	Professional, scientific & technical	Public administration and defence / education / health	Arts, entertainment, recreation and other services	Manufacturing	Services	Inner London	Outer London
Significance Level: 95%		а	b	*c	d	е	f	g	h	i	j	k	I	m	n
Unweighted Total	444	298	146	14	68	99	35	59	87	32	50	48	396	240	204
Weighted Total	437 100%	388 100%	49 100%	13 100%	64 100%	95 100%	52 100%	53 100%	104 100%	27 100%	29 100%	41 100%	396 100%	216 100%	221 100%
For reform of the political system so that cities like London get more power over how their tax revenues are spent	137 31%	119 31%	18 37%	5 37%	22 34%	23 24%	23 43% e	16 31%	31 29%	7 26%	12 41% e	14 34%	123 31%	77 36% n	60 27%
Other	42 10%	38 10%	4 7%	* 1%	1 2%	3 4%	1 2%	6 11% d	19 18% def	2 9%	8 29% defgi	1 4%	40 10%	18 8%	24 11%

Columns Tested: a,b - c,d,e,f,g,h,i,j - k,l - m,n





LCCI - London Tomorrow 2019 – Wave 3 Q1B\_NOT TOP 3. However you voted in the June 2016 referendum, what, if anything, do you see as the biggest potential opportunities Brexit could bring for London?

## NET: NOT TOP 3 POTENTIAL OPPORTUNITIES SUMMARY Base: All business leaders excl. don't know

		BUSINE	SS SIZE				INDU	STRY				MANUFACTURIN	G/SERVICES	LOCA	TION
	Total	0-9	10+	Agriculture, forestry & fishing / production	Construction /	Motor trades / wholesale / retail / transport & storage / accommodation & food services	Information & communication	Finance & insurance / business administration and support	Professional, scientific & technical	Public administration and defence / education / health	Arts, entertainment, recreation and other services	Manufacturing	Services	Inner London	Outer London
Significance Level: 95%		а	b	*c	d	e	f	g	h	i	j	k	I	m	n
Unweighted Total	444	298	146	14	68	99	35	59	87	32	50	48	396	240	204
Weighted Total	437 100%	388 100%	49 100%	13 100%	64 100%	95 100%	52 100%	53 100%	104 100%	27 100%	29 100%	41 100%	396 100%	216 100%	221 100%
For reform of the political system so that cities like London get more power over how their tax revenues are spent	300 69%	269 69%	31 63%	8 63%	43 66%	72 76% fj	30 57%	36 69%	74 71%	20 74%	17 59%	27 66%	273 69%	139 64%	161 73% m
For people and businesses in the UK to have lower taxes	295 68%	263 68%	33 67%	6 43%	40 62%	64 67%	30 58%	32 61%	85 82% defg	19 70%	20 68%	20 48%	275 70% k	138 64%	158 71%
To have a migration system that targets people with the labour and skills London needs in the future	232 53%	206 53%	26 54%	9 71%	29 45%	45 48%	23 45%	31 59%	66 63% de	12 45%	17 58%	19 47%	213 54%	126 58% n	106 48%
For London businesses to face less red tape and regulation	218 50%	192 49%	26 53%	4 30%	25 39%	47 50%	24 47%	28 52%	57 55%	16 58%	17 58% d	17 41%	201 51%	110 51%	108 49%
For London to position itself as a truly global city trading internationally	200 46%	177 46%	23 46%	6 41%	33 51% i	34 36%	27 51% i	20 38%	55 53% ei	7 25%	19 66% egi	21 50%	179 45%	106 49%	94 43%

Columns Tested: a,b - c,d,e,f,g,h,i,j - k,l - m,n



Table 19/1

LCCI - London Tomorrow 2019 – Wave 3 Q1B\_NOT TOP 3. However you voted in the June 2016 referendum, what, if anything, do you see as the biggest potential opportunities Brexit could bring for London?

## NET: NOT TOP 3 POTENTIAL OPPORTUNITIES SUMMARY Base: All business leaders excl. don't know

		BUSINE	SS SIZE				INDU	STRY				MANUFACTURIN	G/SERVICES	LOCA	TION
	Total	0-9	10+	Agriculture, forestry & fishing / production	Construction / property	Motor trades / wholesale / retail / transport & storage / accommodation & food services	Information & communication	Finance & insurance / business administration and support	Professional, scientific & technical	Public administration and defence / education / health	Arts, entertainment, recreation and other services	Manufacturing	Services	Inner London	Outer London
Significance Level: 95%		а	b	*c	d	e	f	g	h	i	j	k	I	m	n
Unweighted Total	444	298	146	14	68	99	35	59	87	32	50	48	396	240	204
Weighted Total	437 100%	388 100%	49 100%	13 100%	64 100%	95 100%	52 100%	53 100%	104 100%	27 100%	29 100%	41 100%	396 100%	216 100%	221 100%
For London to benefit from the UK making new trade deals with countries outside the EU	172 39%	151 39%	21 43%	7 55%	25 38%	31 32%	25 48%	22 43%	38 36%	10 38%	14 47%	22 53% I	150 38%	85 39%	88 40%
Other	395 90%	350 90%	45 93%	13 99%	63 98% ghj	91 96% hj	51 98% hj	47 89% j	85 82%	24 91% j	21 71%	40 96%	355 90%	198 92%	197 89%

Columns Tested: a,b - c,d,e,f,g,h,i,j - k,l - m,n





Online fieldwork: 11th - 20th March 2019

LCCI - London Tomorrow 2019 – Wave 3 Q1Ba. However you voted in the June 2016 referendum, what, if anything, do you see as the biggest potential opportunities Brexit could bring for London?

## For London to position itself as a truly global city trading internationally Base: All business leaders excl. don't know

			BUSINE	SS SIZE	INDUSTRY MANUFACTURIN											TION
		Total	0-9	10+	Agriculture, forestry & fishing / production	Construction /	Motor trades / wholesale / retail / transport & storage / accommodation & food services	Information & communication	Finance & insurance / business administration and support	Professional, scientific & technical	Public administration and defence / education / health	Arts, entertainment, recreation and other services	Manufacturing	Services	Inner London	Outer London
Significance Level: 95%		Total	a	b	*C	d	e	f	g	h	i	j	k	I	m	n
Unweighted Total		444	298	146	14	68	99	35	59	87	32	50	48	396	240	204
Weighted Total		437 100%	388 100%	49 100%	13 100%	64 100%	95 100%	52 100%	53 100%	104 100%	27 100%	29 100%	41 100%	396 100%	216 100%	221 100%
Biggest potential opportunity	(1)	112 26%	102 26%	11 22%	2 15%	14 21%	30 31% ij	19 37% ij	18 34% ij	24 23% j	3 9%	3 9%	9 22%	103 26%	45 21%	68 31% m
Second biggest potential opportunity	(2)	65 15%	57 15%	8 17%	4 30%	11 17% f	17 18% f	1 1%	6 11%	11 10%	11 42% defghj	5 17% f	9 23%	56 14%	36 17%	29 13%
Third biggest potential opportunity	(3)	60 14%	52 13%	8 15%	2 13%	7 11%	14 15%	5 10%	9 17%	14 13%	6 24% j	2 8%	2 5%	57 15%	29 14%	30 14%
NETS																
Net: Top 3 potential opportunities		237 54%	211 54%	26 54%	8 59%	32 49%	61 64% hj	25 49%	33 62% j	49 47%	20 75% dfhj	10 34%	21 50%	216 55%	110 51%	127 57%
Not top 3 potential opportunities		200 46%	177 46%	23 46%	6 41%	33 51% i	34 36%	27 51% i	20 38%	55 53% ei	7 25%	19 66% egi	21 50%	179 45%	106 49%	94 43%
Mean score Standard deviation Standard error		1.8 .82 .05	1.8 .82 .07	1.9 .84 .09	2.0 .74 .26	1.8 .79 .13	1.8 .82 .11	1.4 .84 .20	1.7 .87 .15	1.8 .87 .13	2.2 .65 .13	1.9 .75 .18	1.7 .67 .13	1.8 .84 .06	1.9 .81 .07	1.7 .83 .08

Prepared by ComRes Ltd

Columns Tested: a,b - c,d,e,f,g,h,i,j - k,l - m,n



LCCI - London Tomorrow 2019 – Wave 3 Q1Bb. However you voted in the June 2016 referendum, what, if anything, do you see as the biggest potential opportunities Brexit could bring for London?

For London to benefit from the UK making new trade deals with countries outside the EU Base: All business leaders excl. don't know

		ſ	BUSINE	SS SIZE	INDUSTRY MANUFACTURING/S										LOCA	TION
		Total	0-9	10+	Agriculture, forestry & fishing / production	Construction /	Motor trades / wholesale / retail / transport & storage / accommodation & food services	Information & communication	Finance & insurance / business administration and support	Professional, scientific & technical	Public administration and defence / education / health	Arts, entertainment, recreation and other services	Manufacturing	Services	Inner London	Outer London
Significance Level: 95%		TOTAL	a	b	*c	d	e e	f	g	h	i	j	k		m	n
Unweighted Total		444	298	146	14	68	99	35	59	87	32	50	48	396	240	204
Weighted Total		437 100%	388 100%	49 100%	13 100%	64 100%	95 100%	52 100%	53 100%	104 100%	27 100%	29 100%	41 100%	396 100%	216 100%	221 100%
Biggest potential opportunity (1	1)	97 22%	86 22%	11 23%	3 23%	18 29% f	25 27% f	2 4%	9 17%	24 23% f	10 36% f	6 19% f	11 26%	86 22%	53 25%	44 20%
Second biggest potential opportunity (2	2)	95 22%	84 22%	11 22%	1 7%	12 19%	28 29% i	16 31% i	9 17%	23 22%	3 9%	4 15%	4 9%	91 23% k	41 19%	54 24%
Third biggest potential opportunity (3	3)	73 17%	67 17%	6 13%	2 15%	9 14%	11 12%	9 17%	12 23%	20 19%	4 17%	5 18%	5 12%	68 17%	37 17%	36 16%
NETS																
Net: Top 3 potential opportunities		265 61%	237 61%	28 57%	6 45%	40 62%	64 68%	27 52%	30 57%	66 64%	17 62%	15 53%	19 47%	245 62% k	132 61%	133 60%
Not top 3 potential opportunities		172 39%	151 39%	21 43%	7 55%	25 38%	31 32%	25 48%	22 43%	38 36%	10 38%	14 47%	22 53% I	150 38%	85 39%	88 40%
Mean score		1.9	1.9	1.8	1.8	1.8	1.8	2.2	2.1	1.9	1.7	2.0	1.7	1.9	1.9	1.9
Standard deviation Standard error		.80 .05	.80 .06	.79 .09	.99 .35	.81 .12	.73 .09	.60 .14	e .85 .14	.82 .11	.90 .21	.87 .17	.87 .17	.79 .05	.82 .07	.77 .07

Columns Tested: a,b - c,d,e,f,g,h,i,j - k,l - m,n



Table 21/1

LCCI - London Tomorrow 2019 – Wave 3 Q1Bc. However you voted in the June 2016 referendum, what, if anything, do you see as the biggest potential opportunities Brexit could bring for London?

For reform of the political system so that cities like London get more power over how their tax revenues are spent Base: All business leaders excl. don't know

		1	BUSINE	SS SIZE				INDU	STRY				MANUFACTURIN	G/SERVICES	LOCA	TION
		Total	0-9	10+	Agriculture, forestry & fishing / production	Construction /	Motor trades / wholesale / retail / transport & storage / accommodation & food services	Information & communication	Finance & insurance / business administration and support	Professional, scientific & technical	Public administration and defence / education / health	Arts, entertainment, recreation and other services	Manufacturing	Services	Inner London	Outer London
Significance Level: 95%		Total	a	b	*c	d	e e	f	g	h	i	j	k	I	m	n
Unweighted Total		444	298	146	14	68	99	35	59	87	32	50	48	396	240	204
Weighted Total		437 100%	388 100%	49 100%	13 100%	64 100%	95 100%	52 100%	53 100%	104 100%	27 100%	29 100%	41 100%	396 100%	216 100%	221 100%
Biggest potential opportunity	(1)	33 8%	25 6%	8 17% a	3 26%	5 8%	4 4%	6 11% g	1 1%	7 7%	4 14% eg	4 12% g	6 15%	27 7%	15 7%	18 8%
Second biggest potential opportunity	(2)	43 10%	41 10%	3 5%	-	7 10%	4 4%	11 20% ej	11 20% ej	9 9%	1 5%	1 3%	3 6%	41 10%	19 9%	24 11%
Third biggest potential opportunity	(3)	61 14%	53 14%	7 15%	2 12%	10 15%	15 16%	6 12%	5 9%	14 13%	2 7%	7 25% gi	6 13%	55 14%	44 20% n	17 8%
NETS																
Net: Top 3 potential opportunities		137 31%	119 31%	18 37%	5 37%	22 34%	23 24%	23 43% e	16 31%	31 29%	7 26%	12 41% e	14 34%	123 31%	77 36% n	60 27%
Not top 3 potential opportunities		300 69%	269 69%	31 63%	8 63%	43 66%	72 76% fj	30 57%	36 69%	74 71%	20 74%	17 59%	27 66%	273 69%	139 64%	161 73% m
Mean score		2.2	2.2 b	1.9	1.6	2.2	2.5	2.0	2.2	2.2	1.7	2.3	2.0	2.2	2.4 n	2.0
Standard deviation Standard error		.81 .07	.78 .08	.95 .13	1.04 .52	.83 .18	.77 .14	.75 .21	.55 .13	.82 .15	.92 .29	.95 .21	.93 .26	.79 .07	.79 .08	.78 .10

Columns Tested: a,b - c,d,e,f,g,h,i,j - k,l - m,n



Online fieldwork: 11th - 20th March 2019

LCCI - London Tomorrow 2019 – Wave 3 Q1Bd. However you voted in the June 2016 referendum, what, if anything, do you see as the biggest potential opportunities Brexit could bring for London?

To have a migration system that targets people with the labour and skills London needs in the future Base: All business leaders excl. don't know

		Г	BUSINE	SS SIZE				INDU	STRY				MANUFACTURIN	G/SERVICES	LOCA	TION
		Total	0-9	10+	Agriculture, forestry & fishing / production	Construction /	Motor trades / wholesale / retail / transport & storage / accommodation & food services	Information & communication	Finance & insurance / business administration and support	Professional, scientific & technical	Public administration and defence / education / health	Arts, entertainment, recreation and other services	Manufacturing	Services	Inner London	Outer London
Significance Level: 95%	-	TOLAI	0-9 a	10+ b	production *c	d	& lood services e	f	and support	h	i	j j	k	Services	London m	n
Unweighted Total		444	298	146	14	68	99	35	59	87	32	50	48	396	240	204
Weighted Total		437 100%	388 100%	49 100%	13 100%	64 100%	95 100%	52 100%	53 100%	104 100%	27 100%	29 100%	41 100%	396 100%	216 100%	221 100%
Biggest potential opportunity (1	1)	51 12%	48 12% b	3 5%	-	13 21% egij	8 9%	6 12%	3 7%	16 16%	1 4%	2 7%	5 11%	46 12%	29 13%	22 10%
Second biggest potential opportunity (2	2)	76 17%	65 17%	11 23%	2 15%	11 16%	27 29% gh	7 14%	7 13%	11 10%	5 18%	6 22%	8 20%	68 17%	31 14%	45 20%
Third biggest potential opportunity (3	3)	78 18%	69 18%	9 18%	2 14%	11 17%	14 15%	15 29% h	11 21%	12 12%	9 33% ehj	4 13%	9 22%	69 17%	30 14%	48 22% m
NETS																
Net: Top 3 potential opportunities		205 47%	182 47%	23 46%	4 29%	35 55% h	50 52% h	29 55%	22 41%	39 37%	15 55%	12 42%	22 53%	183 46%	90 42%	115 52% m
Not top 3 potential opportunities		232 53%	206 53%	26 54%	9 71%	29 45%	45 48%	23 45%	31 59%	66 63% de	12 45%	17 58%	19 47%	213 54%	126 58% n	106 48%
Mean score Standard deviation Standard error		2.1 .78 .06	2.1 .80 .07	2.3 .67 .09	2.5 .58 .26	1.9 .85 .14	2.1 .67 .10	2.3 .83 .19	2.4 .76 .15	1.9 .86 .15	2.5 .66 .16	2.2 .70 .15	2.2 .78 .16	2.1 .79 .06	2.0 .82 .08	2.2 .75 .08

Columns Tested: a,b - c,d,e,f,g,h,i,j - k,l - m,n



-Page 33

LCCI - London Tomorrow 2019 – Wave 3 Q1Be. However you voted in the June 2016 referendum, what, if anything, do you see as the biggest potential opportunities Brexit could bring for London?

## For London businesses to face less red tape and regulation Base: All business leaders excl. don't know

			BUSINE	SS SIZE		INDUSTRY MANUFACTURING/SERVICES											
		Total	0-9	10+	Agriculture, forestry & fishing / production	Construction /	Motor trades / wholesale / retail / transport & storage / accommodation & food services	Information & communication	Finance & insurance / business administration and support	Professional, scientific & technical	Public administration and defence / education / health	Arts, entertainment, recreation and other services	Manufacturing	Services	Inner London	Outer London	
Significance Level: 95%		TOLAI	0-9 a	10+ b	production *c	d	& lood services e	f	and support	h	i nealth	i other services	k	Services	London	n	
Unweighted Total		444	298	146	14	68	99	35	59	87	32	50	48	396	240	204	
Weighted Total		437 100%	388 100%	49 100%	13 100%	64 100%	95 100%	52 100%	53 100%	104 100%	27 100%	29 100%	41 100%	396 100%	216 100%	221 100%	
Biggest potential opportunity	(1)	67 15%	59 15%	8 15%	2 12%	10 15%	17 17%	15 28% h	7 14%	9 9%	3 13%	4 15%	5 12%	62 16%	34 16%	33 15%	
Second biggest potential opportunity	(2)	78 18%	72 19%	6 12%	3 25%	15 23% e	10 11%	8 16%	12 22% e	21 20%	5 18%	3 11%	11 28%	66 17%	38 18%	40 18%	
Third biggest potential opportunity	(3)	74 17%	65 17%	9 19%	4 33%	15 23%	21 22%	5 9%	6 11%	17 16%	3 11%	4 15%	8 19%	66 17%	34 16%	40 18%	
NETS																	
Net: Top 3 potential opportunities		219 50%	196 51%	23 47%	9 70%	39 61% j	47 50%	28 53%	25 48%	47 45%	11 42%	12 42%	24 59%	195 49%	106 49%	113 51%	
Not top 3 potential opportunities		218 50%	192 49%	26 53%	4 30%	25 39%	47 50%	24 47%	28 52%	57 55%	16 58%	17 58% d	17 41%	201 51%	110 51%	108 49%	
Mean score Standard deviation Standard error		2.0 .80 .05	2.0 .80 .07	2.1 .88 .11	2.3 .79 .28	2.1 .79 .13	2.1 .89 .12	1.6 .76 .20	1.9 .74 .14	2.2 .73 .12	2.0 .79 .22	2.0 .89 .19	2.1 .73 .14	2.0 .81 .06	2.0 .81 .08	2.1 .80 .08	

Prepared by ComRes Ltd

Columns Tested: a,b - c,d,e,f,g,h,i,j - k,l - m,n



Online fieldwork: 11th - 20th March 2019

Table 24/1

LCCI - London Tomorrow 2019 – Wave 3 Q1Bf. However you voted in the June 2016 referendum, what, if anything, do you see as the biggest potential opportunities Brexit could bring for London?

## For people and businesses in the UK to have lower taxes Base: All business leaders excl. don't know

			BUSINE	SS SIZE				INDU	STRY				MANUFACTURIN	G/SERVICES	LOCA	TION
		Total	0-9	10+	Agriculture, forestry & fishing / production	Construction /	Motor trades / wholesale / retail / transport & storage / accommodation & food services	Information & communication	Finance & insurance / business administration and support	Professional, scientific & technical	Public administration and defence / education / health	Arts, entertainment, recreation and other services	Manufacturing	Services	Inner London	Outer London
Significance Level: 95%		Totai	0-5 a	b	*C	d	e e	f	and support	h	i	i i	k	I	m	n
Unweighted Total		444	298	146	14	68	99	35	59	87	32	50	48	396	240	204
Weighted Total		437 100%	388 100%	49 100%	13 100%	64 100%	95 100%	52 100%	53 100%	104 100%	27 100%	29 100%	41 100%	396 100%	216 100%	221 100%
Biggest potential opportunity	(1)	40 9%	34 9%	6 11%	3 24%	4 6%	9 10%	2 5%	8 16%	6 6%	4 15%	3 9%	6 14%	34 9%	22 10%	18 8%
Second biggest potential opportunity	(2)	49 11%	43 11%	6 12%	3 21%	9 14%	6 6%	8 16%	6 11%	9 9%	2 6%	6 20% e	6 13%	43 11%	35 16% n	14 7%
Third biggest potential opportunity	(3)	53 12%	48 12%	5 10%	2 12%	11 18% hj	16 17% hj	11 21% hj	6 12%	4 4%	2 8%	1 3%	10 25% I	43 11%	22 10%	31 14%
NETS																
Net: Top 3 potential opportunities		142 32%	126 32%	16 33%	8 57%	24 38% h	31 33% h	22 42% h	20 39% h	19 18%	8 30%	9 32%	22 52% I	120 30%	79 36%	64 29%
Not top 3 potential opportunities		295 68%	263 68%	33 67%	6 43%	40 62%	64 67%	30 58%	32 61%	85 82% defg	19 70%	20 68%	20 48%	275 70% k	138 64%	158 71%
Mean score Standard deviation Standard error		2.1 .81 .07	2.1 .81 .08	2.0 .82 .12	1.8 .82 .33	2.3 .75 .15	2.2 .89 .15	2.4 .70 .19	1.9 .85 .18	1.9 .74 .17	1.8 .91 .30	1.8 .61 .15	2.2 .86 .18	2.1 .80 .07	2.0 .75 .08	2.2 .86 .11

Columns Tested: a,b - c,d,e,f,g,h,i,j - k,l - m,n



LCCI - London Tomorrow 2019 – Wave 3 Q1Bg. However you voted in the June 2016 referendum, what, if anything, do you see as the biggest potential opportunities Brexit could bring for London?

### Other

Base: All business leaders excl. don't know

			BUSINE	SS SIZE		INDUSTRY MANUFACTURING/SERVICE											
		Total	0-9	10+	Agriculture, forestry & fishing / production	wholesale / wholesale / Finance & Public administration surance / administration Arts, sirty & & Construction / accommodation Information & administration scientific & education / recreation and Information & Information & Information & Information Information & Infor											
Significance Level: 95%		TOLAI	0-9 a	b	production *c	d	e lood services	f	g and support	h	i neaith	i j	k	Services	London	London n	
Unweighted Total		444	298	146	14	68	99	35	59	87	32	50	48	396	240	204	
Weighted Total		437 100%	388 100%	49 100%	13 100%	64 100%	95 5 100%	52 100%	53 100%	104 100%	27 100%	29 100%	41 100%	396 100%	216 100%	221 100%	
Biggest potential opportunity	(1)	37 9%	34 9%	3 6%	* 1%	-	2 2%	1 2%	6 11% de	17 17% def	2 9% d	8 27% defgi	*	37 9% k	17 8%	20 9%	
Second biggest potential opportunity	(2)	3 1%	3 1%	-	-	-	1 1%	-	-	1 1%	-	-	-	3 1%	-	3 1%	
Third biggest potential opportunity	(3)	2	1 *	* 1%	-	1 2%		-	-	-	-	* 1%	1 3% I	*	*	1 1%	
NETS																	
Net: Top 3 potential opportunities		42 10%	38 10%	4 7%	* 1%	1 2%	3 5 4%	1 2%	6 11% d	19 18% def	2 9%	8 29% defgi	1 4%	40 10%	18 8%	24 11%	
Not top 3 potential opportunities		395 90%	350 90%	45 93%	13 99%	63 98% ghj	91 96% hj	51 98% hj	47 89% j	85 82%	24 91% j	21 71%	40 96%	355 90%	198 92%	197 89%	
Mean score Standard deviation Standard error		1.2 .46 .07	1.1 .44 .08	1.2 .76 .20	1.0 - -	3.0 - -	1.4 .58 .24	1.0 - -	1.0 - -	1.1 .27 .07	1.0 - -	1.1 .46 .12	2.8 1.10 .78	1.1 .32 .05	1.0 .25 .05	1.2 .56 .11	

Columns Tested: a,b - c,d,e,f,g,h,i,j - k,l - m,n



Table 26/1

LCCI - London Tomorrow 2019 – Wave 3 Q2A\_SUM. However you voted in the June 2016 referendum, what, if anything, do you see as the biggest potential <u>risks</u> Brexit could <u>have</u> for <u>London</u>?

## SUMMARY TABLE Base: All business leaders

							NETS	
	Total	Biggest potential risk	Second biggest potential risk	Third biggest potential risk	Don't know	Top 3 potential risk	Not top 3 potential risk	Mean
Increased costs of trading with European countries	502	60	134	97	22	291	189	2.1
	100%	12%	27%	19%	4%	58%	38%	
Reduced access to European markets	502	99	69	109	22	277	203	2.0
	100%	20%	14%	22%	4%	55%	40%	
The loss of international investment in the UK	502	116	85	69	22	269	211	1.8
	100%	23%	17%	14%	4%	54%	42%	
Short-term uncertainty about the UK's relationships with	502	118	68	46	22	232	249	1.7
other countries	100%	23%	13%	9%	4%	46%	50%	
Difficulties recruiting the labour and skills the UK requires	502	49	53	102	22	204	276	2.3
	100%	10%	11%	20%	4%	41%	55%	
Reduced ability to travel to European countries	502	31	60	36	22	127	353	2.0
	100%	6%	12%	7%	4%	25%	70%	
Other	502	7	-	5	22	12	468	1.9
	100%	1%	-	1%	4%	2%	93%	

Table 27/1

Prepared by ComRes Ltd

LCCI - London Tomorrow 2019 – Wave 3 Q2A\_1. However you voted in the June 2016 referendum, what, if anything, do you see as the biggest potential <u>risks</u> Brexit could <u>have</u> for <u>London</u>?

## Biggest potential risk Base: All business leaders

		BUSINE	SS SIZE				INDU	STRY				MANUFACTURIN	G/SERVICES	LOCA	TION
	Total	0-9	10+	Agriculture, forestry & fishing / production	Construction /	Motor trades / wholesale / retail / transport & storage / accommodation & food services	Information & communication	Finance & insurance / business administration and support	Professional, scientific & technical	Public administration and defence / education / health	Arts, entertainment, recreation and other services	Manufacturing	Services	Inner London	Outer London
Significance Level: 95%	Total	0-5 a	b	*C	d	e e	f	g	h	i	i i	k		m	n
Unweighted Total	502	345	157	17	73	107	42	9 63	99	36	, 65	54	448	278	224
Weighted Total	502 100%	450 100%	52 100%	18 100%	70 100%	104 100%	67 100%	57 100%	119 100%	30 100%	38 100%	49 100%	453 100%	256 100%	246 100%
	100 /6	100 /8	100 %	10078	100 /8	10078	100%	10078	10076	100 /8	100 /8	100 /8	100 /8	100 %	100 /8
Short-term uncertainty about the UK's	118	108	10	5	14	24	13	15	33	9	5	9	108	52	66
relationships with other countries	23%	24%	18%	28%	20%	23%	20%	26%	27%	31%	13%	19%	24%	20%	27%
									j	j					
The loss of international investment in the	116	105	11	5	15	24	16	10	32	6	7	10	105	73	43
UK	23%	23%	21%	29%	21%	23%	24%	18%	27%	20%	19%	21%	23%	28%	17%
														n	
Reduced access to European markets	99	89	10	5	12	23	18	14	13	5	10	11	88	47	52
	20%	20%	19%	28%	17%		27%	24%	11%	16%	26%	23%	19%	18%	21%
						h	h	h			h				
Increased costs of trading with European	60	50	10	*	12	14	13	4	8	3	7	8	52	25	35
countries	12%	11%	19%	1%	17%	13%	19%	7%	6%	9%	20%	15%	12%	10%	14%
			а		h		h				gh				
Difficulties recruiting the labour and skills	49	41	8	1	7	10	*	7	16	6	4	6	43	30	19
the UK requires	10%	9%	15%	5%	10%		*	12%	13%	19%	11%	13%	10%	12%	8%
			а					f	f	f	f				
Reduced ability to travel to European	31	28	3	-	5	6	5	6	7	1	1	3	29	14	18
countries	6%	6%	6%	-	8%	5%	7%	11%	6%	5%	2%	5%	6%	5%	7%
	L							]							

Columns Tested: a,b - c,d,e,f,g,h,i,j - k,l - m,n



Online fieldwork: 11th - 20th March 2019

Table 28/1

LCCI - London Tomorrow 2019 – Wave 3 Q2A\_1. However you voted in the June 2016 referendum, what, if anything, do you see as the biggest potential <u>risks</u> Brexit could <u>have</u> for <u>London</u>?

## Biggest potential risk Base: All business leaders

	]	BUSINES	S SIZE				INDU	STRY				MANUFACTURIN	G/SERVICES	LOCA	TION
	Total	0-9	10+	Agriculture, forestry & fishing / production	Construction / property	Motor trades / wholesale / retail / transport & storage / accommodation & food services	Information & communication	Finance & insurance / business administration and support	Professional, scientific & technical	Public administration and defence / education / health	Arts, entertainment, recreation and other services	Manufacturing	Services	Inner London	Outer London
Significance Level: 95%		а	b	*c	d	е	f	g	h	i	j	k	I	m	n
Unweighted Total	502	345	157	17	73	107	42	63	99	36	65	54	448	278	224
Weighted Total	502 100%	450 100%	52 100%	18 100%	70 100%	104 100%	67 100%	57 100%	119 100%	30 100%	38 100%	49 100%	453 100%	256 100%	246 100%
Other	7 1%	7 1%	* 1%	-	-	3 3%	-	1 3%	1 1%	-	1 4%	-	7 2%	3 1%	4 2%
Don't know	22 4%	21 5% b	1 1%	2 9%	5 8% eg	1 1%	2 3%	-	9 8% eg	-	2 6%	2 3%	20 4%	13 5%	9 4%

Columns Tested: a,b - c,d,e,f,g,h,i,j - k,l - m,n





Table 28/2

LCCI - London Tomorrow 2019 – Wave 3 Q2A\_2. However you voted in the June 2016 referendum, what, if anything, do you see as the biggest potential <u>risks</u> Brexit could <u>have</u> for <u>London</u>?

## Second biggest potential risk Base: All business leaders

	Г	BUSINE	SS SIZE					MANUFACTURIN	G/SERVICES	LOCA	TION				
	Total	0-9	10+	Agriculture, forestry & fishing / production	Construction /	Motor trades / wholesale / retail / transport & storage / accommodation & food services	Information & communication	Finance & insurance / business administration and support	Professional, scientific & technical	Public administration and defence / education / health	Arts, entertainment, recreation and other services	Manufacturing	Services	Inner London	Outer London
Significance Level: 95%		а	b	*c	d	е	f	g	h	i	j	k	I	m	n
Unweighted Total	502	345	157	17	73	107	42	63	99	36	65	54	448	278	224
Weighted Total	502 100%	450 100%	52 100%	18 100%	70 100%	104 100%	67 100%	57 100%	119 100%	30 100%	38 100%	49 100%	453 100%	256 100%	246 100%
Increased costs of trading with European countries	134 27%	121 27%	14 26%	3 19%	19 27%	26 25%	11 17%	23 40% fj	40 34% fj	6 21%	6 16%	14 29%	120 27%	73 29%	61 25%
The loss of international investment in the UK	85 17%	73 16%	12 23%	* 2%	11 16%	13 13%	10 15%	12 20%	20 17%	10 33% de	10 25% e	6 11%	79 18%	46 18%	39 16%
Reduced access to European markets	69 14%	61 14%	8 15%	1 3%	8 11%	10 10%	13 20%	5 9%	22 19%	5 17%	5 14%	1 2%	68 15% k	28 11%	41 17%
Short-term uncertainty about the UK's relationships with other countries	68 13%	63 14%	5 9%	1 5%	11 16% h	23 22% hj	11 16%	8 15%	7 6%	3 10%	3 9%	7 15%	60 13%	25 10%	42 17% m
Reduced ability to travel to European countries	60 12%	53 12%	6 12%	5 27%	9 13% g	13 12% g	13 20% g	2 3%	10 9%	1 5%	6 15% g	11 22% I	49 11%	34 13%	26 11%
Difficulties recruiting the labour and skills the UK requires	53 11%	47 11%	6 11%	3 18%	6 8%	13 12%	7 10%	6 11%	8 7%	4 14%	6 15%	5 11%	48 11%	34 13% n	19 8%

Columns Tested: a,b - c,d,e,f,g,h,i,j - k,l - m,n



Online fieldwork: 11th - 20th March 2019

Table 29/1

LCCI - London Tomorrow 2019 – Wave 3 Q2A\_2. However you voted in the June 2016 referendum, what, if anything, do you see as the biggest potential <u>risks</u> Brexit could <u>have</u> for <u>London</u>?

## Second biggest potential risk Base: All business leaders

		BUSINE	SS SIZE				MANUFACTURIN	G/SERVICES	LOCA	TION					
	Total	0-9	10+	Agriculture, forestry & fishing / production	Construction / property	Motor trades / wholesale / retail / transport & storage / accommodation & food services	Information & communication	Finance & insurance / business administration and support	Professional, scientific & technical	Public administration and defence / education / health	Arts, entertainment, recreation and other services	Manufacturing	Services	Inner London	Outer London
Significance Level: 95%		а	b	*c	d	е	f	g	h	i	j	k	I	m	n
Unweighted Total	502	345	157	17	73	107	42	63	99	36	65	54	448	278	224
Weighted Total	502	450	52	18	70	104	67	57	119	30	38	49	453	256	246
	100%	100%	100%	100%	100%	100%	100%	100%	100%	100%	100%	100%	100%	100%	100%
Other	-	-	-	-	-	-	-	-	-	-	-	-	-	-	-
	-	-	-	-	-	-	-	-	-	-	-	-	-	-	-
Don't know	22	21	1	2	5	1	2	-	9	-	2	2	20	13	9
	4%	5% b	1%	9%	8% eg	1%	3%	-	8% eg	-	6%	3%	4%	5%	4%
None of the above	12 2%	11 2%	1 2%	3 17%	2 2%	4 4%	-	1 3%	1	-	-	3 7%	9 2%	4 1%	9 3%

Columns Tested: a,b - c,d,e,f,g,h,i,j - k,l - m,n



Table 29/2

LCCI - London Tomorrow 2019 – Wave 3 Q2A\_3. However you voted in the June 2016 referendum, what, if anything, do you see as the biggest potential <u>risks</u> Brexit could <u>have</u> for <u>London</u>?

## Third biggest potential risk Base: All business leaders

		BUSINE	SS SIZE				INDU	STRY				MANUFACTURIN	G/SERVICES	LOCA	TION
	Total	0-9	10+	Agriculture, forestry & fishing / production	Construction /	Motor trades / wholesale / retail / transport & storage / accommodation & food services	Information & communication	Finance & insurance / business administration and support	Professional, scientific & technical	Public administration and defence / education / health	Arts, entertainment, recreation and other services	Manufacturing	Services	Inner London	Outer London
Significance Level: 95%		а	b	*c	d	е	f	g	h	i	j	k	I	m	n
Unweighted Total	502	345	157	17	73	107	42	63	99	36	65	54	448	278	224
Weighted Total	502	450	52	18	70	104	67	57	119	30	38	49	453	256	246
	100%	100%	100%	100%	100%	100%	100%	100%	100%	100%	100%	100%	100%	100%	100%
Reduced access to European markets	109	98	11	2	13	22	14	9	38	2	9	6	103	68	42
	22%	22%	22%	11%	19%	21%	21%	16%	32% dgi	8%	23%	13%	23%	26% n	17%
Difficulties recruiting the labour and skills	102	91	10	2	10	29	17	10	16	9	8	3	99	47	55
the UK requires	20%	20%	20%	9%	15%	28% dh	26%	18%	14%	30% h	21%	5%	22% k	18%	22%
Increased costs of trading with European	97	90	7	4	11	18	9	13	29	7	7	7	90	52	45
countries	19%	20%	14%	20%	15%		14%	22%	24%	23%	20%	14%	20%	20%	18%
The loss of international investment in the	69	60	9	1	8	15	13	6	11	8	6	6	62	32	37
UK	14%	13%	16%	7%	12%	14%	19%	11%	10%	27% gh	15%	13%	14%	12%	15%
										0					
Short-term uncertainty about the UK's	46	37	9	-	12	6	9	8	4	3	2	11	35	23	23
relationships with other countries	9%	8%	17% a	-	18% ehj	6%	14% h	15% h	3%	12%	6%	22%	8%	9%	9%
Reduced ability to travel to European	36	32	4	3	6	6	2	6	8	*	4	7	29	15	21
countries	30 7%	32 7%	4 8%	18%	9%		2 3%	11%	° 7%	1%		15%	29 6%	6%	9%
												1			
Other	5	5	-	-	3	-	-	1	1	-	-	3	3	1	4
	1%	1%	-	-	4% e	-	-	2%	1%	-	-	5% I	1%	1%	2%

Columns Tested: a,b - c,d,e,f,g,h,i,j - k,l - m,n



LCCI - London Tomorrow 2019 – Wave 3 Q2A\_3. However you voted in the June 2016 referendum, what, if anything, do you see as the biggest potential <u>risks</u> Brexit could <u>have</u> for <u>London</u>?

## Third biggest potential risk Base: All business leaders

		BUSINES	SS SIZE				INDU	STRY				MANUFACTURIN	G/SERVICES	LOCA	TION
	Total	0-9	10+	Agriculture, forestry & fishing / production	Construction / property	Motor trades / wholesale / retail / transport & storage / accommodation & food services	Information & communication	Finance & insurance / business administration and support	Professional, scientific & technical	Public administration and defence / education / health	Arts, entertainment, recreation and other services	Manufacturing	Services	Inner London	Outer London
Significance Level: 95%		а	b	°*	d	е	f	g	h	i	j	k	I	m	n
Unweighted Total	502	345	157	17	73	107	42	63	99	36	65	54	448	278	224
Weighted Total	502 100%	450 100%	52 100%	18 100%	70 100%	104 100%	67 100%	57 100%	119 100%	30 100%	38 100%	49 100%	453 100%	256 100%	246 100%
Don't know	22 4%	21 5% b	1 1%	2 9%	5 8% eg	1 1%	2 3%	-	9 8% eg	-	2 6%	2 3%	20 4%	13 5%	9 4%
None of the above	16 3%	15 3%	1 2%	5 26%	2 2%	6 5%	-	3 5%	1 1%	-	-	5 10% I	11 2%	5 2%	11 5%

Columns Tested: a,b - c,d,e,f,g,h,i,j - k,l - m,n



Table 30/2

LCCI - London Tomorrow 2019 – Wave 3 Q2A\_TOP 3. However you voted in the June 2016 referendum, what, if anything, do you see as the biggest potential <u>risks</u> Brexit could <u>have</u> for <u>London</u>?

## NET: TOP 3 POTENTIAL RISKS SUMMARY Base: All business leaders

		BUSINE	SS SIZE				INDU	STRY				MANUFACTURIN	G/SERVICES	LOCA	TION
	Total	0-9	10+	Agriculture, forestry & fishing / production	Construction /	Motor trades / wholesale / retail / transport & storage / accommodation & food services	Information & communication	Finance & insurance / business administration and support	Professional, scientific & technical	Public administration and defence / education / health	Arts, entertainment, recreation and other services	Manufacturing	Services	Inner London	Outer London
Significance Level: 95%		а	b	*c	d	е	f	g	h	i	j	k	1	m	n
Unweighted Total	502	345	157	17	73	107	42	63	99	36	65	54	448	278	224
Weighted Total	502	450	52	18	70	104	67	57	119	30	38	49	453	256	246
	100%	100%	100%	100%	100%	100%	100%	100%	100%	100%	100%	100%	100%	100%	100%
Increased costs of trading with European countries	291 58%	261 58%	30 58%	7 40%	41 59%	58 56%	33 49%	39 69% f	76 64%	16 54%	21 55%	28 58%	263 58%	150 59%	141 57%
Reduced access to European markets	277 55%	248 55%	29 56%	8 42%	32 46%	55 53%	45 67% di	28 49%	74 62% di	12 41%	23 62% i	18 38%	259 57% k	142 56%	135 55%
The loss of international investment in the UK	269 54%	237 53%	32 61%	7 38%	34 49%	52 50%	39 58%	28 50%	64 53%	24 79% defghj	22 60%	22 45%	247 55%	150 59% n	119 48%
Short-term uncertainty about the UK's	232	208	23	6	37	53	33	32	44	16	10	27	204	101	131
relationships with other countries	46%	46%	45%	33%	53% hj		50% j		37%	53% j	28%	56%		39%	53% m
Difficulties recruiting the labour and skills	204	180	24	6	23	51	25	23	41	19	18	14	190	111	93
the UK requires	41%	40%	46%	32%	32%		37%		34%	63% dfgh	47%	29%		43%	38%
Reduced ability to travel to European	127	114	14	8	21	25	20	15	26	3	10	21	107	63	65
countries	25%	25%	26%	45%	30% i	24%	30% i	25%	22%	10%	27%	42% I	24%	25%	26%

Columns Tested: a,b - c,d,e,f,g,h,i,j - k,l - m,n



Table 31/1

-Page 44

LCCI - London Tomorrow 2019 – Wave 3 Q2A\_TOP 3. However you voted in the June 2016 referendum, what, if anything, do you see as the biggest potential <u>risks</u> Brexit could <u>have</u> for <u>London</u>?

## NET: TOP 3 POTENTIAL RISKS SUMMARY Base: All business leaders

	]	BUSINES	S SIZE				INDU	STRY				MANUFACTURIN	G/SERVICES	LOCA	TION
	Total	0-9	10+	Agriculture, forestry & fishing / production	Construction / property	Motor trades / wholesale / retail / transport & storage / accommodation & food services	Information & communication	Finance & insurance / business administration and support	Professional, scientific & technical	Public administration and defence / education / health	Arts, entertainment, recreation and other services	Manufacturing	Services	Inner London	Outer London
Significance Level: 95%		а	b	*c	d	е	f	g	h	i	j	k	I	m	n
Unweighted Total	502	345	157	17	73	107	42	63	99	36	65	54	448	278	224
Weighted Total	502 100%	450 100%	52 100%	18 100%	70 100%	104 100%	67 100%	57 100%	119 100%	30 100%	38 100%	49 100%	453 100%	256 100%	246 100%
Other	12 2%	12 3%	* 1%	-	3 4%	3 3%	-	3 5%	3 2%	-	1 4%	3 5%	10 2%	4 2%	8 3%
Don't know	22 4%	21 5% b	1 1%	2 9%	5 8% eg	1 1%	2 3%	-	9 8% eg	-	2 6%	2 3%	20 4%	13 5%	9 4%

Columns Tested: a,b - c,d,e,f,g,h,i,j - k,l - m,n



LCCI - London Tomorrow 2019 – Wave 3 Q2A\_NOT TOP 3. However you voted in the June 2016 referendum, what, if anything, do you see as the biggest potential <u>risks</u> Brexit could <u>have</u> for <u>London</u>?

## NET: NOT TOP 3 POTENTIAL RISKS SUMMARY Base: All business leaders

		BUSINE	SS SIZE	INDUSTRY									G/SERVICES	LOCA	TION
	Total	0-9	10+	Agriculture, forestry & fishing / production	Construction /	Motor trades / wholesale / retail / transport & storage / accommodation & food services	Information & communication	Finance & insurance / business administration and support	Professional, scientific & technical	Public administration and defence / education / health	Arts, entertainment, recreation and other services	Manufacturing	Services	Inner London	Outer London
Significance Level: 95%		а	b	*c	d	e	f	g	h	i	j	k	I	m	n
Unweighted Total	502	345	157	17	73	107	42	63	99	36	65	54	448	278	224
Weighted Total	502 100%	450 100%	52 100%	18 100%	70 100%	104 100%	67 100%	57 100%	119 100%	30 100%	38 100%	49 100%	453 100%	256 100%	246 100%
Reduced ability to travel to European countries	353 70%	315 70%	38 73%	8 46%	44 63%	78 75%	45 67%	43 75%	84 71%	27 90% dfhj	25 67%	27 54%	326 72% k	180 70%	173 70%
Difficulties recruiting the labour and skills the UK requires	276 55%	249 55%	28 53%	11 59%	42 60% i	52 50%	40 60% i	34 59% i	69 58% i	11 37%	18 48%	33 68% I	243 54%	132 52%	144 59%
Short-term uncertainty about the UK's relationships with other countries	249 50%	220 49%	28 54%	11 58%	27 39%	49 47%	31 47%	26 45%	66 55% d	14 47%	25 67% defg	20 41%	229 50%	142 56% n	106 43%
The loss of international investment in the UK	211 42%	191 43%	20 38%	10 53%	30 44% i	51 49% i	26 39%	29 50% i	46 39% i	6 21%	13 35%	25 52%	186 41%	93 36%	118 48% m
Reduced access to European markets	203 40%	181 40%	22 42%	9 49%	32 46% h	47 45% h	20 30%	29 51% fhj	36 30%	18 59% fhj	12 32%	29 59% I	174 38%	101 39%	102 42%
Increased costs of trading with European countries	189 38%	168 37%	21 41%	9 51%	24 34%	44 42% h	32 48% h	18 31%	34 28%	14 46%	15 39%	19 39%	170 38%	93 36%	96 39%

Columns Tested: a,b - c,d,e,f,g,h,i,j - k,l - m,n



Table 32/1


-Page 46

LCCI - London Tomorrow 2019 – Wave 3 Q2A\_NOT TOP 3. However you voted in the June 2016 referendum, what, if anything, do you see as the biggest potential <u>risks</u> Brexit could <u>have</u> for <u>London</u>?

## NET: NOT TOP 3 POTENTIAL RISKS SUMMARY Base: All business leaders

	Γ	BUSINES	SS SIZE				INDUS	STRY				MANUFACTURIN	G/SERVICES	LOCA	TION
	Total	0-9	10+	Agriculture, forestry & fishing / production	Construction / property	Motor trades / wholesale / retail / transport & storage / accommodation & food services	Information & communication	Finance & insurance / business administration and support	Professional, scientific & technical	Public administration and defence / education / health	Arts, entertainment, recreation and other services	Manufacturing	Services	Inner London	Outer London
Significance Level: 95%		а	b	*c	d	е	f	g	h	i	j	k	I	m	n
Unweighted Total	502	345	157	17	73	107	42	63	99	36	65	54	448	278	224
Weighted Total	502 100%	450 100%	52 100%	18 100%	70 100%	104 100%	67 100%	57 100%	119 100%	30 100%	38 100%	49 100%	453 100%	256 100%	246 100%
Other	468 93%	417 93%	51 98% a	17 91%	62 89%	100 96%	65 97%	55 95%	107 90%	30 100% d	34 91%	45 91%	423 93%	239 93%	229 93%
Don't know	22 4%	21 5% b	1 1%	2 9%	5 8% eg	1 1%	2 3%	-	9 8% eg	-	2 6%	2 3%	20 4%	13 5%	9 4%

Columns Tested: a,b - c,d,e,f,g,h,i,j - k,l - m,n





LCCI - London Tomorrow 2019 – Wave 3 Q2Aa. However you voted in the June 2016 referendum, what, if anything, do you see as the biggest potential <u>risks</u> Brexit could <u>have</u> for <u>London</u>?

## Reduced access to European markets Base: All business leaders

			BUSINE	SS SIZE				INDU	STRY			-	MANUFACTURIN	IG/SERVICES	LOCA	TION
		Total	0-9	10+	Agriculture, forestry & fishing / production	Construction /	Motor trades / wholesale / retail / transport & storage / accommodation & food services	Information & communication	Finance & insurance / business administration and support	Professional, scientific & technical	Public administration and defence / education / health	Arts, entertainment, recreation and other services	Manufacturing	Services	Inner London	Outer London
Significance Level: 95%			а	b	*c	d	e	f	g	h	i	j	k	I	m	n
Unweighted Total		502	345	157	17	73	107	42	63	99	36	65	54	448	278	224
Weighted Total		502 100%	450 100%	52 100%	18 100%	70 100%	104 100%	67 100%	57 100%	119 100%	30 100%	38 100%	49 100%	453 100%	256 100%	246 100%
Biggest potential risk	(1)	99 20%	89 20%	10 19%	5 28%	12 17%	23 22% h	18 27% h	14 24% h	13 11%	5 16%	10 26% h	11 23%	88 19%	47 18%	52 21%
Second biggest potential risk	(2)	69 14%	61 14%	8 15%	1 3%	8 11%	10 10%	13 20%	5 9%	22 19%	5 17%	5 14%	1 2%	68 15% k	28 11%	41 17%
Third biggest potential risk	(3)	109 22%	98 22%	11 22%	2 11%	13 19%	22 21%	14 21%	9 16%	38 32% dgi	2 8%	9 23%	6 13%	103 23%	68 26% n	42 17%
Don't know		22 4%	21 5% b	1 1%	2 9%	5 8% eg	1 1%	2 3%	-	9 8% eg	-	2 6%	2 3%	20 4%	13 5%	9 4%
NETS																
Net: Top 3 potential risk		277 55%	248 55%	29 56%	8 42%	32 46%	55 53%	45 67% di	28 49%	74 62% di	12 41%	23 62% i	18 38%	259 57% k	142 56%	135 55%
Not top 3 potential risk		203 40%	181 40%	22 42%	9 49%	32 46% h	47 45% h	20 30%	29 51% fhj	36 30%	18 59% fhj	12 32%	29 59% I	174 38%	101 39%	102 42%
Mean score		2.0	2.0	2.1	1.6	2.0	2.0	1.9	1.8	2.3 egj	1.8	1.9	1.7	2.1	2.1 n	1.9
Standard deviation Standard error		.87 .05	.87 .06	.87 .09	.94 .31	.89 .15	.91 .12	.85 .16	.91 .16	.77 .10	.77 .21	.90 .14	.96 .20	.86 .05	.89 .07	.83 .07

Columns Tested: a,b - c,d,e,f,g,h,i,j - k,l - m,n



Online fieldwork: 11th - 20th March 2019

Table 33/1

LCCI - London Tomorrow 2019 – Wave 3 Q2Ab. However you voted in the June 2016 referendum, what, if anything, do you see as the biggest potential <u>risks</u> Brexit could <u>have</u> for <u>London</u>?

# Increased costs of trading with European countries Base: All business leaders

			BUSINE	SS SIZE				INDU	STRY				MANUFACTURIN	G/SERVICES	LOCA	TION
		Total	0-9	10+	Agriculture, forestry & fishing / production	Construction /	Motor trades / wholesale / retail / transport & storage / accommodation & food services	Information & communication	Finance & insurance / business administration and support	Professional, scientific & technical	Public administration and defence / education / health	Arts, entertainment, recreation and other services	Manufacturing	Services	Inner London	Outer London
Significance Level: 95%			a	b	*c	d	e	f	g	h	i	j	k	I	m	n
Unweighted Total		502	345	157	17	73	107	42	63	99	36	65	54	448	278	224
Weighted Total		502 100%	450 100%	52 100%	18 100%	70 100%	104 100%	67 100%	57 100%	119 100%	30 100%	38 100%	49 100%	453 100%	256 100%	246 100%
Biggest potential risk	(1)	60 12%	50 11%	10 19% a	* 1%	12 17% h	14 13%	13 19% h	4 7%	8 6%	3 9%	7 20% gh	8 15%	52 12%	25 10%	35 14%
Second biggest potential risk	(2)	134 27%	121 27%	14 26%	3 19%	19 27%	26 25%	11 17%	23 40% fj	40 34% fj	6 21%	6 16%	14 29%	120 27%	73 29%	61 25%
Third biggest potential risk	(3)	97 19%	90 20%	7 14%	4 20%	11 15%	18 18%	9 14%	13 22%	29 24%	7 23%	7 20%	7 14%	90 20%	52 20%	45 18%
Don't know		22 4%	21 5% b	1 1%	2 9%	5 8% eg	1 1%	2 3%	-	9 8% eg	-	2 6%	2 3%	20 4%	13 5%	9 4%
NETS																
Net: Top 3 potential risk		291 58%	261 58%	30 58%	7 40%	41 59%	58 56%	33 49%	39 69% f	76 64%	16 54%	21 55%	28 58%	263 58%	150 59%	141 57%
Not top 3 potential risk		189 38%	168 37%	21 41%	9 51%	24 34%	44 42% h	32 48% h	18 31%	34 28%	14 46%	15 39%	19 39%	170 38%	93 36%	96 39%
Mean score		2.1	2.2 b	1.9	2.5	2.0	2.1	1.9	2.2	2.3 d	2.3	2.0	2.0	2.1	2.2	2.1
Standard deviation Standard error		.72 .04	.72 .05	.75 .08	.59 .21	.75 .12	.74 .09	.82 .18	.62 .10	.64 .08	.75 .18	.86 .14	.72 .13	.72 .04	.69 .05	.75 .07

Columns Tested: a,b - c,d,e,f,g,h,i,j - k,l - m,n

LCCI - London Tomorrow 2019 – Wave 3 Q2Ac. However you voted in the June 2016 referendum, what, if anything, do you see as the biggest potential <u>risks</u> Brexit could <u>have</u> for <u>London</u>?

## Reduced ability to travel to European countries Base: All business leaders

			BUSINES	S SIZE				INDU	STRY				MANUFACTURIN	G/SERVICES	LOCA	TION
		Total	0-9	10+	Agriculture, forestry & fishing / production	Construction /	Motor trades / wholesale / retail / transport & storage / accommodation & food services	Information & communication	Finance & insurance / business administration and support	Professional, scientific & technical	Public administration and defence / education / health	Arts, entertainment, recreation and other services	Manufacturing	Services	Inner London	Outer London
Significance Level: 95%		Total	a	b	*C	d	e	f	g	h	i	j	k		m	n
Unweighted Total		502	345	157	17	73	107	42	63	99	36	65	54	448	278	224
Weighted Total		502 100%	450 100%	52 100%	18 100%	70 100%	104 100%	67 100%	57 100%	119 100%	30 100%	38 100%	49 100%	453 100%	256 100%	246 100%
Biggest potential risk	(1)	31 6%	28 6%	3 6%	-	5 8%	6 5%	5 7%	6 11% j	7 6%	1 5%	1 2%	3 5%	29 6%	14 5%	18 7%
Second biggest potential risk	(2)	60 12%	53 12%	6 12%	5 27%	9 13% g	13 12% g	13 20% g	2 3%	10 9%	1 5%	6 15% g	11 22% I	49 11%	34 13%	26 11%
Third biggest potential risk	(3)	36 7%	32 7%	4 8%	3 18%	6 9%	6 6%	2 3%	6 11%	8 7%	* 1%	4 10%	7 15% I	29 6%	15 6%	21 9%
Don't know		22 4%	21 5% b	1 1%	2 9%	5 8% eg	1 1%	2 3%	-	9 8% eg	:	2 6%	2 3%	20 4%	13 5%	9 4%
NETS																
Net: Top 3 potential risk		127 25%	114 25%	14 26%	8 45%	21 30% i	25 24%	20 30% i	15 25%	26 22%	3 10%	10 27%	21 42% I	107 24%	63 25%	65 26%
Not top 3 potential risk		353 70%	315 70%	38 73%	8 46%	44 63%	78 75%	45 67%	43 75%	84 71%	27 90% dfhj	25 67%	27 54%	326 72% k	180 70%	173 70%
Mean score Standard deviation Standard error		2.0 .73 .06	2.0 .73 .08	2.1 .75 .11	2.4 .52 .20	2.0 .76 .17	2.0 .71 .13	1.9 .59 .17	2.0 .97 .23	2.0 .79 .17	1.6 .77 .31	2.3 .63 .15	2.2 .67 .15	2.0 .74 .07	2.0 .69 .08	2.1 .78 .10

Columns Tested: a,b - c,d,e,f,g,h,i,j - k,l - m,n



-Page 50

Table 35/1

LCCI - London Tomorrow 2019 – Wave 3 Q2Ad. However you voted in the June 2016 referendum, what, if anything, do you see as the biggest potential <u>risks</u> Brexit could <u>have</u> for <u>London</u>?

Short-term uncertainty about the UK's relationships with other countries Base: All business leaders

			BUSINES	SS SIZE				INDU	STRY				MANUFACTURIN	G/SERVICES	LOCA	TION
		Total	0-9	10+	Agriculture, forestry & fishing / production	Construction / property	Motor trades / wholesale / retail / transport & storage / accommodation & food services	Information & communication	Finance & insurance / business administration and support	Professional, scientific & technical	Public administration and defence / education / health	Arts, entertainment, recreation and other services	Manufacturing	Services	Inner London	Outer London
Significance Level: 95%			a	b	*c	d	e	f	g	h	i	j	k	1	m	n
Unweighted Total		502	345	157	17	73	107	42	63	99	36	65	54	448	278	224
Weighted Total		502 100%	450 100%	52 100%	18 100%	70 100%	104 100%	67 100%	57 100%	119 100%	30 100%	38 100%	49 100%	453 100%	256 100%	246 100%
Biggest potential risk	(1)	118 23%	108 24%	10 18%	5 28%	14 20%	24 23%	13 20%	15 26%	33 27% j	9 31% j	5 13%	9 19%	108 24%	52 20%	66 27%
Second biggest potential risk	(2)	68 13%	63 14%	5 9%	1 5%	11 16% h	23 22% hj	11 16%	8 15%	7 6%	3 10%	3 9%	7 15%	60 13%	25 10%	42 17% m
Third biggest potential risk	(3)	46 9%	37 8%	9 17% a	-	12 18% ehj	6 6%	9 14% h	8 15% h	4 3%	3 12%	2 6%	11 22% I	35 8%	23 9%	23 9%
Don't know		22 4%	21 5% b	1 1%	2 9%	5 8% eg	1 1%	2 3%	-	9 8% eg	-	2 6%	2 3%	20 4%	13 5%	9 4%
NETS																
Net: Top 3 potential risk		232 46%	208 46%	23 45%	6 33%	37 53% hj	53 51% hj	33 50% j	32 55% hj	44 37%	16 53% j	10 28%	27 56%	204 45%	101 39%	131 53% m
Not top 3 potential risk		249 50%	220 49%	28 54%	11 58%	27 39%	49 47%	31 47%	26 45%	66 55% d	14 47%	25 67% defg	20 41%	229 50%	142 56% n	106 43%
Mean score		1.7	1.7	2.0 a	1.2	2.0 h	1.7 h	1.9	1.8 h	1.4	1.6	1.8	2.0	1.6	1.7	1.7
Standard deviation Standard error		.78 .05	.76 .06	.91 .11	.40 .18	.85 .13	.68 .10	.83 .19	.85 .14	.65 .11	.85 .19	.83 .19	.87 .16	.76 .06	.82 .08	.76 .07

Columns Tested: a,b - c,d,e,f,g,h,i,j - k,l - m,n



LCCI - London Tomorrow 2019 – Wave 3 Q2Ae. However you voted in the June 2016 referendum, what, if anything, do you see as the biggest potential <u>risks</u> Brexit could <u>have</u> for <u>London</u>?

## Difficulties recruiting the labour and skills the UK requires Base: All business leaders

			BUSINES	SS SIZE				INDU	STRY				MANUFACTURIN	G/SERVICES	LOCA	TION
		Total	0-9	10+	Agriculture, forestry & fishing / production	Construction /	Motor trades / wholesale / retail / transport & storage / accommodation & food services	Information & communication	Finance & insurance / business administration and support	Professional, scientific & technical	Public administration and defence / education / health	Arts, entertainment, recreation and other services	Manufacturing	Services	Inner London	Outer London
Significance Level: 95%			а	b	*c	d	e	f	g	h	i	j	k	I	m	n
Unweighted Total		502	345	157	17	73	107	42	63	99	36	65	54	448	278	224
Weighted Total		502 100%	450 100%	52 100%	18 100%	70 100%	104 100%	67 100%	57 100%	119 100%	30 100%	38 100%	49 100%	453 100%	256 100%	246 100%
Biggest potential risk	(1)	49 10%	41 9%	8 15% a	1 5%	7 10%	10 9%	*	7 12% f	16 13% f	6 19% f	4 11% f	6 13%	43 10%	30 12%	19 8%
Second biggest potential risk	(2)	53 11%	47 11%	6 11%	3 18%	6 8%	13 12%	7 10%	6 11%	8 7%	4 14%	6 15%	5 11%	48 11%	34 13% n	19 8%
Third biggest potential risk	(3)	102 20%	91 20%	10 20%	2 9%	10 15%	29 28% dh	17 26%	10 18%	16 14%	9 30% h	8 21%	3 5%	99 22% k	47 18%	55 22%
Don't know		22 4%	21 5% b	1 1%	2 9%	5 8% eg	1 1%	2 3%	-	9 8% eg	-	2 6%	2 3%	20 4%	13 5%	9 4%
NETS																
Net: Top 3 potential risk		204 41%	180 40%	24 46%	6 32%	23 32%	51 49% dh	25 37%	23 41%	41 34%	19 63% dfgh	18 47%	14 29%	190 42%	111 43%	93 38%
Not top 3 potential risk		276 55%	249 55%	28 53%	11 59%	42 60% i	52 50%	40 60% i	34 59% i	69 58% i	11 37%	18 48%	33 68% I	243 54%	132 52%	144 59%
Mean score		2.3	2.3	2.1	2.1	2.2	2.4	2.7	2.2	2.0	2.2	2.2	1.7	2.3	2.1	2.4 m
Standard deviation Standard error		.82 .06	.82 .07	.89 .10	.71 .32	.87 .17	.79 .11	.50 .12	.86 .17	.90 .15	.88 .18	.82 .15	.77 .19	.82 .06	.82 .07	.81 .09

Columns Tested: a,b - c,d,e,f,g,h,i,j - k,l - m,n



Online fieldwork: 11th - 20th March 2019

Table 37/1

LCCI - London Tomorrow 2019 – Wave 3 Q2Af. However you voted in the June 2016 referendum, what, if anything, do you see as the biggest potential <u>risks</u> Brexit could <u>have</u> for <u>London</u>?

## The loss of international investment in the UK Base: All business leaders

			BUSINES	SS SIZE				INDU	STRY				MANUFACTURIN	G/SERVICES	LOCA	TION
		Total	0-9	10+	Agriculture, forestry & fishing / production	Construction /	Motor trades / wholesale / retail / transport & storage / accommodation & food services	Information & communication	Finance & insurance / business administration and support	Professional, scientific & technical	Public administration and defence / education / health	Arts, entertainment, recreation and other services	Manufacturing	Services	Inner London	Outer London
Significance Level: 95%			а	b	*c	d	e	f	g	h	i	j	k	I	m	n
Unweighted Total		502	345	157	17	73	107	42	63	99	36	65	54	448	278	224
Weighted Total		502 100%	450 100%	52 100%	18 100%	70 100%	104 100%	67 100%	57 100%	119 100%	30 100%	38 100%	49 100%	453 100%	256 100%	246 100%
Biggest potential risk	(1)	116 23%	105 23%	11 21%	5 29%	15 21%	24 23%	16 24%	10 18%	32 27%	6 20%	7 19%	10 21%	105 23%	73 28% n	43 17%
Second biggest potential risk	(2)	85 17%	73 16%	12 23%	* 2%	11 16%	13 13%	10 15%	12 20%	20 17%	10 33% de	10 25% e	6 11%	79 18%	46 18%	39 16%
Third biggest potential risk	(3)	69 14%	60 13%	9 16%	1 7%	8 12%	15 14%	13 19%	6 11%	11 10%	8 27% gh	6 15%	6 13%	62 14%	32 12%	37 15%
Don't know		22 4%	21 5% b	1 1%	2 9%	5 8% eg	1 1%	2 3%	-	9 8% eg	-	2 6%	2 3%	20 4%	13 5%	9 4%
NETS																
Net: Top 3 potential risk		269 54%	237 53%	32 61%	7 38%	34 49%	52 50%	39 58%	28 50%	64 53%	24 79% defghj	22 60%	22 45%	247 55%	150 59% n	119 48%
Not top 3 potential risk		211 42%	191 43%	20 38%	10 53%	30 44% i	51 49% i	26 39%	29 50% i	46 39% i	6 21%	13 35%	25 52%	186 41%	93 36%	118 48% m
Mean score		1.8	1.8	1.9	1.4	1.8	1.8	1.9	1.9	1.7	2.1	1.9	1.8	1.8	1.7	1.9
Standard deviation Standard error		.81 .05	.81 .06	.79 .08	.85 .28	.81 .13	.85 .12	.87 .17	.77 .14	.77 .10	.78 .15	.77 .13	.86 .16	.81 .05	.79 .06	m .82 .08

Columns Tested: a,b - c,d,e,f,g,h,i,j - k,l - m,n



Online fieldwork: 11th - 20th March 2019

Table 38/1

LCCI - London Tomorrow 2019 – Wave 3 Q2Ag. However you voted in the June 2016 referendum, what, if anything, do you see as the biggest potential <u>risks</u> Brexit could <u>have</u> for <u>London</u>?

### Other

Base: All business leaders

			BUSINE	SS SIZE				INDU	STRY				MANUFACTURIN	G/SERVICES	LOCA	TION
		Total	0-9	10+	Agriculture, forestry & fishing / production	Construction / property	Motor trades / wholesale / retail / transport & storage / accommodation & food services	Information & communication	Finance & insurance / business administration and support	Professional, scientific & technical	Public administration and defence / education / health	Arts, entertainment, recreation and other services	Manufacturing	Services	Inner London	Outer London
Significance Level: 95%			а	b	*c	d	e	f	g	h	i	j	k	I	m	n
Unweighted Total		502	345	157	17	73	107	42	63	99	36	65	54	448	278	224
Weighted Total		502 100%	450 100%	52 100%	18 100%	70 100%	104 5 100%	67 100%	57 100%	119 100%	30 100%	38 100%	49 100%	453 100%	256 100%	246 100%
Biggest potential risk	(1)	7 1%	7 1%	* 1%	-	-	3 3%	-	1 3%	1 1%	-	1 4%	-	7 2%	3 1%	4 2%
Second biggest potential risk	(2)	-	-	-	-	-	-	-	-	-	-	-	-	-	-	-
Third biggest potential risk	(3)	5 1%	5 1%	-	-	3 4% e	- , -	-	1 2%	1 1%	-	-	3 5% I	3 1%	1 1%	4 2%
Don't know		22 4%	21 5% b	1 1%	2 9%	5 8% eg	1 5 1%	2 3%	-	9 8% eg	-	2 6%	2 3%	20 4%	13 5%	9 4%
NETS																
Net: Top 3 potential risk		12 2%	12 3%	* 1%	-	3 4%	3 3%	-	3 5%	3 2%	-	1 4%	3 5%	10 2%	4 2%	8 3%
Not top 3 potential risk		468 93%	417 93%	51 98% a	17 91%	62 89%	100 96%	65 97%	55 95%	107 90%	30 100% d	34 91%	45 91%	423 93%	239 93%	229 93%
Mean score Standard deviation Standard error		1.9 1.03 .31	1.9 1.04 .33	1.0 - -		3.0 - -	1.0 - -	-	1.9 1.27 .73	2.0 1.24 .87	-	1.0 - -	3.0	1.5 .94 .31	1.7 1.08 .54	2.0 1.07 .40

Columns Tested: a,b - c,d,e,f,g,h,i,j - k,l - m,n



Table 39/1

LCCI - London Tomorrow 2019 – Wave 3 Q2B\_SUM. However you voted in the June 2016 referendum, what, if anything, do you see as the biggest potential <u>risks</u> Brexit could <u>have</u> for <u>London</u>?

SUMMARY TABLE Base: All business leaders excl. don't know

						NETS	
	Total	Biggest potential risk	Second biggest potential risk	Third biggest potential risk	Top 3 potential risk	Not top 3 potential risk	Mean
Increased costs of trading with European countries	480	60	134	97	291	189	2.1
	100%	12%	28%	20%	61%	39%	
Reduced access to European markets	480	99	69	109	277	203	2.0
	100%	21%	14%	23%	58%	42%	
The loss of international investment in the UK	480	116	85	69	269	211	1.8
	100%	24%	18%	14%	56%	44%	
Short-term uncertainty about the UK's relationships with	480	118	68	46	232	249	1.7
other countries	100%	25%	14%	10%	48%	52%	
Difficulties recruiting the labour and skills the UK requires	480	49	53	102	204	276	2.3
	100%	10%	11%	21%	42%	58%	
Reduced ability to travel to European countries	480	31	60	36	127	353	2.0
	100%	7%	12%	8%	27%	73%	
Other	480	7	-	5	12	468	1.9
	100%	1%	-	1%	3%	97%	

Online fieldwork: 11th - 20th March 2019

LCCI - London Tomorrow 2019 – Wave 3 Q2B\_1. However you voted in the June 2016 referendum, what, if anything, do you see as the biggest potential <u>risks</u> Brexit could <u>have</u> for <u>London</u>?

Biggest potential risk Base: All business leaders excl. don't know

		BUSINE	SS SIZE				INDU	STRY				MANUFACTURIN	G/SERVICES	LOCA	TION
	Total	0-9	10+	Agriculture, forestry & fishing / production	Construction / property	Motor trades / wholesale / retail / transport & storage / accommodation & food services	Information & communication	Finance & insurance / business administration and support	Professional, scientific & technical	Public administration and defence / education / health	Arts, entertainment, recreation and other services	Manufacturing	Services	Inner London	Outer London
Significance Level: 95%	, otai	a	b	*C	d	e	f	g	h	i	j	k		m	n
Unweighted Total	481	329	152	16	69	105	41	63	90	36	61	53	428	264	217
Weighted Total	480 100%	429 100%	52 100%	17 100%	64 100%	102 100%	65 100%	57 100%	110 100%	30 100%	35 100%	47 100%	433 100%	243 100%	237 100%
Short-term uncertainty about the UK's relationships with other countries	118 25%	108 25%	10 18%	5 31%	14 22%	24 23%	13 21%	15 26%	33 30% j	9 31% j	5 14%	9 20%	108 25%	52 21%	66 28%
The loss of international investment in the UK	116 24%	105 24%	11 21%	5 32%	15 23%	24 23%	16 24%	10 18%	32 29%	6 20%	7 21%	10 22%	105 24%	73 30% n	43 18%
Reduced access to European markets	99 21%	89 21%	10 19%	5 31%	12 18%	23 22%	18 28% h	14 24%	13 12%	5 16%	10 27% h	11 24%	88 20%	47 19%	52 22%
Increased costs of trading with European countries	60 12%	50 12%	10 19% a	* 1%	12 18% gh	14 13%	13 20% h	4 7%	8 7%	3 9%	7 21% gh	8 16%	52 12%	25 10%	35 15%
Difficulties recruiting the labour and skills the UK requires	49 10%	41 10%	8 16%	1 6%	7 11% f	10 9%	*	7 12% f	16 14% f	6 19% f	4 11% f	6 13%	43 10%	30 12%	19 8%
Reduced ability to travel to European countries	31 7%	28 7%	3 6%	-	5 8%	6 5%	5 7%	6 11%	7 7%	1 5%	1 2%	3 6%	29 7%	14 6%	18 7%
Other	7 1%	7 2%	* 1%	-	-	3 3%	-	1 3%	1 1%	-	1 4%	-	7 2%	3 1%	4 2%

Columns Tested: a,b - c,d,e,f,g,h,i,j - k,l - m,n



LCCI - London Tomorrow 2019 – Wave 3 Q2B\_2. However you voted in the June 2016 referendum, what, if anything, do you see as the biggest potential <u>risks</u> Brexit could <u>have</u> for <u>London</u>?

## Second biggest potential risk Base: All business leaders excl. don't know

		BUSINE	SS SIZE				INDU	STRY				MANUFACTURIN	G/SERVICES	LOCA	TION
	Total	0-9	10+	Agriculture, forestry & fishing / production	Construction /	Motor trades / wholesale / retail / transport & storage / accommodation & food services	Information & communication	Finance & insurance / business administration and support	Professional, scientific & technical	Public administration and defence / education / health	Arts, entertainment, recreation and other services	Manufacturing	Services	Inner London	Outer London
Significance Level: 95%		а	b	*c	d	e	f	g	h	i	j	k	I	m	n
Unweighted Total	481	329	152	16	69	105	41	63	90	36	61	53	428	264	217
Weighted Total	480 100%	429 100%	52 100%	17 100%	64 100%	102 100%	65 100%	57 100%	110 100%	30 100%	35 100%	47 100%	433 100%	243 100%	237 100%
Increased costs of trading with European countries	134 28%	121 28%	14 26%	3 21%	19 29%	26 26%	11 17%	23 40% fj	40 36% fj	6 21%	6 17%	14 30%	120 28%	73 30%	61 26%
The loss of international investment in the UK	85 18%	73 17%	12 24%	* 2%	11 17%	13 13%	10 15%	12 20%	20 18%	10 33% e	10 27% e	6 12%	79 18%	46 19%	39 17%
Reduced access to European markets	69 14%	61 14%	8 16%	1 3%	8 12%	10 10%	13 20%	5 9%	22 20% e	5 17%	5 15%	1 2%	68 16% k	28 11%	41 17%
Short-term uncertainty about the UK's relationships with other countries	68 14%	63 15%	5 9%	1 6%	11 17% h	23 23% hj	11 16%	8 15%	7 7%	3 10%	3 9%	7 15%	60 14%	25 10%	42 18% m
Reduced ability to travel to European countries	60 12%	53 12%	6 12%	5 30%	9 15% g	13 13% g	13 20% gi	2 3%	10 9%	1 5%	6 16% g	11 23% I	49 11%	34 14%	26 11%
Difficulties recruiting the labour and skills the UK requires	53 11%	47 11%	6 11%	3 20%	6 9%	13 12%	7 11%	6 11%	8 8%	4 14%	6 16%	5 11%	48 11%	34 14% n	19 8%

Columns Tested: a,b - c,d,e,f,g,h,i,j - k,l - m,n



Online fieldwork: 11th - 20th March 2019

-Page 57

LCCI - London Tomorrow 2019 – Wave 3 Q2B\_2. However you voted in the June 2016 referendum, what, if anything, do you see as the biggest potential <u>risks</u> Brexit could <u>have</u> for <u>London</u>?

## Second biggest potential risk Base: All business leaders excl. don't know

		BUSINES	SS SIZE				INDUS			MANUFACTURIN	G/SERVICES	LOCA	TION		
	Total	0-9	10+	Agriculture, forestry & fishing / production	Construction / property	Motor trades / wholesale / retail / transport & storage / accommodation & food services	Information & communication	Finance & insurance / business administration and support	Professional, scientific & technical	Public administration and defence / education / health	Arts, entertainment, recreation and other services	Manufacturing	Services	Inner London	Outer London
Significance Level: 95%		а	b	*C	d	е	f	g	h	i	j	k	I	m	n
Unweighted Total	481	329	152	16	69	105	41	63	90	36	61	53	428	264	217
Weighted Total	480 100%	429 100%	52 100%	17 100%	64 100%	102 100%	65 100%	57 100%	110 100%	30 100%	35 100%	47 100%	433 100%	243 100%	237 100%
Other	-	-	-	-	-	-	-	:	-	-	-	-	-	-	-
None of the above	12 3%	11 3%	1 2%	3 19%	2 3%	4 4%	-	1 3%	1 1%	-	-	3 7% I	9 2%	4 1%	9 4%

Columns Tested: a,b - c,d,e,f,g,h,i,j - k,l - m,n





LCCI - London Tomorrow 2019 – Wave 3 Q2B\_3. However you voted in the June 2016 referendum, what, if anything, do you see as the biggest potential <u>risks</u> Brexit could <u>have</u> for <u>London</u>?

## Third biggest potential risk Base: All business leaders excl. don't know

	Г	BUSINE	SS SIZE				INDU	STRY				MANUFACTURIN	G/SERVICES	LOCA	TION
	Total	0-9	10+	Agriculture, forestry & fishing / production	Construction /	Motor trades / wholesale / retail / transport & storage / accommodation & food services	Information & communication	Finance & insurance / business administration and support	Professional, scientific & technical	Public administration and defence / education / health	Arts, entertainment, recreation and other services	Manufacturing	Services	Inner London	Outer London
Significance Level: 95%		а	b	*c	d	е	f	g	h	i	j	k	I	m	n
Unweighted Total	481	329	152	16	69	105	41	63	90	36	61	53	428	264	217
Weighted Total	480	429	52	17	64	102	65	57	110	30	35	47	433	243	237
	100%	100%	100%	100%	100%	100%	100%	100%	100%	100%	100%	100%	100%	100%	100%
Reduced access to European markets	109	98	11	2	13	22	14	9	38	2	9	6	103	68	42
	23%	23%	22%	12%	20%	22%	21%	16%	35% degi	8%	24%	13%	24%	28% n	18%
											,				
Difficulties recruiting the labour and skills	102	91	10	2	10	29	17	10	16	9	8	3	99	47	55
the UK requires	21%	21%	20%	10%	16%	28% h	27%	18%	15%	30%	22%	5%	23% k	19%	23%
Increased costs of trading with European	97	90	7	4	11	18	9	13	29	7	7	7	90	52	45
countries	20%	21%	14%	22%	16%	18%	14%	22%	26%	23%	21%	15%	21%	21%	19%
The loss of international investment in the	69	60	9	1	8	15	13	6	11	8	6	6	62	32	37
UK	14%	14%	17%	8%	13%	14%	20%	11%	10%	27% gh	16%	13%	14%	13%	15%
Short-term uncertainty about the UK's	46	37	9		12	6	9	8	4	3	2	11	35	23	23
relationships with other countries	10%	9%	18%	_	12		15%	15%	4%	12%		23%		10%	
	10,0	070	a		ehj	0,0	h	h	170	.270	1,0	1	0,0	10,0	1070
Reduced ability to travel to European	36	32	4	3	6	6	2	6	8	*	4	7	29	15	21
countries	8%	8%	8%	20%	9%	6%	3%	11%	8%	1%	10%	15% I	7%	6%	9%
Other	5	5	-	-	3	-	-	1	1	-	-	3	3	1	4
	1%	1%	-	-	4% e	-	-	2%	1%	-	-	6% I	1%	1%	2%

Columns Tested: a,b - c,d,e,f,g,h,i,j - k,l - m,n



Online fieldwork: 11th - 20th March 2019

Table 43/1

LCCI - London Tomorrow 2019 – Wave 3 Q2B\_3. However you voted in the June 2016 referendum, what, if anything, do you see as the biggest potential <u>risks</u> Brexit could <u>have</u> for <u>London</u>?

## Third biggest potential risk Base: All business leaders excl. don't know

	[	BUSINES	S SIZE				INDU	STRY				MANUFACTURIN	G/SERVICES	LOCA	TION
	Total	0-9	10+	Agriculture, forestry & fishing / production	Construction / property	Motor trades / wholesale / retail / transport & storage / accommodation & food services	Information & communication	Finance & insurance / business administration and support	Professional, scientific & technical	Public administration and defence / education / health	Arts, entertainment, recreation and other services	Manufacturing	Services	Inner London	Outer London
Significance Level: 95%		а	b	*c	d	е	f	g	h	i	j	k	I	m	n
Unweighted Total	481	329	152	16	69	105	41	63	90	36	61	53	428	264	217
Weighted Total	480	429	52	17	64	102	65	57	110	30	35	47	433	243	237
	100%	100%	100%	100%	100%	100%	100%	100%	100%	100%	100%	100%	100%	100%	100%
None of the above	16	15	1	5	2	6	-	3	1	-	-	5	11	5	11
	3%	4%	2%	29%	3%	6%	-	5%	1%	-	-	11% I	3%	2%	5%

Columns Tested: a,b - c,d,e,f,g,h,i,j - k,l - m,n





LCCI - London Tomorrow 2019 – Wave 3 Q2B\_TOP 3. However you voted in the June 2016 referendum, what, if anything, do you see as the biggest potential <u>risks</u> Brexit could <u>have</u> for <u>London</u>?

## NET: TOP 3 POTENTIAL RISKS SUMMARY Base: All business leaders excl. don't know

	[	BUSINE	SS SIZE										IG/SERVICES	LOCA	ATION
				Agriculture, forestry & fishing /	Construction /	Motor trades / wholesale / retail / transport & storage / accommodation	Information &	Finance & insurance / business administration	Professional, scientific &	Public administration and defence / education /	Arts, entertainment, recreation and			Inner	Outer
	Total	0-9	10+	production	property	& food services	communication	and support	technical	health	other services	Manufacturing	Services	London	London
Significance Level: 95%		а	b	*c	d	е	f	g	h	i	j	k	I	m	n
Unweighted Total	481	329	152	16	69	105	41	63	90	36	61	53	428	264	217
Weighted Total	480	429	52	17	64	102	65	57	110	30	35	47	433	243	237
-	100%	100%	100%	100%	100%	100%	100%	100%	100%	100%	100%	100%	100%	100%	100%
Increased costs of trading with European	291	261	30	7	41	58	33	39	76	16	21	28	263	150	141
countries	61%	61%	59%	44%	63%	57%	51%	69%	69% f	54%	59%	60%	61%	62%	60%
Reduced access to European markets	277	248	29	8	32	55	45	28	74	12	23	18	259	142	135
	58%	58%	57%	46%	50%	54%	69% dgi	49%	67% dgi	41%	66% i	39%	60% k	59%	57%
The loss of international investment in the	269	237	32	7	34	52	39	28	64	24	22	22	247	150	119
UK	56%	55%	62%	42%	53%	50%	60%	50%	58%	79% degh	63%	46%	57%	62% n	50%
Short-term uncertainty about the UK's	232	208	23	6	37	53	33	32	44	16	10	27	204	101	131
relationships with other countries	48%	49%	45%	36%	58% hj	52% j	52% j	55% j	40%	53% j	29%	58%	47%	41%	55% m
Difficulties recruiting the labour and skills	204	180	24	6	23	51	25	23	41	19	18	14	190	111	93
the UK requires	42%	42%	47%	35%	35%	50%	38%		37%	63% dfgh	50%	30%	44%	46%	
Reduced ability to travel to European	127	114	14	8	21	25	20	15	26	3	10	21	107	63	65
countries	27%	27%	26%	50%	32% i	24%	31% i	25%	24%	10%	29% i	44%	25%	26%	27%

Prepared by ComRes Ltd

Columns Tested: a,b - c,d,e,f,g,h,i,j - k,l - m,n



LCCI - London Tomorrow 2019 – Wave 3 Q2B\_TOP 3. However you voted in the June 2016 referendum, what, if anything, do you see as the biggest potential <u>risks</u> Brexit could <u>have</u> for <u>London</u>?

## NET: TOP 3 POTENTIAL RISKS SUMMARY Base: All business leaders excl. don't know

	Г	BUSINES	S SIZE				INDU	STRY				MANUFACTURIN	G/SERVICES	LOCA	ATION
	Total	0-9	10+	Agriculture, forestry & fishing / production	Construction / property	Motor trades / wholesale / retail / transport & storage / accommodation & food services	Information & communication	Finance & insurance / business administration and support	Professional, scientific & technical	Public administration and defence / education / health	Arts, entertainment, recreation and other services	Manufacturing	Services	Inner London	Outer London
Significance Level: 95%		а	b	*c	d	e	f	g	h	i	j	k	I	m	n
Unweighted Total	481	329	152	16	69	105	41	63	90	36	61	53	428	264	217
Weighted Total	480 100%	429 100%	52 100%	17 100%	64 100%	102 100%	65 100%	57 100%	110 100%	30 100%	35 100%	47 100%	433 100%	243 100%	237 100%
Other	12 3%	12 3%	* 1%	-	3 4%	3 3%	-	3 5%	3 3%	-	1 4%	3 6%	10 2%	4 2%	8 3%

Columns Tested: a,b - c,d,e,f,g,h,i,j - k,l - m,n





LCCI - London Tomorrow 2019 – Wave 3 Q2B\_NOT TOP 3. However you voted in the June 2016 referendum, what, if anything, do you see as the biggest potential <u>risks</u> Brexit could <u>have</u> for <u>London</u>?

## NET: NOT TOP 3 POTENTIAL RISKS SUMMARY Base: All business leaders excl. don't know

		BUSINE	SS SIZE				INDU	STRY				MANUFACTURIN	G/SERVICES	LOCA	TION
	Total	0-9	10+	Agriculture, forestry & fishing / production	Construction /	Motor trades / wholesale / retail / transport & storage / accommodation & food services	Information & communication	Finance & insurance / business administration and support	Professional, scientific & technical	Public administration and defence / education / health	Arts, entertainment, recreation and other services	Manufacturing	Services	Inner London	Outer London
Significance Level: 95%		а	b	*c	d	e	f	g	h	i	j	k	I	m	n
Unweighted Total	481	329	152	16	69	105	41	63	90	36	61	53	428	264	217
Weighted Total	480 100%	429 100%	52 100%	17 100%	64 100%	102 100%	65 100%	57 100%	110 100%	30 100%	35 100%	47 100%	433 100%	243 100%	237 100%
Reduced ability to travel to European countries	353 73%	315 73%	38 74%	8 50%	44 68%	78 76%	45 69%	43 75%	84 76%	27 90% dfj	25 71%	27 56%	326 75% k	180 74%	173 73%
Difficulties recruiting the labour and skills the UK requires	276 58%	249 58%	28 53%	11 65%	42 65% i	52 50%	40 62% i	34 59% i	69 63% i	11 37%	18 50%	33 70%	243 56%	132 54%	144 61%
Short-term uncertainty about the UK's relationships with other countries	249 52%	220 51%	28 55%	11 64%	27 42%	49 48%	31 48%	26 45%	66 60% d	14 47%	25 71% defgi	20 42%	229 53%	142 59% n	106 45%
The loss of international investment in the UK	211 44%	191 45%	20 38%	10 58%	30 47% i	51 50% i	26 40%	29 50% i	46 42% i	6 21%	13 37%	25 54%	186 43%	93 38%	118 50% m
Reduced access to European markets	203 42%	181 42%	22 43%	9 54%	32 50% fh	47 46%	20 31%	29 51% fh	36 33%	18 59% fhj	12 34%	29 61% I	174 40%	101 41%	102 43%
Increased costs of trading with European countries	189 39%	168 39%	21 41%	9 56%	24 37%	44 43%	32 49% h	18 31%	34 31%	14 46%	15 41%	19 40%	170 39%	93 38%	96 40%

Columns Tested: a,b - c,d,e,f,g,h,i,j - k,l - m,n



Online fieldwork: 11th - 20th March 2019

Table 45/1

LCCI - London Tomorrow 2019 – Wave 3 Q2B\_NOT TOP 3. However you voted in the June 2016 referendum, what, if anything, do you see as the biggest potential <u>risks</u> Brexit could <u>have</u> for <u>London</u>?

## NET: NOT TOP 3 POTENTIAL RISKS SUMMARY Base: All business leaders excl. don't know

		BUSINES	SS SIZE				INDUS	STRY				MANUFACTURIN	G/SERVICES	LOCA	TION
				Agriculture, forestry & fishing /	Construction /	Motor trades / wholesale / retail / transport & storage / accommodation	Information &	Finance & insurance / business administration	Professional, scientific &	Public administration and defence / education /	Arts, entertainment, recreation and			Inner	Outer
	Total	0-9	10+	production	property	& food services	communication	and support	technical	health	other services	Manufacturing	Services	London	London
Significance Level: 95%		а	b	*c	d	e	f	g	h	i	j	k	I	m	n
Unweighted Total	481	329	152	16	69	105	41	63	90	36	61	53	428	264	217
Weighted Total	480	429	52	17	64	102	65	57	110	30	35	47	433	243	237
-	100%	100%	100%	100%	100%	100%	100%	100%	100%	100%	100%	100%	100%	100%	100%
Other	468	417	51	17	62	100	65	55	107	30	34	45	423	239	229
	97%	97%	99%	100%	96%	97%	100%	95%	97%	100%	96%	94%	98%	98%	97%

Prepared by ComRes Ltd

Columns Tested: a,b - c,d,e,f,g,h,i,j - k,l - m,n





Table 45/2

LCCI - London Tomorrow 2019 – Wave 3 Q2Aa. However you voted in the June 2016 referendum, what, if anything, do you see as the biggest potential <u>risks</u> Brexit could <u>have</u> for <u>London</u>?

## Reduced access to European markets Base: All business leaders excl. don't know

			BUSINE	SS SIZE				INDU	STRY				MANUFACTURI	G/SERVICES	LOCA	TION
		Total	0-9	10+	Agriculture, forestry & fishing / production	Construction /	Motor trades / wholesale / retail / transport & storage / accommodation & food services	Information & communication	Finance & insurance / business administration and support	Professional, scientific & technical	Public administration and defence / education / health	Arts, entertainment, recreation and other services	Manufacturing	Services	Inner London	Outer London
Significance Level: 95%			а	b	*c	d	e	f	g	h	i	j	k	I	m	n
Unweighted Total		481	329	152	16	69	105	41	63	90	36	61	53	428	264	217
Weighted Total		480 100%	429 100%	52 100%	17 100%	64 100%	102 100%	65 100%	57 100%	110 100%	30 100%	35 100%	47 100%	433 100%	243 100%	237 100%
Biggest potential risk	(1)	99 21%	89 21%	10 19%	5 31%	12 18%	23 22%	18 28% h	14 24%	13 12%	5 16%	10 27% h	11 24%	88 20%	47 19%	52 22%
Second biggest potential risk	(2)	69 14%	61 14%	8 16%	1 3%	8 12%	10 10%	13 20%	5 9%	22 20% e	5 17%	5 15%	1 2%	68 16% k	28 11%	41 17%
Third biggest potential risk	(3)	109 23%	98 23%	11 22%	2 12%	13 20%	22 22%	14 21%	9 16%	38 35% degi	2 8%	9 24% i	6 13%	103 24%	68 28% n	42 18%
NETS																
Net: Top 3 potential risk		277 58%	248 58%	29 57%	8 46%	32 50%	55 54%	45 69% dgi	28 49%	74 67% dgi	12 41%	23 66% i	18 39%	259 60% k	142 59%	135 57%
Not top 3 potential risk		203 42%	181 42%	22 43%	9 54%	32 50% fh	47 46%	20 31%	29 51% fh	36 33%	18 59% fhj	12 34%	29 61% I	174 40%	101 41%	102 43%
Mean score		2.0	2.0	2.1	1.6	2.0	2.0	1.9	1.8	2.3 egj	1.8	1.9	1.7	2.1	2.1 n	1.9
Standard deviation Standard error		.87 .05	.87 .06	.87 .09	.94 .31	.89 .15	.91 .12	.85 .16	.91 .16	.77 .10	.77 .21	.90 .14	.96 .20	.86 .05	.89 .07	.83 .07

Columns Tested: a,b - c,d,e,f,g,h,i,j - k,l - m,n



Online fieldwork: 11th - 20th March 2019

LCCI - London Tomorrow 2019 – Wave 3 Q2Ab. However you voted in the June 2016 referendum, what, if anything, do you see as the biggest potential <u>risks</u> Brexit could <u>have</u> for <u>London</u>?

## Increased costs of trading with European countries Base: All business leaders excl. don't know

			BUSINE	SS SIZE				MANUFACTURIN	G/SERVICES	LOCA	TION					
		Total	0-9	10+	Agriculture, forestry & fishing / production	Construction /	Motor trades / wholesale / retail / transport & storage / accommodation & food services	Information & communication	Finance & insurance / business administration and support	Professional, scientific & technical	Public administration and defence / education / health	Arts, entertainment, recreation and other services	Manufacturing	Services	Inner London	Outer London
Significance Level: 95%		- Otdi	a	b	*C	d	e	f	g	h	i	j	k	I	m	n
Unweighted Total		481	329	152	16	69	105	41	63	90	36	61	53	428	264	217
Weighted Total		480 100%	429 100%	52 100%	17 100%	64 100%	102 100%	65 100%	57 100%	110 100%	30 100%	35 100%	47 100%	433 100%	243 100%	237 100%
Biggest potential risk	(1)	60 12%	50 12%	10 19% a	* 1%	12 18% gh	14 13%	13 20% h	4 7%	8 7%	3 9%	7 21% gh	8 16%	52 12%	25 10%	35 15%
Second biggest potential risk	(2)	134 28%	121 28%	14 26%	3 21%	19 29%	26 26%	11 17%	23 40% fj	40 36% fj	6 21%	6 17%	14 30%	120 28%	73 30%	61 26%
Third biggest potential risk	(3)	97 20%	90 21%	7 14%	4 22%	11 16%	18 18%	9 14%	13 22%	29 26%	7 23%	7 21%	7 15%	90 21%	52 21%	45 19%
NETS																
Net: Top 3 potential risk		291 61%	261 61%	30 59%	7 44%	41 63%	58 57%	33 51%	39 69%	76 69% f	16 54%	21 59%	28 60%	263 61%	150 62%	141 60%
Not top 3 potential risk		189 39%	168 39%	21 41%	9 56%	24 37%	44 43%	32 49% h	18 31%	34 31%	14 46%	15 41%	19 40%	170 39%	93 38%	96 40%
Mean score		2.1	2.2 b	1.9	2.5	2.0	2.1	1.9	2.2	2.3 d	2.3	2.0	2.0	2.1	2.2	2.1
Standard deviation Standard error		.72 .04	.72 .05	.75 .08	.59 .21	.75 .12	.74 .09	.82 .18	.62 .10	.64 .08	.75 .18	.86 .14	.72 .13	.72 .04	.69 .05	.75 .07

Prepared by ComRes Ltd

Columns Tested: a,b - c,d,e,f,g,h,i,j - k,l - m,n



LCCI - London Tomorrow 2019 – Wave 3 Q2Ac. However you voted in the June 2016 referendum, what, if anything, do you see as the biggest potential <u>risks</u> Brexit could <u>have</u> for <u>London</u>?

## Reduced ability to travel to European countries Base: All business leaders excl. don't know

			BUSINE	SS SIZE					MANUFACTURIN	G/SERVICES	LOCA	TION				
		Total	0-9	10+	Agriculture, forestry & fishing / production	Construction /	Motor trades / wholesale / retail / transport & storage / accommodation & food services	Information & communication	Finance & insurance / business administration	Professional, scientific & technical	Public administration and defence / education / health	Arts, entertainment, recreation and other services	Manufacturing	Services	Inner London	Outer London
Significance Level: 95%		Total	0-9 a	10+ b	production *c	property	& lood services e	f	and support	h	i	i other services	Manufacturing	Services	London	n
			-			ŭ		·				,				
Unweighted Total		481	329	152	16	69	105	41	63	90	36	61	53	428	264	217
Weighted Total		480 100%	429 100%	52 100%	17 100%	64 100%	102 100%	65 100%	57 100%	110 100%	30 100%	35 100%	47 100%	433 100%	243 100%	237 100%
Biggest potential risk	(1)	31 7%	28 7%	3 6%	-	5 8%	6 5%	5 7%	6 11%	7 7%	1 5%	1 2%	3 6%	29 7%	14 6%	18 7%
Second biggest potential risk	(2)	60 12%	53 12%	6 12%	5 30%	9 15% q	13 13% g	13 20% gi	2 3%	10 9%	1 5%	6 16% q	11 23%	49 11%	34 14%	26 11%
Third biggest potential risk	(3)	36 8%	32 8%	4 8%	3 20%	6 9%	6 6%	2 3%	6 11%	8 8%	* 1%	4	7 15% I	29 7%	15 6%	21 9%
NETS																
Net: Top 3 potential risk		127 27%	114 27%	14 26%	8 50%	21 32% i	25 24%	20 31% i	15 25%	26 24%	3 10%	10 29% i	21 44% I	107 25%	63 26%	65 27%
Not top 3 potential risk		353 73%	315 73%	38 74%	8 50%	44 68%	78 76%	45 69%	43 75%	84 76%	27 90% dfj	25 71%	27 56%	326 75% k	180 74%	173 73%
Mean score Standard deviation Standard error		2.0 .73 .06	2.0 .73 .08	2.1 .75 .11	2.4 .52 .20	2.0 .76 .17	2.0 .71 .13	1.9 .59 .17	2.0 .97 .23	2.0 .79 .17	1.6 .77 .31	2.3 .63 .15	2.2 .67 .15	2.0 .74 .07	2.0 .69 .08	2.1 .78 .10

Columns Tested: a,b - c,d,e,f,g,h,i,j - k,l - m,n



Table 48/1

LCCI - London Tomorrow 2019 – Wave 3 Q2Ad. However you voted in the June 2016 referendum, what, if anything, do you see as the biggest potential <u>risks</u> Brexit could <u>have</u> for <u>London</u>?

## Short-term uncertainty about the UK's relationships with other countries Base: All business leaders excl. don't know

			BUSINE	SS SIZE					MANUFACTURI	NG/SERVICES	LOCA	TION				
		Total	0-9	10+	Agriculture, forestry & fishing / production	Construction / property	Motor trades / wholesale / retail / transport & storage / accommodation & food services	Information & communication	Finance & insurance / business administration and support	Professional, scientific & technical	Public administration and defence / education / health	Arts, entertainment, recreation and other services	Manufacturing	Services	Inner London	Outer London
Significance Level: 95%			а	b	*c	d	е	f	g	h	i	j	k	I	m	n
Unweighted Total		481	329	152	16	69	105	41	63	90	36	61	53	428	264	217
Weighted Total		480 100%	429 100%	52 100%	17 100%	64 100%	102 100%	65 100%	57 100%	110 100%	30 100%	35 100%	47 100%	433 100%	243 100%	237 100%
Biggest potential risk	(1)	118 25%	108 25%	10 18%	5 31%	14 22%	24 23%	13 21%	15 26%	33 30% j	9 31% j	5 14%	9 20%	108 25%	52 21%	66 28%
Second biggest potential risk	(2)	68 14%	63 15%	5 9%	1 6%	11 17% h	23 23% hj	11 16%	8 15%	7 7%	3 10%	3 9%	7 15%	60 14%	25 10%	42 18% m
Third biggest potential risk	(3)	46 10%	37 9%	9 18% a	-	12 19% ehj	6 6%	9 15% h	8 15% h	4 4%	3 12%	2 7%	11 23% I	35 8%	23 10%	23 10%
NETS																
Net: Top 3 potential risk		232 48%	208 49%	23 45%	6 36%	37 58% hj	53 52% j	33 52% j	32 55% j	44 40%	16 53% j	10 29%	27 58%	204 47%	101 41%	131 55% m
Not top 3 potential risk		249 52%	220 51%	28 55%	11 64%	27 42%	49 48%	31 48%	26 45%	66 60% d	14 47%	25 71% defgi	20 42%	229 53%	142 59% n	106 45%
Mean score		1.7	1.7	2.0 a	1.2	2.0 h	1.7 h	1.9	1.8 h	1.4	1.6	1.8	2.0	1.6	1.7	1.7
Standard deviation Standard error		.78 .05	.76 .06	.91 .11	.40 .18	.85 .13	.68 .10	.83 .19	.85 .14	.65 .11	.85 .19	.83 .19	.87 .16	.76 .06	.82 .08	.76 .07

Columns Tested: a,b - c,d,e,f,g,h,i,j - k,l - m,n



Table 49/1

LCCI - London Tomorrow 2019 – Wave 3 Q2Ae. However you voted in the June 2016 referendum, what, if anything, do you see as the biggest potential <u>risks</u> Brexit could <u>have</u> for <u>London</u>?

## Difficulties recruiting the labour and skills the UK requires Base: All business leaders excl. don't know

			BUSINE	SS SIZE					MANUFACTURIN	G/SERVICES	LOCA	TION				
		Total	0-9	10+	Agriculture, forestry & fishing / production	Construction /	Motor trades / wholesale / retail / transport & storage / accommodation & food services	Information & communication	Finance & insurance / business administration and support	Professional, scientific & technical	Public administration and defence / education / health	Arts, entertainment, recreation and other services	Manufacturing	Services	Inner London	Outer London
Significance Level: 95%			а	b	*c	d	e	f	g	h	i	j	k	I	m	n
Unweighted Total		481	329	152	16	69	105	41	63	90	36	61	53	428	264	217
Weighted Total		480 100%	429 100%	52 100%	17 100%	64 100%	102 100%	65 100%	57 100%	110 100%	30 100%	35 100%	47 100%	433 100%	243 100%	237 100%
Biggest potential risk	(1)	49 10%	41 10%	8 16%	1 6%	7 11% f	10 9%	*	7 12% f	16 14% f	6 19% f	4 11% f	6 13%	43 10%	30 12%	19 8%
Second biggest potential risk	(2)	53 11%	47 11%	6 11%	3 20%	6 9%	13 12%	7 11%	6 11%	8 8%	4 14%	6 16%	5 11%	48 11%	34 14% n	19 8%
Third biggest potential risk	(3)	102 21%	91 21%	10 20%	2 10%	10 16%	29 28% h	17 27%	10 18%	16 15%	9 30%	8 22%	3 5%	99 23% k	47 19%	55 23%
NETS																
Net: Top 3 potential risk		204 42%	180 42%	24 47%	6 35%	23 35%	51 50%	25 38%	23 41%	41 37%	19 63% dfgh	18 50%	14 30%	190 44%	111 46%	93 39%
Not top 3 potential risk		276 58%	249 58%	28 53%	11 65%	42 65% i	52 50%	40 62% i	34 59% i	69 63% i	11 37%	18 50%	33 70%	243 56%	132 54%	144 61%
Mean score		2.3	2.3	2.1	2.1	2.2	2.4	2.7	2.2	2.0	2.2	2.2	1.7	2.3	2.1	2.4 m
Standard deviation Standard error		.82 .06	.82 .07	.89 .10	.71 .32	.87 .17	.79 .11	.50 .12	.86 .17	.90 .15	.88 .18	.82 .15	.77 .19	.82 .06	.82 .07	.81 .09

Columns Tested: a,b - c,d,e,f,g,h,i,j - k,l - m,n



Online fieldwork: 11th - 20th March 2019

Prepared by ComRes Ltd

 LCCI - London Tomorrow 2019 – Wave 3

 Q2Af. However you voted in the June 2016 referendum, what, if anything, do you see as the biggest potential risks Brexit could have for London?

## The loss of international investment in the UK Base: All business leaders excl. don't know

			BUSINE	SS SIZE					MANUFACTURI	G/SERVICES	LOCA	TION				
		Total	0-9	10+	Agriculture, forestry & fishing / production	Construction / property	Motor trades / wholesale / retail / transport & storage / accommodation & food services	Information & communication	Finance & insurance / business administration and support	Professional, scientific & technical	Public administration and defence / education / health	Arts, entertainment, recreation and other services	Manufacturing	Services	Inner London	Outer London
Significance Level: 95%			а	b	*c	d	е	f	g	h	i	j	k	I	m	n
Unweighted Total		481	329	152	16	69	105	41	63	90	36	61	53	428	264	217
Weighted Total		480 100%	429 100%	52 100%	17 100%	64 100%	102 100%	65 100%	57 100%	110 100%	30 100%	35 100%	47 100%	433 100%	243 100%	237 100%
Biggest potential risk	(1)	116 24%	105 24%	11 21%	5 32%	15 23%	24 23%	16 24%	10 18%	32 29%	6 20%	7 21%	10 22%	105 24%	73 30% n	43 18%
Second biggest potential risk	(2)	85 18%	73 17%	12 24%	* 2%	11 17%	13 13%	10 15%	12 20%	20 18%	10 33% e	10 27% e	6 12%	79 18%	46 19%	39 17%
Third biggest potential risk	(3)	69 14%	60 14%	9 17%	1 8%	8 13%	15 14%	13 20%	6 11%	11 10%	8 27% gh	6 16%	6 13%	62 14%	32 13%	37 15%
NETS																
Net: Top 3 potential risk		269 56%	237 55%	32 62%	7 42%	34 53%	52 50%	39 60%	28 50%	64 58%	24 79% degh	22 63%	22 46%	247 57%	150 62% n	119 50%
Not top 3 potential risk		211 44%	191 45%	20 38%	10 58%	30 47% i	51 50% i	26 40%	29 50% i	46 42% i	6 21%	13 37%	25 54%	186 43%	93 38%	118 50% m
Mean score		1.8	1.8	1.9	1.4	1.8	1.8	1.9	1.9	1.7	2.1	1.9	1.8	1.8	1.7	1.9 m
Standard deviation Standard error		.81 .05	.81 .06	.79 .08	.85 .28	.81 .13	.85 .12	.87 .17	.77 .14	.77 .10	.78 .15	.77 .13	.86 .16	.81 .05	.79 .06	.82 .08

Columns Tested: a,b - c,d,e,f,g,h,i,j - k,l - m,n



Online fieldwork: 11th - 20th March 2019

Table 51/1

LCCI - London Tomorrow 2019 – Wave 3 Q2Ag. However you voted in the June 2016 referendum, what, if anything, do you see as the biggest potential <u>risks</u> Brexit could <u>have</u> for <u>London</u>?

### Other

Base: All business leaders excl. don't know

			BUSINE	SS SIZE					MANUFACTURIN	G/SERVICES	LOCA	TION				
		Total	0-9	10+	Agriculture, forestry & fishing / production	Construction / property	Motor trades / wholesale / retail / transport & storage / accommodation & food services	Information & communication	Finance & insurance / business administration and support	Professional, scientific & technical	Public administration and defence / education / health	Arts, entertainment, recreation and other services	Manufacturing	Services	Inner London	Outer London
Significance Level: 95%			a	b	*c	d	e	f	g	h	i	j	k		m	n
Unweighted Total		481	329	152	16	69	105	41	63	90	36	61	53	428	264	217
Weighted Total		480 100%	429 100%	52 100%	17 100%	64 100%	102 100%	65 100%	57 100%	110 100%	30 100%	35 100%	47 100%	433 100%	243 100%	237 100%
Biggest potential risk	(1)	7 1%	7 2%	* 1%	-	-	3 3%	-	1 3%	1 1%	-	1 4%	-	7 2%	3 1%	4 2%
Second biggest potential risk	(2)	-	-	-	-	-	-	-	-	-	-	-	-	-	-	-
Third biggest potential risk	(3)	5 1%	5 1%		-	3 4% e	-	-	1 2%	1 1%	-	-	3 6% I	3 1%	1 1%	4 2%
NETS																
Net: Top 3 potential risk		12 3%	12 3%	* 1%	-	3 4%	3 3%		3 5%	3 3%	-	1 4%	3 6%	10 2%	4 2%	8 3%
Not top 3 potential risk		468 97%	417 97%	51 99%	17 100%	62 96%	100 97%	65 100%	55 95%	107 97%	30 100%	34 96%	45 94%	423 98%	239 98%	229 97%
Mean score Standard deviation Standard error		1.9 1.03 .31	1.9 1.04 .33	1.0 - -		3.0	1.0 - -	-	1.9 1.27 .73	2.0 1.24 .87	- -	1.0 - -	3.0 - -	1.5 .94 .31	1.7 1.08 .54	2.0 1.07 .40

Columns Tested: a,b - c,d,e,f,g,h,i,j - k,l - m,n



**LCCI - London Tomorrow 2019 – Wave 3** Q3A\_SUM. After the UK leaves the European Union, which of the following do you think should be the priorities for <u>London</u>?

## SUMMARY TABLE Base: All business leaders

							NETS	
	Total	Highest priority	Second highest priority	Third highest priority	Don't know	Top 3 priorities	Not top 3 priority	Mean
Tackling knife crime	502	166	113	79	20	358	124	1.8
	100%	33%	22%	16%	4%	71%	25%	
Building more homes	502	120	115	93	20	328	154	1.9
	100%	24%	23%	19%	4%	65%	31%	
Upskilling London's workforce	502	81	102	117	20	300	182	2.1
	100%	16%	20%	23%	4%	60%	36%	
Building Crossrail 2	502	24	67	79	20	171	311	2.3
	100%	5%	13%	16%	4%	34%	62%	
Building a third runway at Heathrow	502	67	45	42	20	154	328	1.8
	100%	13%	9%	8%	4%	31%	65%	
Building a second runway at Gatwick	502	24	32	52	20	108	374	2.3
	100%	5%	6%	10%	4%	21%	75%	

**LCCI - London Tomorrow 2019 – Wave 3** Q3A\_1. After the UK leaves the European Union, which of the following do you think should be the priorities for <u>London</u>?

## Highest priority Base: All business leaders

	Γ	BUSINE	SS SIZE				INDU	STRY				MANUFACTURIN	G/SERVICES	LOCA	TION
	Total	0-9	10+	Agriculture, forestry & fishing / production	Construction /	Motor trades / wholesale / retail / transport & storage / accommodation & food services	Information & communication	Finance & insurance / business administration and support	Professional, scientific & technical	Public administration and defence / education / health	Arts, entertainment, recreation and other services	Manufacturing	Services	Inner London	Outer London
Significance Level: 95%		а	b	*c	d	e	f	g	h	i	j	k	I	m	n
Unweighted Total	502	345	157	17	73	107	42	63	99	36	65	54	448	278	224
Weighted Total	502 100%	450 100%	52 100%	18 100%	70 100%	104 100%	67 100%	57 100%	119 100%	30 100%	38 100%	49 100%	453 100%	256 100%	246 100%
Tackling knife crime	166 33%	147 33%	18 35%	4 23%	30 43% h	43 41% h	21 31%	18 32%	28 23%	7 24%	15 40% h	21 43%	144 32%	77 30%	89 36%
Building more homes	120 24%	105 23%	15 29%	6 31%	10 15%	25 24%	17 26%	15 26%	28 24%	9 31% d	10 28%	9 19%	111 25%	62 24%	59 24%
Upskilling London's workforce	81 16%	73 16%	8 15%	4 20%	13 18%	16 15%	11 16%	7 12%	19 16%	7 24%	5 13%	10 20%	71 16%	51 20% n	30 12%
Building a third runway at Heathrow	67 13%	62 14%	5 10%	3 18%	6 9%	9 9%	7 10%	5 9%	29 24% defgj	4 13%	4 10%	4 9%	63 14%	33 13%	34 14%
Building Crossrail 2	24 5%	22 5%	3 5%	2 9%	1 1%	3 3%	2 3%	5 9% d	10 9% d	1 4%	1 2%	2 5%	22 5%	10 4%	15 6%
Building a second runway at Gatwick	24 5%	22 5%	2 4%	-	3 5%	7 7% j	7 10% hj	3 6% j	2 1%	1 4%	-	1 1%	23 5%	13 5%	10 4%
Don't know	20 4%	19 4%	1 2%	-	7 10% eh	1 1%	3 4%	4 6%	3 3%	-	3 8% e	1 3%	19 4%	10 4%	10 4%

Columns Tested: a,b - c,d,e,f,g,h,i,j - k,l - m,n



Online fieldwork: 11th - 20th March 2019

Table 54/1

**LCCI - London Tomorrow 2019 – Wave 3** Q3A\_2. After the UK leaves the European Union, which of the following do you think should be the priorities for <u>London</u>?

## Second highest priority Base: All business leaders

		BUSINE	SS SIZE				INDU	STRY				MANUFACTURIN	G/SERVICES	LOCA	TION
	Total	0-9	10+	Agriculture, forestry & fishing / production	Construction /	Motor trades / wholesale / retail / transport & storage / accommodation & food services	Information & communication	Finance & insurance / business administration and support	Professional, scientific & technical	Public administration and defence / education / health	Arts, entertainment, recreation and other services	Manufacturing	Services	Inner London	Outer London
Significance Level: 95%		а	b	*c	d	e	f	g	h	i	j	k	L	m	n
Unweighted Total	502	345	157	17	73	107	42	63	99	36	65	54	448	278	224
Weighted Total	502 100%	450 100%	52 100%	18 100%	70 100%	104 100%	67 100%	57 100%	119 100%	30 100%	38 100%	49 100%	453 100%	256 100%	246 100%
Building more homes	115 23%	101 22%	13 26%	2 11%	17 25%	24 23%	13 20%	11 20%	28 24%	8 27%	10 27%	8 17%	106 23%	58 23%	56 23%
Tackling knife crime	113 22%	102 23%	11 22%	6 33%	9 13%	22 21%	17 25%	14 24%	25 21%	10 32% d	10 27% d	8 17%	104 23%	55 22%	57 23%
Upskilling London's workforce	102 20%	90 20%	12 23%	2 11%	21 30% gh	20 19%	17 25%	8 14%	20 17%	7 22%	8 23%	14 28%	88 20%	54 21%	48 20%
Building Crossrail 2	67 13%	61 13%	7 13%	3 17%	12 17%	10 10%	11 16%	4 8%	20 16%	4 14%	4 10%	8 16%	59 13%	40 16%	27 11%
Building a third runway at Heathrow	45 9%	41 9%	5 9%	3 18%	4 5%	18 18% dfhij	2 3%	12 21% dfhij	5 5%	-	1 2%	7 14%	39 9%	23 9%	22 9%
Building a second runway at Gatwick	32 6%	30 7%	2 4%	2 10%	* 1%	6 6%	4 7%	4 6%	14 11% d	1 4%	1 4%	2 5%	30 7%	10 4%	22 9% m
Don't know	20 4%	19 4%	1 2%	-	7 10% eh	1 1%	3 4%	4 6%	3 3%	-	3 8% e	1 3%	19 4%	10 4%	10 4%
None of the above	7 1%	7 2%	* 1%	-	-	2 2%	-	1 2%	4 4%	-	-	-	7 2%	5 2%	3 1%

Columns Tested: a,b - c,d,e,f,g,h,i,j - k,l - m,n



-Page 74

**LCCI - London Tomorrow 2019 – Wave 3** Q3A\_3. After the UK leaves the European Union, which of the following do you think should be the priorities for <u>London</u>?

## Third highest priority Base: All business leaders

		BUSINE	SS SIZE				INDU	STRY				MANUFACTURIN	G/SERVICES	LOCA	TION
	Total	0-9	10+	Agriculture, forestry & fishing / production	Construction / property	Motor trades / wholesale / retail / transport & storage / accommodation & food services	Information & communication	Finance & insurance / business administration and support	Professional, scientific & technical	Public administration and defence / education / health	Arts, entertainment, recreation and other services	Manufacturing	Services	Inner London	Outer London
Significance Level: 95%		а	b	*c	d	е	f	g	h	i	j	k	I	m	n
Unweighted Total	502	345	157	17	73	107	42	63	99	36	65	54	448	278	224
Weighted Total	502 100%	450 100%	52 100%	18 100%	70 100%	104 100%	67 100%	57 100%	119 100%	30 100%	38 100%	49 100%	453 100%	256 100%	246 100%
Upskilling London's workforce	117 23%	105 23%	12 24%	3 14%	15 21%	21 20%	24 35% h	14 25%	22 19%	7 23%	12 31%	7 13%	110 24%	50 19%	67 27% m
Building more homes	93 19%	83 18%	10 20%	4 23%	20 29% fgi	21 20%	7 11%	7 13%	19 16%	3 10%	11 30% fghi	13 26%	80 18%	47 18%	46 19%
Building Crossrail 2	79 16%	72 16%	7 14%	3 17%	8 11%	12 11%	9 13%	10 17%	29 24% dej	5 17%	4 11%	9 19%	70 15%	42 16%	38 15%
Tackling knife crime	79 16%	73 16%	7 13%	6 32%	4 6%	20 20% d	11 16%	6 11%	17 14%	10 33% dghj	5 13%	8 17%	71 16%	50 20% n	29 12%
Building a second runway at Gatwick	52 10%	44 10%	7 14%	2 9%	9 13% j	13 12% j	7 10%	6 10%	12 10%	4 13% j	1 3%	4 8%	48 11%	24 9%	28 11%
Building a third runway at Heathrow	42 8%	36 8%	6 11%	1 5%	7 10%	11 11%	3 4%	8 15% j	8 7%	1 4%	2 4%	7 13%	35 8%	24 10%	17 7%
Don't know	20 4%	19 4%	1 2%	-	7 10% eh	1 1%	3 4%	4 6%	3 3%	:	3 8% e	1 3%	19 4%	10 4%	10 4%
None of the above	19 4%	18 4%	2 3%	-	-	4 4%	4 6% dj	2 4%	8 7% dj	* 1%	-	-	19 4%	9 3%	11 4%

Columns Tested: a,b - c,d,e,f,g,h,i,j - k,l - m,n

COMRE

Table 56/1

LCCI - London Tomorrow 2019 – Wave 3 Q3A\_TOP 3. After the UK leaves the European Union, which of the following do you think should be the priorities for London?

## NET: TOP 3 PRIORITIES SUMMARY Base: All business leaders

		BUSINE	SS SIZE				INDU	STRY				MANUFACTURIN	G/SERVICES	LOCA	TION
	Total	0-9	10+	Agriculture, forestry & fishing / production	Construction /	Motor trades / wholesale / retail / transport & storage / accommodation & food services	Information & communication	Finance & insurance / business administration and support	Professional, scientific & technical	Public administration and defence / education / health	Arts, entertainment, recreation and other services	Manufacturing	Services	Inner London	Outer London
Significance Level: 95%		а	b	*c	d	e	f	g	h	i	j	k	1	m	n
Unweighted Total	502	345	157	17	73	107	42	63	99	36	65	54	448	278	224
Weighted Total	502 100%	450 100%	52 100%	18 100%	70 100%	104 100%	67 100%	57 100%	119 100%	30 100%	38 100%	49 100%	453 100%	256 100%	246 100%
Tackling knife crime	358 71%	322 71%	36 69%	16 88%	44 62%	86 82% dgh	48 72%	38 67%	70 58%	26 89% dgh	30 80% dh	38 77%	320 71%	183 71%	175 71%
Building more homes	328 65%	289 64%	39 74% a	12 65%	47 68%	70 67%	38 57%	33 58%	76 64%	20 68%	32 85% defgh	30 62%	298 66%	167 65%	161 65%
Upskilling London's workforce	300 60%	268 60%	32 62%	8 44%	48 69% gh	57 55%	51 76% egh	29 51%	62 52%	20 69%	25 67%	30 62%	270 60%	155 61%	145 59%
Building Crossrail 2	171 34%	154 34%	17 32%	8 43%	20 29%	25 24%	22 32%	19 33%	59 49% degj	10 35%	9 23%	20 40%	151 33%	92 36%	79 32%
Building a third runway at Heathrow	154 31%	139 31%	16 30%	7 41%	17 25%	39 37% fij	12 18%	25 44% dfij	43 36% fij	5 17%	6 16%	18 36%	136 30%	81 32%	73 30%
Building a second runway at Gatwick	108 21%	96 21%	11 22%	3 18%	13 18% j	26 25% j	18 27% j	13 22% j	27 23% j	6 21% j	2 6%	7 13%	101 22%	47 18%	60 25%
Don't know	20 4%	19 4%	1 2%	-	7 10% eh	1 1%	3 4%	4 6%	3 3%	-	3 8% e	1 3%	19 4%	10 4%	10 4%



LCCI - London Tomorrow 2019 – Wave 3 Q3A\_NOT TOP 3. After the UK leaves the European Union, which of the following do you think should be the priorities for London?

## NET: NOT TOP 3 PRIORITIES SUMMARY Base: All business leaders

	]	BUSINE	SS SIZE				INDU	STRY				MANUFACTURIN	IG/SERVICES	LOCA	TION
	Total	0-9	10+	Agriculture, forestry & fishing / production	Construction /	Motor trades / wholesale / retail / transport & storage / accommodation & food services	Information & communication	Finance & insurance / business administration and support	Professional, scientific & technical	Public administration and defence / education / health	Arts, entertainment, recreation and other services	Manufacturing	Services	Inner London	Outer London
Significance Level: 95%		a	b	*c	d	e	f	g	h	i	j	k	I	m	n
Unweighted Total	502	345	157	17	73	107	42	63	99	36	65	54	448	278	224
Weighted Total	502 100%	450 100%	52 100%	18 100%	70 100%	104 100%	67 100%	57 100%	119 100%	30 100%	38 100%	49 100%	453 100%	256 100%	246 100%
Building a second runway at Gatwick	374 75%	335 74%	40 76%	15 82%	50 72%	77 74%	46 69%	41 71%	89 75%	23 79%	32 86% dfg	41 84%	333 74%	199 78%	175 71%
Building a third runway at Heathrow	328 65%	292 65%	35 68%	11 59%	46 66%	64 61%	52 79% eg	28 50%	73 61%	25 83% egh	29 77% egh	30 61%	298 66%	165 64%	163 66%
Building Crossrail 2	311 62%	276 61%	34 66%	10 57%	43 61%	78 75% gh	43 64%	35 60%	57 48%	19 65%	26 69% h	28 57%	283 62%	154 60%	157 64%
Upskilling London's workforce	182 36%	163 36%	19 36%	10 56%	15 21%	46 44% dfj	13 20%	25 43% dfj	54 46% dfj	9 31%	10 25%	17 35%	164 36%	91 35%	91 37%
Building more homes	154 31%	142 31%	12 23%	6 35%	16 22% j	33 31% j	26 39% j	21 36% j	40 34% j	9 32% j	3 7%	17 35%	137 30%	79 31%	75 30%
Tackling knife crime	124 25%	109 24%	15 29%	2 12%	19 28% j	17 16%	16 24%	15 27% j	46 39% eij	3 11%	5 12%	10 20%	114 25%	64 25%	61 25%
Don't know	20 4%	19 4%	1 2%	-	7 10% eh	1 1%	3 4%	4 6%	3 3%	-	3 8% e	1 3%	19 4%	10 4%	10 4%

Columns Tested: a,b - c,d,e,f,g,h,i,j - k,l - m,n



Online fieldwork: 11th - 20th March 2019

Table 58/1

-Page 77

**LCCI - London Tomorrow 2019 – Wave 3** Q3Aa. After the UK leaves the European Union, which of the following do you think should be the priorities for <u>London</u>?

## Building more homes Base: All business leaders

		BUSINES	SS SIZE				INDU	STRY				MANUFACTURIN	G/SERVICES	LOCA	TION
	Total	0-9	10+	Agriculture, forestry & fishing / production	Construction / property	Motor trades / wholesale / retail / transport & storage / accommodation & food services	Information & communication	Finance & insurance / business administration and support	Professional, scientific & technical	Public administration and defence / education / health	Arts, entertainment, recreation and other services	Manufacturing	Services	Inner London	Outer London
Significance Level: 95%		a	b	*c	d	e	f	g	h	i	j	k	I	m	n
Unweighted Total	502	345	157	17	73	107	42	63	99	36	65	54	448	278	224
Weighted Total	502 100%	450 100%	52 100%	18 100%	70 100%	104 100%	67 100%	57 100%	119 100%	30 100%	38 100%	49 100%	453 100%	256 100%	246 100%
Highest priority (1)	120 24%	105 23%	15 29%	6 31%	10 15%	25 24%	17 26%	15 26%	28 24%	9 31% d	10 28%	9 19%	111 25%	62 24%	59 24%
Second highest priority (2)	115 23%	101 22%	13 26%	2 11%	17 25%	24 23%	13 20%	11 20%	28 24%	8 27%	10 27%	8 17%	106 23%	58 23%	56 23%
Third highest priority (3)	93 19%	83 18%	10 20%	4 23%	20 29% fgi	21 20%	7 11%	7 13%	19 16%	3 10%	11 30% fghi	13 26%	80 18%	47 18%	46 19%
Don't know	20 4%	19 4%	1 2%	-	7 10% eh	1 1%	3 4%	4 6%	3 3%	-	3 8% e	1 3%	19 4%	10 4%	10 4%
NETS															
Net: Top 3 priorities	328 65%	289 64%	39 74% a	12 65%	47 68%	70 67%	38 57%	33 58%	76 64%	20 68%	32 85% defgh	30 62%	298 66%	167 65%	161 65%
Not top 3 priority	154 31%	142 31%	12 23%	6 35%	16 22% j	33 31% j	26 39% j	21 36% j	40 34% j	9 32% j	3 7%	17 35%	137 30%	79 31%	75 30%
Mean score	1.9	1.9	1.9	1.9	2.2 gh	2.0	1.7	1.8	1.9	1.7	2.0	2.1	1.9	1.9	1.9
Standard deviation Standard error	.80 .04	.80 .05	.81 .07	.94 .26	.78 .11	.81 .10	.77 .16	.79 .13	.79 .10	.72 .14	.84 .11	.85 .14	.80 .05	.80 .06	.81 .06

Columns Tested: a,b - c,d,e,f,g,h,i,j - k,l - m,n



Table 59/1

Q3Ab. After the UK leaves the European Union, which of the following do you think should be the priorities for London?

## Building a third runway at Heathrow Base: All business leaders

			BUSINE	SS SIZE				INDU	STRY				MANUFACTURIN	G/SERVICES	LOCA	TION
		Total	0-9	10+	Agriculture, forestry & fishing / production	Construction /	Motor trades / wholesale / retail / transport & storage / accommodation & food services	Information & communication	Finance & insurance / business administration and support	Professional, scientific & technical	Public administration and defence / education / health	Arts, entertainment, recreation and other services	Manufacturing	Services	Inner London	Outer London
Significance Level: 95%			а	b	*c	d	e	f	g	h	i	j	k	I	m	n
Unweighted Total		502	345	157	17	73	107	42	63	99	36	65	54	448	278	224
Weighted Total		502 100%	450 100%	52 100%	18 100%	70 100%	104 100%	67 100%	57 100%	119 100%	30 100%	38 100%	49 100%	453 100%	256 100%	246 100%
Highest priority	(1)	67 13%	62 14%	5 10%	3 18%	6 9%	9 9%	7 10%	5 9%	29 24% defgj	4 13%	4 10%	4 9%	63 14%	33 13%	34 14%
Second highest priority	(2)	45 9%	41 9%	5 9%	3 18%	4 5%	18 18% dfhij	2 3%	12 21% dfhij	5 5%	-	1 2%	7 14%	39 9%	23 9%	22 9%
Third highest priority	(3)	42 8%	36 8%	6 11%	1 5%	7 10%	11 11%	3 4%	8 15% j	8 7%	1 4%	2 4%	7 13%	35 8%	24 10%	17 7%
Don't know		20 4%	19 4%	1 2%	-	7 10% eh	1 1%	3 4%	4 6%	3 3%	-	3 8% e	1 3%	19 4%	10 4%	10 4%
NETS																
Net: Top 3 priorities		154 31%	139 31%	16 30%	7 41%	17 25%	39 37% fij	12 18%	25 44% dfij	43 36% fij	5 17%	6 16%	18 36%	136 30%	81 32%	73 30%
Not top 3 priority		328 65%	292 65%	35 68%	11 59%	46 66%	64 61%	52 79% eg	28 50%	73 61%	25 83% egh	29 77% egh	30 61%	298 66%	165 64%	163 66%
Mean score		1.8	1.8	2.0	1.7	2.0	2.1 h	1.7	2.1	1.5	1.4	1.7	2.1	1.8	1.9	1.8
Standard deviation Standard error		.83 .07	.82 .08	.86 .12	.72 .24	.91 .21	.74 .12	.88 .28	.73 .14	.81 .13	.92 .41	.96 .30	.79 .17	.83 .07	.84 .09	.81 .10

Columns Tested: a,b - c,d,e,f,g,h,i,j - k,l - m,n



Online fieldwork: 11th - 20th March 2019

-Page 79

Table 60/1

**LCCI - London Tomorrow 2019 – Wave 3** Q3Ac. After the UK leaves the European Union, which of the following do you think should be the priorities for <u>London</u>?

## Building Crossrail 2 Base: All business leaders

			BUSINE	SS SIZE				INDU	STRY				MANUFACTURIN	G/SERVICES	LOCA	TION
		Total	0-9	10+	Agriculture, forestry & fishing / production	Construction /	Motor trades / wholesale / retail / transport & storage / accommodation & food services	Information & communication	Finance & insurance / business administration and support	Professional, scientific & technical	Public administration and defence / education / health	Arts, entertainment, recreation and other services	Manufacturing	Services	Inner London	Outer London
Significance Level: 95%			а	b	*c	d	e	f	g	h	i	j	k	I	m	n
Unweighted Total		502	345	157	17	73	107	42	63	99	36	65	54	448	278	224
Weighted Total		502 100%	450 100%	52 100%	18 100%	70 100%	104 5 100%	67 100%	57 100%	119 100%	30 100%	38 100%	49 100%	453 100%	256 100%	246 100%
Highest priority	(1)	24 5%	22 5%	3 5%	2 9%	1 1%	3 5 3%	2 3%	5 9% d	10 9% d	1 4%	1 2%	2 5%	22 5%	10 4%	15 6%
Second highest priority	(2)	67 13%	61 13%	7 13%	3 17%	12 17%	10 5 10%	11 16%	4 8%	20 16%	4 14%	4 10%	8 16%	59 13%	40 16%	27 11%
Third highest priority	(3)	79 16%	72 16%	7 14%	3 17%	8 11%	12 5 11%	9 13%	10 17%	29 24% dej	5 17%	4 11%	9 19%	70 15%	42 16%	38 15%
Don't know		20 4%	19 4%	1 2%	-	7 10% eh	1 5 1%	3 4%	4 6%	3 3%	-	3 8% e	1 3%	19 4%	10 4%	10 4%
NETS																
Net: Top 3 priorities		171 34%	154 34%	17 32%	8 43%	20 29%	25 5 24%	22 32%	19 33%	59 49% degj	10 35%	9 23%	20 40%	151 33%	92 36%	79 32%
Not top 3 priority		311 62%	276 61%	34 66%	10 57%	43 61%	78 75% gh	43 64%	35 60%	57 48%	19 65%	26 69% h	28 57%	283 62%	154 60%	157 64%
Mean score Standard deviation Standard error		2.3 .71 .06	2.3 .71 .07	2.3 .74 .11	2.2 .80 .36	2.3 .57 .12	2.4 .69 .13	2.3 .65 .18	2.3 .86 .18	2.3 .76 .12	2.4 .71 .21	2.4 .67 .17	2.4 .70 .16	2.3 .71 .06	2.4 .67 .07	2.3 .76 .09

Columns Tested: a,b - c,d,e,f,g,h,i,j - k,l - m,n

-Page 80

Table 61/1

**LCCI - London Tomorrow 2019 – Wave 3** Q3Ad. After the UK leaves the European Union, which of the following do you think should be the priorities for <u>London</u>?

## Building a second runway at Gatwick Base: All business leaders

			BUSINES	SS SIZE				INDU	STRY				MANUFACTURIN	G/SERVICES	LOCA	TION
		Total	0-9	10+	Agriculture, forestry & fishing / production	Construction / property	Motor trades / wholesale / retail / transport & storage / accommodation & food services	Information & communication	Finance & insurance / business administration and support	Professional, scientific & technical	Public administration and defence / education / health	Arts, entertainment, recreation and other services	Manufacturing	Services	Inner London	Outer London
Significance Level: 95%		Total	a	b	*C	d	e	f	g	h	i	j	k		m	n
Unweighted Total		502	345	157	17	73	107	42	63	99	36	65	54	448	278	224
Weighted Total		502 100%	450 100%	52 100%	18 100%	70 100%	104 100%	67 100%	57 100%	119 100%	30 100%	38 100%	49 100%	453 100%	256 100%	246 100%
Highest priority	(1)	24 5%	22 5%	2 4%	-	3 5%	7 7% j	7 10% hj	3 6% j	2 1%	1 4%	-	1 1%	23 5%	13 5%	10 4%
Second highest priority	(2)	32 6%	30 7%	2 4%	2 10%	* 1%	6 6%	4 7%	4 6%	14 11% d	1 4%	1 4%	2 5%	30 7%	10 4%	22 9% m
Third highest priority	(3)	52 10%	44 10%	7 14%	2 9%	9 13% j	13 12% j	7 10%	6 10%	12 10%	4 13% j	1 3%	4 8%	48 11%	24 9%	28 11%
Don't know		20 4%	19 4%	1 2%	-	7 10% eh	1 1%	3 4%	4 6%	3 3%	-	3 8% e	1 3%	19 4%	10 4%	10 4%
NETS																
Net: Top 3 priorities		108 21%	96 21%	11 22%	3 18%	13 18% j	26 25% j	18 27% j	13 22% j	27 23% j	6 21% j	2 6%	7 13%	101 22%	47 18%	60 25%
Not top 3 priority		374 75%	335 74%	40 76%	15 82%	50 72%	77 74%	46 69%	41 71%	89 75%	23 79%	32 86% dfg	41 84%	333 74%	199 78%	175 71%
Mean score Standard deviation Standard error		2.3 .80 .08	2.2 .80 .10	2.5 .80 .13	2.5 .60 .35	2.4 .92 .24	2.2 .87 .17	2.0 .90 .26	2.2 .86 .22	2.4 .61 .13	2.4 .85 .30	2.4 .65 .33	2.5 .73 .22	2.2 .80 .08	2.2 .87 .12	2.3 .75 .10

Prepared by ComRes Ltd

**LCCI - London Tomorrow 2019 – Wave 3** Q3Ae. After the UK leaves the European Union, which of the following do you think should be the priorities for <u>London</u>?

## Tackling knife crime Base: All business leaders

			BUSINE	SS SIZE		INDUSTRY									LOCA	TION
		Total	0-9	10+	Agriculture, forestry & fishing / production	Construction / property	Motor trades / wholesale / retail / transport & storage / accommodation & food services	Information & communication	Finance & insurance / business administration and support	Professional, scientific & technical	Public administration and defence / education / health	Arts, entertainment, recreation and other services	Manufacturing	Services	Inner London	Outer London
Significance Level: 95%			a	b	*c	d	e	f	g	h	i	j	k	I	m	n
Unweighted Total		502	345	157	17	73	107	42	63	99	36	65	54	448	278	224
Weighted Total		502 100%	450 100%	52 100%	18 100%	70 100%	104 100%	67 100%	57 100%	119 100%	30 100%	38 100%	49 100%	453 100%	256 100%	246 100%
Highest priority	(1)	166 33%	147 33%	18 35%	4 23%	30 43% h	43 41% h	21 31%	18 32%	28 23%	7 24%	15 40% h	21 43%	144 32%	77 30%	89 36%
Second highest priority	(2)	113 22%	102 23%	11 22%	6 33%	9 13%	22 21%	17 25%	14 24%	25 21%	10 32% d	10 27% d	8 17%	104 23%	55 22%	57 23%
Third highest priority	(3)	79 16%	73 16%	7 13%	6 32%	4 6%	20 20% d	11 16%	6 11%	17 14%	10 33% dghj	5 13%	8 17%	71 16%	50 20% n	29 12%
Don't know		20 4%	19 4%	1 2%	-	7 10% eh	1 1%	3 4%	4 6%	3 3%	-	3 8% e	1 3%	19 4%	10 4%	10 4%
NETS																
Net: Top 3 priorities		358 71%	322 71%	36 69%	16 88%	44 62%	86 82% dgh	48 72%	38 67%	70 58%	26 89% dgh	30 80% dh	38 77%	320 71%	183 71%	175 71%
Not top 3 priority		124 25%	109 24%	15 29%	2 12%	19 28% j	17 16%	16 24%	15 27% j	46 39% eij	3 11%	5 12%	10 20%	114 25%	64 25%	61 25%
Mean score		1.8	1.8	1.7	2.1	1.4	1.7 d	1.8 d	1.7	1.8 d	2.1 degj	1.7	1.7	1.8	1.9 n	1.7
Standard deviation Standard error		.79 .04	.80 .05	.78 .08	.81 .22	.68 .10	.82 .09	.79 .14	.74 .12	.79 .10	.81 .14	.75 .10	.83 .14	.79 .04	.82 .06	.75 .06

Columns Tested: a,b - c,d,e,f,g,h,i,j - k,l - m,n



Online fieldwork: 11th - 20th March 2019

-Page 82

Table 63/1

Q3Af. After the UK leaves the European Union, which of the following do you think should be the priorities for London?

## Upskilling London's workforce Base: All business leaders

			BUSINE	SS SIZE				INDU	STRY				MANUFACTURIN	G/SERVICES	LOCA	TION
		Total	0-9	10+	Agriculture, forestry & fishing / production	Construction /	Motor trades / wholesale / retail / transport & storage / accommodation & food services	Information & communication	Finance & insurance / business administration and support	Professional, scientific & technical	Public administration and defence / education / health	Arts, entertainment, recreation and other services	Manufacturing	Services	Inner London	Outer London
Significance Level: 95%		Otdi	a	b	*c	d	e	f	g	h	i	j	k		m	n
Unweighted Total		502	345	157	17	73	107	42	63	99	36	65	54	448	278	224
Weighted Total		502 100%	450 100%	52 100%	18 100%	70 100%	104 100%	67 100%	57 100%	119 100%	30 100%	38 100%	49 100%	453 100%	256 100%	246 100%
Highest priority	(1)	81 16%	73 16%	8 15%	4 20%	13 18%	16 15%	11 16%	7 12%	19 16%	7 24%	5 13%	10 20%	71 16%	51 20% n	30 12%
Second highest priority	(2)	102 20%	90 20%	12 23%	2 11%	21 30% gh	20 19%	17 25%	8 14%	20 17%	7 22%	8 23%	14 28%	88 20%	54 21%	48 20%
Third highest priority	(3)	117 23%	105 23%	12 24%	3 14%	15 21%	21 20%	24 35% h	14 25%	22 19%	7 23%	12 31%	7 13%	110 24%	50 19%	67 27% m
Don't know		20 4%	19 4%	1 2%	-	7 10% eh	1 1%	3 4%	4 6%	3 3%	-	3 8% e	1 3%	19 4%	10 4%	10 4%
NETS																
Net: Top 3 priorities		300 60%	268 60%	32 62%	8 44%	48 69% gh	57 55%	51 76% egh	29 51%	62 52%	20 69%	25 67%	30 62%	270 60%	155 61%	145 59%
Not top 3 priority		182 36%	163 36%	19 36%	10 56%	15 21%	46 44% dfj	13 20%	25 43% dfj	54 46% dfj	9 31%	10 25%	17 35%	164 36%	91 35%	91 37%
Mean score		2.1	2.1	2.1	1.9	2.1	2.1	2.3	2.2	2.1	2.0	2.3	1.9	2.1	2.0	2.3 m
Standard deviation Standard error		.80 .05	.81 .06	.79 .08	.92 .33	.76 .11	.81 .11	.79 .15	.84 .15	.83 .12	.84 .17	.78 .12	.74 .13	.81 .05	.81 .06	.78 .07

Columns Tested: a,b - c,d,e,f,g,h,i,j - k,l - m,n



Online fieldwork: 11th - 20th March 2019

-Page 83

Table 64/1

**LCCI - London Tomorrow 2019 – Wave 3** Q3B\_SUM. After the UK leaves the European Union, which of the following do you think should be the priorities for <u>London</u>?

SUMMARY TABLE Base: All business leaders excl. don't know

							NETS	
	Total	Highest priority	Second highest priority	Third highest priority	Don't know	Top 3 priorities	Not top 3 priority	Mean
Tackling knife crime	482	166	113	79	-	358	124	1.8
	100%	34%	23%	16%	-	74%	26%	
Building more homes	482	120	115	93	-	328	154	1.9
	100%	25%	24%	19%	-	68%	32%	
Upskilling London's workforce	482	81	102	117	-	300	182	2.1
	100%	17%	21%	24%	-	62%	38%	
Building Crossrail 2	482	24	67	79	-	171	311	2.3
	100%	5%	14%	16%	-	36%	64%	
Building a third runway at Heathrow	482	67	45	42	-	154	328	1.8
	100%	14%	9%	9%	-	32%	68%	
Building a second runway at Gatwick	482	24	32	52	-	108	374	2.3
	100%	5%	7%	11%	-	22%	78%	

Prepared by ComRes Ltd



-Page 84

**LCCI - London Tomorrow 2019 – Wave 3** Q3B\_1. After the UK leaves the European Union, which of the following do you think should be the priorities for <u>London</u>?

Highest priority Base: All business leaders excl. don't know

	١	BUSINE	SS SIZE				INDU	STRY				MANUFACTURIN	G/SERVICES	LOCA	TION
	Total	0-9	10+	Agriculture, forestry & fishing / production	Construction /	Motor trades / wholesale / retail / transport & storage / accommodation & food services	Information & communication	Finance & insurance / business administration and support	Professional, scientific & technical	Public administration and defence / education / health	Arts, entertainment, recreation and other services	Manufacturing	Services	Inner London	Outer London
Significance Level: 95%		а	b	*c	d	e	f	g	h	i	j	k	1	m	n
Unweighted Total	480	329	151	17	67	106	40	59	95	36	60	52	428	265	215
Weighted Total	482 100%	431 100%	51 100%	18 100%	63 100%	103 100%	64 100%	54 100%	116 100%	30 100%	35 100%	48 100%	434 100%	246 100%	236 100%
Tackling knife crime	166 34%	147 34%	18 36%	4 23%	30 47% hi	43 42% h	21 32%	18 34%	28 24%	7 24%	15 44% h	21 45%	144 33%	77 31%	89 38%
Building more homes	120 25%	105 24%	15 30%	6 31%	10 16%	25 24%	17 27%	15 27%	28 24%	9 31%	10 30%	9 19%	111 26%	62 25%	59 25%
Upskilling London's workforce	81 17%	73 17%	8 15%	4 20%	13 20%	16 16%	11 16%	7 13%	19 17%	7 24%	5 14%	10 21%	71 16%	51 21% n	30 13%
Building a third runway at Heathrow	67 14%	62 14%	5 10%	3 18%	6 10%	9 9%	7 10%	5 9%	29 25% degj	4 13%	4 11%	4 9%	63 14%	33 14%	34 14%
Building Crossrail 2	24 5%	22 5%	3 5%	2 9%	1 1%	3 3%	2 3%	5 9% d	10 9% d	1 4%	1 2%	2 5%	22 5%	10 4%	15 6%
Building a second runway at Gatwick	24 5%	22 5%	2 4%	-	3 5%	7 7% j	7 11% hj	3 6% j	2 2%	1 4%	-	1 1%	23 5%	13 5%	10 4%

Columns Tested: a,b - c,d,e,f,g,h,i,j - k,l - m,n



**LCCI - London Tomorrow 2019 – Wave 3** Q3B\_2. After the UK leaves the European Union, which of the following do you think should be the priorities for <u>London</u>?

Second highest priority Base: All business leaders excl. don't know

		BUSINE	SS SIZE				INDU	STRY				MANUFACTURIN	G/SERVICES	LOCA	TION
	Total	0-9	10+	Agriculture, forestry & fishing / production	Construction /	Motor trades / wholesale / retail / transport & storage / accommodation & food services	Information & communication	Finance & insurance / business administration and support	Professional, scientific & technical	Public administration and defence / education / health	Arts, entertainment, recreation and other services	Manufacturing	Services	Inner London	Outer London
Significance Level: 95%	TULAI	0-9 a	10+ b	production *c	d	e e conservices	f	g and support	h	i	i Utilei services	k	Services	m	n
					-						,				
Unweighted Total	480	329	151	17	67	106	40	59	95	36	60	52	428	265	215
Weighted Total	482 100%	431 100%	51 100%	18 100%	63 100%	103 100%	64 100%	54 100%	116 100%	30 100%	35 100%	48 100%	434 100%	246 100%	236 100%
	10070	10070	10070	10070	10070	10070	10070	10070	10070	10070	10070	100%	10070	10070	10070
Building more homes	115	101	13	2	17	24	13	11	28	8	10	8	106	58	56
	24%	23%	26%	11%	27%	24%	21%	21%	24%	27%	29%	18%	24%	24%	24%
Tackling knife crime	113	102	11	6	9	22	17	14	25	10	10	8	104	55	57
	23%	24%	22%	33%	15%	22%	26%	26%	21%	32%	30%	17%	24%	22%	24%
										d	d				
Upskilling London's workforce	102	90	12	2	21	20	17	8	20	7	8	14	88	54	48
	21%	21%	24%	11%	33% gh	20%	26%	15%	17%	22%	24%	29%	20%	22%	20%
	07	~	_		-	10							50		
Building Crossrail 2	67 14%	61 14%	7 13%	3 17%	12 18%	10 10%	11 17%	4 8%	20 17%	4 14%	4 11%	8 17%	59 14%	40 16%	27 11%
	14%	14%	13%	17%	18%	10%	17%	8%	17%	14%	11%	17%	14%	10%	11%
Building a third runway at Heathrow	45	41	5	3	4	18	2	12	5	-	1	7	39	23	22
	9%	9%	10%	18%	6%		4%	22%	5%	-	2%	15%	9%	9%	9%
						dfhij		dfhij							
Building a second runway at Gatwick	32	30	2	2	*	6	4	4	14	1	1	2	30	10	22
	7%	7%	4%	10%	1%	6%	7%	7%	12%	4%	4%	5%	7%	4%	9%
									d						m
None of the above	7	7	*	-	-	2	-	1	4	-	-	-	7	5	3
	2%	2%	1%	-	-	2%	-	2%	4%	-	-	-	2%	2%	1%



**LCCI - London Tomorrow 2019 – Wave 3** Q3B\_3. After the UK leaves the European Union, which of the following do you think should be the priorities for <u>London</u>?

Third highest priority Base: All business leaders excl. don't know

	]	BUSINE	SS SIZE				INDU	STRY				MANUFACTURIN	G/SERVICES	LOCA	ATION
	Total	0-9	10+	Agriculture, forestry & fishing / production	Construction / property	Motor trades / wholesale / retail / transport & storage / accommodation & food services	Information & communication	Finance & insurance / business administration and support	Professional, scientific & technical	Public administration and defence / education / health	Arts, entertainment, recreation and other services	Manufacturing	Services	Inner London	Outer London
Significance Level: 95%		а	b	*c	d	e	f	g	h	i	j	k	I	m	n
Unweighted Total	480	329	151	17	67	106	40	59	95	36	60	52	428	265	215
Weighted Total	482 100%	431 100%	51 100%	18 100%	63 100%	103 100%	64 100%	54 100%	116 100%	30 100%	35 100%	48 100%	434 100%	246 100%	236 100%
Upskilling London's workforce	117 24%	105 24%	12 24%	3 14%	15 24%	21 20%	24 37% eh	14 26%	22 19%	7 23%	12 34% h	7 14%	110 25%	50 20%	67 29% m
Building more homes	93 19%	83 19%	10 20%	4 23%	20 32% fghi	21 21%	7 11%	7 13%	19 17%	3 10%	11 33% fghi	13 27%	80 19%	47 19%	46 20%
Building Crossrail 2	79 16%	72 17%	7 14%	3 17%	8 12%	12 11%	9 13%	10 18%	29 25% de	5 17%	4 12%	9 20%	70 16%	42 17%	38 16%
Tackling knife crime	79 16%	73 17%	7 13%	6 32%	4 7%	20 20% d	11 17%	6 12%	17 15%	10 33% dghj	5 14%	8 18%	71 16%	50 20% n	29 12%
Building a second runway at Gatwick	52 11%	44 10%	7 14%	2 9%	9 14% j	13 12% j	7 11%	6 11%	12 10%	4 13%	1 3%	4 8%	48 11%	24 10%	28 12%
Building a third runway at Heathrow	42 9%	36 8%	6 11%	1 5%	7 11%	11 11%	3 5%	8 16% j	8 7%	1 4%	2 5%	7 14%	35 8%	24 10%	17 7%
None of the above	19 4%	18 4%	2 3%	-	-	4 4%	4 7% dj	2 4%	8 7% dj	* 1%	-	-	19 4%	9 3%	11 5%

Columns Tested: a,b - c,d,e,f,g,h,i,j - k,l - m,n



Table 68/1

**LCCI - London Tomorrow 2019 – Wave 3** Q3B\_TOP 3. After the UK leaves the European Union, which of the following do you think should be the priorities for <u>London</u>?

## NET: TOP 3 PRIORITIES SUMMARY Base: All business leaders excl. don't know

	]	BUSINE	SS SIZE		INDUSTRY								G/SERVICES	LOCA	ATION
	Total	0-9	10+	Agriculture, forestry & fishing / production	Construction / property	Motor trades / wholesale / retail / transport & storage / accommodation & food services	Information & communication	Finance & insurance / business administration and support	Professional, scientific & technical	Public administration and defence / education / health	Arts, entertainment, recreation and other services	Manufacturing	Services	Inner London	Outer London
Significance Level: 95%	. otai	a	b	*C	d	e	f	g	h	i	j	k		m	n
Unweighted Total	480	329	151	17	67	106	40	59	95	36	60	52	428	265	215
Weighted Total	482	431	51	18	63	103	64	54	116	30	35	48	434	246	236
	100%	100%	100%	100%	100%	100%	100%	100%	100%	100%	100%	100%	100%	100%	100%
Tackling knife crime	358 74%	322 75%	36 71%	16 88%	44 69%	86 83% dh	48 75%	38 71%	70 60%	26 89% dgh	30 87% dgh	38 80%	320 74%	183 74%	175 74%
Building more homes	328 68%	289 67%	39 76% a	12 65%	47 75%	70 68%	38 59%	33 62%	76 65%	20 68%	32 92% defghi	30 64%	298 69%	167 68%	161 68%
Upskilling London's workforce	300 62%	268 62%	32 63%	8 44%	48 77% egh	57 56%	51 79% egh	29 54%	62 53%	20 69%	25 72% egh	30 64%	270 62%	155 63%	145 61%
Building Crossrail 2	171 36%	154 36%	17 33%	8 43%	20 32%	25 24%	22 34%	19 36%	59 51% dej	10 35%	9 25%	20 41%	151 35%	92 37%	79 34%
Building a third runway at Heathrow	154 32%	139 32%	16 31%	7 41%	17 27%	39 38% fij	12 18%	25 47% dfij	43 37% fij	5 17%	6 17%	18 37%	136 31%	81 33%	73 31%
Building a second runway at Gatwick	108 22%	96 22%	11 22%	3 18%	13 20% j	26 25% j	18 28% j	13 24% j	27 23% j	6 21% j	2 7%	7 14%	101 23%	47 19%	60 26%

Columns Tested: a,b - c,d,e,f,g,h,i,j - k,l - m,n



Online fieldwork: 11th - 20th March 2019

-Page 88

**LCCI - London Tomorrow 2019 – Wave 3** Q3B\_NOT TOP 3. After the UK leaves the European Union, which of the following do you think should be the priorities for <u>London</u>?

## NET: NOT TOP 3 PRIORITIES SUMMARY Base: All business leaders excl. don't know

	١	BUSINE	SS SIZE				MANUFACTURIN	G/SERVICES	LOCA	TION					
	Total	0-9	10+	Agriculture, forestry & fishing / production	Construction / property	Motor trades / wholesale / retail / transport & storage / accommodation & food services	Information & communication	Finance & insurance / business administration and support	Professional, scientific & technical	Public administration and defence / education / health	Arts, entertainment, recreation and other services	Manufacturing	Services	Inner London	Outer London
Significance Level: 95%		а	b	*c	d	e	f	g	h	i	j	k	I	m	n
Unweighted Total	480	329	151	17	67	106	40	59	95	36	60	52	428	265	215
Weighted Total	482	431	51	18	63	103	64	54	116	30	35	48	434	246	236
	100%	100%	100%	100%	100%	100%	100%	100%	100%	100%	100%	100%	100%	100%	100%
Building a second runway at Gatwick	374 78%	335 78%	40 78%	15 82%	50 80%	77 75%	46 72%	41 76%	89 77%	23 79%	32 93% defghi	41 86%	333 77%	199 81%	175 74%
Building a third runway at Heathrow	328 68%	292 68%	35 69%	11 59%	46 73% g	64 62%	52 82% egh	28 53%	73 63%	25 83% egh	29 83% egh	30 63%	298 69%	165 67%	163 69%
Building Crossrail 2	311 64%	276 64%	34 67%	10 57%	43 68% h	78 76% h	43 66%	35 64%	57 49%	19 65%	26 75% h	28 59%	283 65%	154 63%	157 66%
Upskilling London's workforce	182 38%	163 38%	19 37%	10 56%	15 23%	46 44% dfj	13 21%	25 46% dfj	54 47% dfj	9 31%	10 28%	17 36%	164 38%	91 37%	91 39%
Building more homes	154 32%	142 33% b	12 24%	6 35%	16 25% j	33 32% j	26 41% j	21 38% j	40 35% j	9 32% j	3 8%	17 36%	137 31%	79 32%	75 32%
Tackling knife crime	124 26%	109 25%	15 29%	2 12%	19 31% eij	17 17%	16 25%	15 29% ij	46 40% eij	3 11%	5 13%	10 20%	114 26%	64 26%	61 26%

Columns Tested: a,b - c,d,e,f,g,h,i,j - k,l - m,n



Table 70/1

**LCCI - London Tomorrow 2019 – Wave 3** Q3Ba. After the UK leaves the European Union, which of the following do you think should be the priorities for <u>London</u>?

Building more homes Base: All business leaders excl. don't know

			BUSINE	SS SIZE				INDU	STRY				MANUFACTURIN	G/SERVICES	LOCA	TION
		Total	0-9	10+	Agriculture, forestry & fishing / production	Construction / property	Motor trades / wholesale / retail / transport & storage / accommodation & food services	Information & communication	Finance & insurance / business administration and support	Professional, scientific & technical	Public administration and defence / education / health	Arts, entertainment, recreation and other services	Manufacturing	Services	Inner London	Outer London
Significance Level: 95%			а	b	*c	d	e	f	g	h	i	j	k	I	m	n
Unweighted Total		480	329	151	17	67	106	40	59	95	36	60	52	428	265	215
Weighted Total		482 100%	431 100%	51 100%	18 100%	63 100%	103 100%	64 100%	54 100%	116 100%	30 100%	35 100%	48 100%	434 100%	246 100%	236 100%
Highest priority	(1)	120 25%	105 24%	15 30%	6 31%	10 16%	25 24%	17 27%	15 27%	28 24%	9 31%	10 30%	9 19%	111 26%	62 25%	59 25%
Second highest priority	(2)	115 24%	101 23%	13 26%	2 11%	17 27%	24 24%	13 21%	11 21%	28 24%	8 27%	10 29%	8 18%	106 24%	58 24%	56 24%
Third highest priority	(3)	93 19%	83 19%	10 20%	4 23%	20 32% fghi	21 21%	7 11%	7 13%	19 17%	3 10%	11 33% fghi	13 27%	80 19%	47 19%	46 20%
Don't know		-	-	-	-	-	-	-	-	-	-	-	-	-	-	-
NETS																
Net: Top 3 priorities		328 68%	289 67%	39 76% a	12 65%	47 75%	70 68%	38 59%	33 62%	76 65%	20 68%	32 92% defghi	30 64%	298 69%	167 68%	161 68%
Not top 3 priority		154 32%	142 33% b	12 24%	6 35%	16 25% j	33 32% j	26 41% j	21 38% j	40 35% j	9 32% j	3 8%	17 36%	137 31%	79 32%	75 32%
Mean score		1.9	1.9	1.9	1.9	2.2	2.0	1.7	1.8	1.9	1.7	2.0	2.1	1.9	1.9	1.9
Standard deviation Standard error		.80 .04	.80 .05	.81 .07	.94 .26	gh .78 .11	.81 .10	.77 .16	.79 .13	.79 .10	.72 .14	.84 .11	.85	.80 .05	.80 .06	.81 .06

Columns Tested: a,b - c,d,e,f,g,h,i,j - k,l - m,n



Online fieldwork: 11th - 20th March 2019

-Page 90

Q3Bb. After the UK leaves the European Union, which of the following do you think should be the priorities for <u>London</u>?

## Building a third runway at Heathrow Base: All business leaders excl. don't know

			BUSINES	SS SIZE				INDU	STRY				MANUFACTURIN	G/SERVICES	LOCA	ATION
		Total	0-9	10+	Agriculture, forestry & fishing / production	Construction / property	Motor trades / wholesale / retail / transport & storage / accommodation & food services	Information & communication	Finance & insurance / business administration and support	Professional, scientific & technical	Public administration and defence / education / health	Arts, entertainment, recreation and other services	Manufacturing	Services	Inner London	Outer London
Significance Level: 95%			a	b	*c	d	e	f	g	h	i	j	k		m	n
Unweighted Total		480	329	151	17	67	106	40	59	95	36	60	52	428	265	215
Weighted Total		482 100%	431 100%	51 100%	18 100%	63 100%	103 100%	64 100%	54 100%	116 100%	30 100%	35 100%	48 100%	434 100%	246 100%	236 100%
Highest priority	(1)	67 14%	62 14%	5 10%	3 18%	6 10%	9 9%	7 10%	5 9%	29 25% degj	4 13%	4 11%	4 9%	63 14%	33 14%	34 14%
Second highest priority	(2)	45 9%	41 9%	5 10%	3 18%	4 6%	18 18% dfhij	2 4%	12 22% dfhij	5 5%	-	1 2%	7 15%	39 9%	23 9%	22 9%
Third highest priority	(3)	42 9%	36 8%	6 11%	1 5%	7 11%	11 11%	3 5%	8 16% j	8 7%	1 4%	2 5%	7 14%	35 8%	24 10%	17 7%
Don't know		-	-	-	-	-	-	-	-	-	-	-	:	-	-	-
NETS																
Net: Top 3 priorities		154 32%	139 32%	16 31%	7 41%	17 27%	39 38% fij	12 18%	25 47% dfij	43 37% fij	5 17%	6 17%	18 37%	136 31%	81 33%	73 31%
Not top 3 priority		328 68%	292 68%	35 69%	11 59%	46 73% g	64 62%	52 82% egh	28 53%	73 63%	25 83% egh	29 83% egh	30 63%	298 69%	165 67%	163 69%
Mean score		1.8	1.8	2.0	1.7	2.0	2.1 h	1.7	2.1	1.5	1.4	1.7	2.1	1.8	1.9	1.8
Standard deviation Standard error		.83 .07	.82 .08	.86 .12	.72 .24	.91 .21	.74 .12	.88 .28	.73 .14	.81 .13	.92 .41	.96 .30	.79 .17	.83 .07	.84 .09	.81 .10

Columns Tested: a,b - c,d,e,f,g,h,i,j - k,l - m,n



Online fieldwork: 11th - 20th March 2019

-Page 91

Table 72/1

**LCCI - London Tomorrow 2019 – Wave 3** Q3Bc. After the UK leaves the European Union, which of the following do you think should be the priorities for <u>London</u>?

Building Crossrail 2 Base: All business leaders excl. don't know

			BUSINE	SS SIZE				INDU	STRY				MANUFACTURIN	G/SERVICES	LOCA	TION
		Total	0-9	10+	Agriculture, forestry & fishing / production	Construction /	Motor trades / wholesale / retail / transport & storage / accommodation & food services	Information & communication	Finance & insurance / business administration and support	Professional, scientific & technical	Public administration and defence / education / health	Arts, entertainment, recreation and other services	Manufacturing	Services	Inner London	Outer London
Significance Level: 95%			а	b	*c	d	e	f	g	h	i	j	k	I	m	n
Unweighted Total		480	329	151	17	67	106	40	59	95	36	60	52	428	265	215
Weighted Total		482 100%	431 100%	51 100%	18 100%	63 100%	103 100%	64 100%	54 100%	116 100%	30 100%	35 100%	48 100%	434 100%	246 100%	236 100%
Highest priority	(1)	24 5%	22 5%	3 5%	2 9%	1 1%	3 3%	2 3%	5 9% d	10 9% d	1 4%	1 2%	2 5%	22 5%	10 4%	15 6%
Second highest priority	(2)	67 14%	61 14%	7 13%	3 17%	12 18%	10 10%	11 17%	4 8%	20 17%	4 14%	4 11%	8 17%	59 14%	40 16%	27 11%
Third highest priority	(3)	79 16%	72 17%	7 14%	3 17%	8 12%	12 11%	9 13%	10 18%	29 25% de	5 17%	4 12%	9 20%	70 16%	42 17%	38 16%
Don't know		-	-	-	-	-	-	-	-	:	-	-	-	-	-	-
NETS																
Net: Top 3 priorities		171 36%	154 36%	17 33%	8 43%	20 32%	25 24%	22 34%	19 36%	59 51% dej	10 35%	9 25%	20 41%	151 35%	92 37%	79 34%
Not top 3 priority		311 64%	276 64%	34 67%	10 57%	43 68% h	78 76% h	43 66%	35 64%	57 49%	19 65%	26 75% h	28 59%	283 65%	154 63%	157 66%
Mean score Standard deviation Standard error		2.3 .71 .06	2.3 .71 .07	2.3 .74 .11	2.2 .80 .36	2.3 .57 .12	2.4 .69 .13	2.3 .65 .18	2.3 .86 .18	2.3 .76 .12	2.4 .71 .21	2.4 .67 .17	2.4 .70 .16	2.3 .71 .06	2.4 .67 .07	2.3 .76 .09

Columns Tested: a,b - c,d,e,f,g,h,i,j - k,l - m,n



Online fieldwork: 11th - 20th March 2019

-Page 92

 LCCI - London Tomorrow 2019 – Wave 3

 Q3Bd. After the UK leaves the European Union, which of the following do you think should be the priorities for London?

## Building a second runway at Gatwick Base: All business leaders excl. don't know

			BUSINE	SS SIZE				INDU	STRY				MANUFACTURIN	G/SERVICES	LOCA	TION
		Total	0-9	10+	Agriculture, forestry & fishing / production	Construction / property	Motor trades / wholesale / retail / transport & storage / accommodation & food services	Information & communication	Finance & insurance / business administration and support	Professional, scientific & technical	Public administration and defence / education / health	Arts, entertainment, recreation and other services	Manufacturing	Services	Inner London	Outer London
Significance Level: 95%			а	b	*c	d	e	f	g	h	i	j	k	I	m	n
Unweighted Total		480	329	151	17	67	106	40	59	95	36	60	52	428	265	215
Weighted Total		482 100%	431 100%	51 100%	18 100%	63 100%	103 100%	64 100%	54 100%	116 100%	30 100%	35 100%	48 100%	434 100%	246 100%	236 100%
Highest priority	(1)	24 5%	22 5%	2 4%	-	3 5%	7 7% j	7 11% hj	3 6% j	2 2%	1 4%	-	1 1%	23 5%	13 5%	10 4%
Second highest priority	(2)	32 7%	30 7%	2 4%	2 10%	* 1%	6 6%	4 7%	4 7%	14 12% d	1 4%	1 4%	2 5%	30 7%	10 4%	22 9% m
Third highest priority	(3)	52 11%	44 10%	7 14%	2 9%	9 14% j	13 12% j	7 11%	6 11%	12 10%	4 13%	1 3%	4 8%	48 11%	24 10%	28 12%
Don't know		-	-	-	-		-	-	-	-	-	-	-	-	-	-
NETS																
Net: Top 3 priorities		108 22%	96 22%	11 22%	3 18%	13 20% j	26 25% j	18 28% j	13 24% j	27 23% j	6 21% j	2 7%	7 14%	101 23%	47 19%	60 26%
Not top 3 priority		374 78%	335 78%	40 78%	15 82%	50 80%	77 75%	46 72%	41 76%	89 77%	23 79%	32 93% defghi	41 86%	333 77%	199 81%	175 74%
Mean score Standard deviation Standard error Columos Tested: a b - c d e f g		2.3 .80 .08	2.2 .80 .10	2.5 .80 .13	2.5 .60 .35	2.4 .92 .24	2.2 .87 .17	2.0 .90 .26	2.2 .86 .22	2.4 .61 .13	2.4 .85 .30	2.4 .65 .33	2.5 .73 .22	2.2 .80 .08	2.2 .87 .12	2.3 .75 .10



**LCCI - London Tomorrow 2019 – Wave 3** Q3Be. After the UK leaves the European Union, which of the following do you think should be the priorities for <u>London</u>?

Tackling knife crime Base: All business leaders excl. don't know

			BUSINE	SS SIZE				INDU	STRY				MANUFACTURIN	G/SERVICES	LOCA	TION
		Total	0-9	10+	Agriculture, forestry & fishing / production	Construction / property	Motor trades / wholesale / retail / transport & storage / accommodation & food services	Information & communication	Finance & insurance / business administration and support	Professional, scientific & technical	Public administration and defence / education / health	Arts, entertainment, recreation and other services	Manufacturing	Services	Inner London	Outer London
Significance Level: 95%			a	b	*c	d	e	f	g	h	i	j	k	1	m	n
Unweighted Total		480	329	151	17	67	106	40	59	95	36	60	52	428	265	215
Weighted Total		482 100%	431 100%	51 100%	18 100%	63 100%	103 100%	64 100%	54 100%	116 100%	30 100%	35 100%	48 100%	434 100%	246 100%	236 100%
Highest priority	(1)	166 34%	147 34%	18 36%	4 23%	30 47% hi	43 42% h	21 32%	18 34%	28 24%	7 24%	15 44% h	21 45%	144 33%	77 31%	89 38%
Second highest priority	(2)	113 23%	102 24%	11 22%	6 33%	9 15%	22 22%	17 26%	14 26%	25 21%	10 32% d	10 30% d	8 17%	104 24%	55 22%	57 24%
Third highest priority	(3)	79 16%	73 17%	7 13%	6 32%	4 7%	20 20% d	11 17%	6 12%	17 15%	10 33% dghj	5 14%	8 18%	71 16%	50 20% n	29 12%
Don't know		-	-	-	-	-		-	-	-	-	-	-	-	-	-
NETS																
Net: Top 3 priorities		358 74%	322 75%	36 71%	16 88%	44 69%	86 83% dh	48 75%	38 71%	70 60%	26 89% dgh	30 87% dgh	38 80%	320 74%	183 74%	175 74%
Not top 3 priority		124 26%	109 25%	15 29%	2 12%	19 31% eij	17 17%	16 25%	15 29% ij	46 40% eij	3 11%	5 13%	10 20%	114 26%	64 26%	61 26%
Mean score		1.8	1.8	1.7	2.1	1.4	1.7 d	1.8 d	1.7	1.8 d	2.1 degj	1.7	1.7	1.8	1.9 n	1.7
Standard deviation Standard error		.79 .04	.80 .05	.78 .08	.81 .22	.68 .10	.82 .09	.79 .14	.74 .12	.79 .10	.81 .14	.75 .10	.83 .14	.79 .04	.82	.75 .06



Q3Bf. After the UK leaves the European Union, which of the following do you think should be the priorities for London?

## Upskilling London's workforce Base: All business leaders excl. don't know

			BUSINES	SS SIZE				INDU	STRY				MANUFACTURIN	G/SERVICES	LOCA	TION
		Total	0-9	10+	Agriculture, forestry & fishing / production	Construction / property	Motor trades / wholesale / retail / transport & storage / accommodation & food services	Information & communication	Finance & insurance / business administration and support	Professional, scientific & technical	Public administration and defence / education / health	Arts, entertainment, recreation and other services	Manufacturing	Services	Inner London	Outer London
Significance Level: 95%		. otda	a	b	*C	d	e	f	g	h	i	j	k	I	m	n
Unweighted Total		480	329	151	17	67	106	40	59	95	36	60	52	428	265	215
Weighted Total		482 100%	431 100%	51 100%	18 100%	63 100%	103 100%	64 100%	54 100%	116 100%	30 100%	35 100%	48 100%	434 100%	246 100%	236 100%
Highest priority	(1)	81 17%	73 17%	8 15%	4 20%	13 20%	16 16%	11 16%	7 13%	19 17%	7 24%	5 14%	10 21%	71 16%	51 21% n	30 13%
Second highest priority	(2)	102 21%	90 21%	12 24%	2 11%	21 33% gh	20 20%	17 26%	8 15%	20 17%	7 22%	8 24%	14 29%	88 20%	54 22%	48 20%
Third highest priority	(3)	117 24%	105 24%	12 24%	3 14%	15 24%	21 20%	24 37% eh	14 26%	22 19%	7 23%	12 34% h	7 14%	110 25%	50 20%	67 29% m
Don't know		-	-	-	-	-	-	-	-	-	-	-	-	-	-	-
NETS																
Net: Top 3 priorities		300 62%	268 62%	32 63%	8 44%	48 77% egh	57 56%	51 79% egh	29 54%	62 53%	20 69%	25 72% egh	30 64%	270 62%	155 63%	145 61%
Not top 3 priority		182 38%	163 38%	19 37%	10 56%	15 23%	46 44% dfj	13 21%	25 46% dfj	54 47% dfj	9 31%	10 28%	17 36%	164 38%	91 37%	91 39%
Mean score		2.1	2.1	2.1	1.9	2.1	2.1	2.3	2.2	2.1	2.0	2.3	1.9	2.1	2.0	2.3 m
Standard deviation Standard error		.80 .05	.81 .06	.79 .08	.92 .33	.76 .11	.81 .11	.79 .15	.84 .15	.83 .12	.84 .17	.78 .12	.74 .13	.81 .05	.81 .06	.78 .07

Prepared by ComRes Ltd

 LCCI - London Tomorrow 2019 – Wave 3

 Q4\_1. For each of these pairs of statements, please indicate which one is closest to your views:

 Base: All business leaders

		BUSINES	SS SIZE				INDU	STRY				MANUFACTURIN	G/SERVICES	LOCA	TION
	Total	0-9	10+	Agriculture, forestry & fishing / production	Construction / property	Motor trades / wholesale / retail / transport & storage / accommodation & food services	Information & communication	Finance & insurance / business administration and support	Professional, scientific & technical	Public administration and defence / education / health	Arts, entertainment, recreation and other services	Manufacturing	Services	Inner London	Outer London
Significance Level: 95%		а	b	*c	d	е	f	g	h	i	j	k	I	m	n
Unweighted Total	502	345	157	17	73	107	42	63	99	36	65	54	448	278	224
Weighted Total	502 100%	450 100%	52 100%	18 100%	70 100%	104 100%	67 100%	57 100%	119 100%	30 100%	38 100%	49 100%	453 100%	256 100%	246 100%
London's economy will benefit from Brexit in the long term	230 46%	211 47%	20 38%	7 37%	46 66% fhij	61 59% fhij	23 34%	32 55% fhij	44 37%	9 32%	10 26%	29 59% I	201 44%	88 35%	142 58% m
London's economy will be harmed by Brexit in the long term	272 54%	239 53%	33 62%	11 63%	24 34%	43 41%	44 66% deg	26 45%	75 63% deg	20 68% deg	28 74% deg	20 41%	252 56% k	168 65% n	104 42%

Columns Tested: a,b - c,d,e,f,g,h,i,j - k,l - m,n

Online fieldwork: 11th - 20th March 2019

Table 77/1

 LCCI - London Tomorrow 2019 – Wave 3

 Q4\_2. For each of these pairs of statements, please indicate which one is closest to your views:

 Base: All business leaders

	Γ	BUSINES	SS SIZE				INDU	STRY				MANUFACTURIN	G/SERVICES	LOCA	TION
	Total	0-9	10+	Agriculture, forestry & fishing / production	Construction / property	Motor trades / wholesale / retail / transport & storage / accommodation & food services	Information & communication	Finance & insurance / business administration and support	Professional, scientific & technical	Public administration and defence / education / health	Arts, entertainment, recreation and other services	Manufacturing	Services	Inner London	Outer London
Significance Level: 95%		а	b	*c	d	е	f	g	h	i	j	k	I	m	n
Unweighted Total	502	345	157	17	73	107	42	63	99	36	65	54	448	278	224
Weighted Total	502	450	52	18	70	104	67	57	119	30	38	49	453	256	246
	100%	100%	100%	100%	100%	100%	100%	100%	100%	100%	100%	100%	100%	100%	100%
London will be less attractive to international	298	265	33	10	35	52	44	31	75	21	30	26	272	177	121
investors because of Brexit	59%	59%	64%	55%	50%	50%	66%	55%	63%		80%	53%	60%	69%	49%
										de	degh			n	
London will be more attractive to	204	185	19	8	35	52	23	26	44	8	8	23	181	79	125
international investors because of Brexit	41%	41%	36%	45%	50%	50%	34%	45%	37%	28%	20%	47%	40%	31%	51%
					ij	ij		j	j						m

Columns Tested: a,b - c,d,e,f,g,h,i,j - k,l - m,n

 LCCI - London Tomorrow 2019 – Wave 3

 Q4\_3. For each of these pairs of statements, please indicate which one is closest to your views:

 Base: All business leaders

		BUSINE	SS SIZE				INDU	STRY				MANUFACTURIN	G/SERVICES	LOCA	TION
	Total	0-9	10+	Agriculture, forestry & fishing / production	Construction / property	Motor trades / wholesale / retail / transport & storage / accommodation & food services	Information & communication	Finance & insurance / business administration and support	Professional, scientific & technical	Public administration and defence / education / health	Arts, entertainment, recreation and other services	Manufacturing	Services	Inner London	Outer London
Significance Level: 95%		а	b	*c	d	e	f	g	h	i	j	k	I	m	n
Unweighted Total	502	345	157	17	73	107	42	63	99	36	65	54	448	278	224
Weighted Total	502 100%	450 100%	52 100%	18 100%	70 100%	104 100%	67 100%	57 100%	119 100%	30 100%	38 100%	49 100%	453 100%	256 100%	246 100%
London will be less attractive to international tourists after Brexit	251 50%	223 50%	29 55%	10 55%	24 34%	46 44%	36 54% d	25 44%	69 58% de	14 46%	28 74% defghi	19 39%	232 51%	160 63% n	91 37%
London will be more attractive to international tourists after Brexit	251 50%	227 50%	24 45%	8 45%	46 66% fhj	58 56% hj	31 46% j	32 56% j	50 42% j	16 54% j	10 26%	30 61%	221 49%	96 37%	155 63% m

Columns Tested: a,b - c,d,e,f,g,h,i,j - k,l - m,n





LCCI - London Tomorrow 2019 – Wave 3 Q5A\_SUM. To what extent do you agree or disagree with each of the following statements?

## SUMMARY TABLE Base: All business leaders

								NETS	
	Total	Agree strongly	Tend to agree	Tend to disagree	Disagree strongly	Don't know	Agree	Disagree	Mean
London is well-placed to take advantage of a more global outlook for the UK	502 100%	137 27%	175 35%	88 18%	68 14%	34 7%	312 62%	156 31%	2.8
Even if there are short term setbacks, London will prosper after Brexit	502 100%	139 28%	138 27%	98 20%	95 19%	32 6%	277 55%	193 38%	2.7
Brexit is an opportunity for London's local and regional government to take more control over how the city is run	502 100%	91 18%	154 31%	108 21%	108 22%	41 8%	246 49%	216 43%	2.5



LCCI - London Tomorrow 2019 – Wave 3 Q5A\_1. To what extent do you agree or disagree with each of the following statements?

## London is well-placed to take advantage of a more global outlook for the UK Base: All business leaders

			BUSINE	SS SIZE				INDU	STRY				MANUFACTURIN	IG/SERVICES	LOCA	TION
		Total	0-9	10+	Agriculture, forestry & fishing / production	Construction / property	Motor trades / wholesale / retail / transport & storage / accommodation & food services	Information & communication	Finance & insurance / business administration and support	Professional, scientific & technical	Public administration and defence / education / health	Arts, entertainment, recreation and other services	Manufacturing	Services	Inner London	Outer London
Significance Level: 95%			а	b	*c	d	e	f	g	h	i	j	k	I	m	n
Unweighted Total		502	345	157	17	73	107	42	63	99	36	65	54	448	278	224
Weighted Total		502 100%	450 100%	52 100%	18 100%	70 100%	104 100%	67 100%	57 100%	119 100%	30 100%	38 100%	49 100%	453 100%	256 100%	246 100%
Agree strongly	(4)	137 27%	126 28%	11 21%	3 19%	21 30% j	31 29% j	20 30% j	18 31% j	35 30% j	5 18%	4 10%	12 25%	125 28%	53 21%	84 34% m
Tend to agree	(3)	175 35%	154 34%	21 40%	6 31%	30 44% hj	55 52% ghj	24 36% j	17 30%	25 21%	11 38% hj	7 18%	23 46%	153 34%	87 34%	88 36%
Tend to disagree	(2)	88 18%	75 17%	13 24% a	4 23%	8 11%	11 10%	12 18%	11 19%	24 20%	5 18%	13 36% defgh	6 11%	82 18%	57 22% n	31 13%
Disagree strongly	(1)	68 14%	64 14% b	4 8%	5 26%	6 8%	5 5%	2 3%	8 14% e	26 22% def	4 15% e	11 30% defg	6 13%	62 14%	37 14%	31 13%
Don't know		34 7%	30 7%	4 7%	-	5 8%	3 3%	8 13% e	3 6%	8 7%	3 11% e	2 6%	3 5%	31 7%	21 8%	12 5%
NETS																
Net: Agree		312 62%	280 62%	32 61%	9 51%	51 73% hj	85 82% fghij	44 66% j	35 61% j	61 51% j	16 56% j	11 29%	35 70%	278 61%	141 55%	172 70% m
Net: Disagree		156 31%	139 31%	17 32%	9 49%	13 19%	16 15%	14 21%	19 33% e	50 42% def	10 33% e	25 66% defghi	12 24%	144 32%	94 37% n	62 25%
Mean score		2.8	2.8	2.8	2.4	3.0 hj	3.1 hij	3.1 hj	2.8	2.6	2.7	2.1	2.9	2.8	2.7	3.0 m
Standard deviation Standard error		1.02 .05	1.03 .06	.89 .07	1.10 .27	.90 .11	.78 .08	.84 .14	, 1.06 .14	ر 1.17 .12	, 1.00 .18	.98 .13	.96 .13	1.02 .05	1.00 .06	1.01 .07

Columns Tested: a,b - c,d,e,f,g,h,i,j - k,l - m,n



Online fieldwork: 11th - 20th March 2019

-Page 100

LCCI - London Tomorrow 2019 – Wave 3 Q5A\_2. To what extent do you agree or disagree with each of the following statements?

# Even if there are short term setbacks, London will prosper after Brexit Base: All business leaders

hufacturing k 54 49 100%	Services I 448 453	Inner London m 278	Outer London n 224
k 54 49	l 448	m	n
49		278	224
	450		224
100%	453	256	246
10070	100%	100%	100%
17	122	47	92
35%	27%	18%	38% m
			62 25%
2070	2170		2070
7	91	60	38
15%	20%	23%	16%
			37 15%
1970	1978	n 22.76	1376
1	31	16	16
3%	7%	6%	7%
31	246	123	154
63%	54%	48%	
			m
			76 31%
54 /0	3370	40%	5170
2.8	2.7	2.5	2.9
	4.40	1.00	m
			1.10 .08
	15% 9 19% 1 3% 31 63% 17 34%	14       124         28%       27%         7       91         15%       20%         9       85         19%       19%         1       31         3%       7%         31       246         63%       54%         17       176         39%       2.8       2.7         1.14       1.10	14         124         76           28%         27%         30%           7         91         60           15%         20%         23%           n         9         85         57           19%         19%         22%         n           1         31         16         6%           31         246         123         48%           17         176         117         46%           134%         39%         2.7         2.5           1.14         1.10         1.06

Columns Tested: a,b - c,d,e,f,g,h,i,j - k,l - m,n



Table 82/1

Online fieldwork: 11th - 20th March 2019

Page 101

LCCI - London Tomorrow 2019 – Wave 3 Q5A\_3. To what extent do you agree or disagree with each of the following statements?

Brexit is an opportunity for London's local and regional government to take more control over how the city is run Base: All business leaders

			BUSINE	SS SIZE				INDU	STRY				MANUFACTURIN	G/SERVICES	LOCA	TION
		Total	0-9	10+	Agriculture, forestry & fishing / production	Construction / property	Motor trades / wholesale / retail / transport & storage / accommodation & food services	Information & communication	Finance & insurance / business administration and support	Professional, scientific & technical	Public administration and defence / education / health	Arts, entertainment, recreation and other services	Manufacturing	Services	Inner London	Outer London
Significance Level: 95%			а	b	*c	d	e	f	g	h	i	j	k	I	m	n
Unweighted Total		502	345	157	17	73	107	42	63	99	36	65	54	448	278	224
Weighted Total		502 100%	450 100%	52 100%	18 100%	70 100%	104 5 100%	67 100%	57 100%	119 100%	30 100%	38 100%	49 100%	453 100%	256 100%	246 100%
Agree strongly	(4)	91 18%	78 17%	13 25% a	* 1%	19 27% j	20 20%	14 22%	11 19%	19 16%	3 12%	4 11%	9 19%	82 18%	31 12%	60 24% m
Tend to agree	(3)	154 31%	140 31%	14 27%	3 19%	29 42% hj	48 46% hj	23 35% hj	25 44% hj	13 11%	9 29% hj	4 11%	19 40%	135 30%	62 24%	92 38% m
Tend to disagree	(2)	108 21%	97 22%	11 21%	2 13%	9 13%	20 20%	11 17%	8 14%	37 31% dg	7 22%	12 33% dg	5 11%	102 23% k	69 27% n	39 16%
Disagree strongly	(1)	108 22%	98 22%	10 19%	7 41%	7 11%	12 5 12%	13 20%	10 17%	36 30% de	7 23%	15 39% defg	7 15%	101 22%	69 27% n	39 16%
Don't know		41 8%	36 8%	4 8%	5 26%	5 8%	3 3%	4 6%	3 6%	13 11% e	4 14% e	2 6%	8 15% I	33 7%	25 10%	16 6%
NETS																
Net: Agree		246 49%	218 49%	27 52%	4 20%	48 68% hij	68 66% hij	38 57% hj	36 62% hij	32 27%	12 41% j	8 22%	29 58%	217 48%	93 36%	153 62% m
Net: Disagree		216 43%	195 43%	21 40%	10 54%	17 24%	33 5 32%	25 37%	18 32%	73 62% defg	13 45% d	27 72% defgi	13 26%	203 45% k	138 54% n	77 32%
Mean score		2.5	2.5	2.6	1.7	2.9 hj	2.8 hj	2.6 hj	2.7 hj	2.1	2.3	1.9	2.7	2.5	2.2	2.8 m
Standard deviation Standard error		1.06 .05	1.05 .06	1.10 .09	.92 .25	.95 .12	.92 .09	1.07 .17	1.00 .13	1.09 .12	1.04 .19	1.01 .13	1.01 .15	1.06 .05	1.03 .06	1.02 .07

Columns Tested: a,b - c,d,e,f,g,h,i,j - k,l - m,n

Online fieldwork: 11th - 20th March 2019

Table 83/1

-Page 102

## LCCI - London Tomorrow 2019 – Wave 3 Q5B\_SUM. To what extent do you agree or disagree with each of the following statements?

SUMMARY TABLE Base: All business leaders excl. don't know

							NETS	
	Total	Agree strongly	Tend to agree	Tend to disagree	Disagree strongly	Agree	Disagree	Mean
London is well-placed to take advantage of a more global outlook for the UK	468 100%	137 29%	175 37%	88 19%	68 15%	312 67%	156 33%	2.8
Even if there are short term setbacks, London will prosper after Brexit	470 100%	139 30%	138 29%	98 21%	95 20%	277 59%	193 41%	2.7
Brexit is an opportunity for London's local and regional government to take more control over how the city is run	461 100%	91 20%	154 33%	108 23%	108 23%	246 53%	216 47%	2.5

Online fieldwork: 11th - 20th March 2019

## LCCI - London Tomorrow 2019 – Wave 3 Q5B\_1. To what extent do you agree or disagree with each of the following statements?

### London is well-placed to take advantage of a more global outlook for the UK Base: All business leaders excl. don't know

		BUSINE	SS SIZE				INDU	STRY				MANUFACTURIN	G/SERVICES	LOCA	TION
	Total	0-9	10+	Agriculture, forestry & fishing / production	Construction / property	Motor trades / wholesale / retail / transport & storage / accommodation & food services	Information & communication	Finance & insurance / business administration and support	Professional, scientific & technical	Public administration and defence / education / health	Arts, entertainment, recreation and other services	Manufacturing	Services	Inner London	Outer London
Significance Level: 95%	, otai	a	b	*c	d	e	f	g	h	i	j	k	I	m	n
Unweighted Total	471	323	148	17	69	103	38	60	92	31	61	52	419	258	213
Weighted Total	468 100%	420 100%	49 100%	18 100%	64 100%	101 100%	58 100%	54 100%	111 100%	26 100%	35 100%	46 100%	422 100%	235 100%	234 100%
Agree strongly (4)	137 29%	126 30%	11 22%	3 19%	21 32% j	31 30% j	20 34% j	18 33% j	35 32% j	5 20%	4 11%	12 26%	125 30%	53 23%	84 36% m
Tend to agree (3)	175 37%	154 37%	21 43%	6 31%	30 47% hj	55 54% ghj	24 41% hj	17 32%	25 23%	11 43% hj	7 20%	23 49%	153 36%	87 37%	88 38%
Tend to disagree (2)	88 19%	75 18%	13 26% a	4 23%	8 12%	11 11%	12 20%	11 20%	24 22% e	5 20%	13 38% degh	6 12%	82 20%	57 24% n	31 13%
Disagree strongly (1)	68 15%	64 15% b	4 8%	5 26%	6 9%	5 5%	2 4%	8 15% e	26 24% def	4 17% e	11 32% defg	6 14%	62 15%	37 16%	31 13%
NETS															
Net: Agree	312 67%	280 67%	32 66%	9 51%	51 79% hj	85 84% ghij	44 76% hj	35 65% j	61 55% j	16 63% j	11 30%	35 75%	278 66%	141 60%	172 73% m
Net: Disagree	156 33%	139 33%	17 34%	9 49%	13 21%	16 16%	14 24%	19 35% e	50 45% def	10 37% e	25 70% defghi	12 25%	144 34%	94 40% n	62 27%
Mean score	2.8	2.8	2.8	2.4	3.0 hj	3.1 hij	3.1 hj	2.8 j	2.6 j	2.7 j	2.1	2.9	2.8	2.7	3.0 m
Standard deviation Standard error	1.02 .05	1.03 .06	.89 .07	1.10 .27	.90 .11	.78 .08	.84 .14	1.06 .14	1.17 .12	1.00 .18	.98 .13	.96 .13	1.02 .05	1.00 .06	1.01 .07

Columns Tested: a,b - c,d,e,f,g,h,i,j - k,l - m,n



Online fieldwork: 11th - 20th March 2019

Page 104

LCCI - London Tomorrow 2019 – Wave 3 Q5B\_2. To what extent do you agree or disagree with each of the following statements?

### Even if there are short term setbacks, London will prosper after Brexit Base: All business leaders excl. don't know

		BUSINE	SS SIZE				INDU	STRY				MANUFACTURIN	G/SERVICES	LOCA	TION
	Total	0-9	10+	Agriculture, forestry & fishing / production	Construction /	Motor trades / wholesale / retail / transport & storage / accommodation & food services	Information & communication	Finance & insurance / business administration and support	Professional, scientific & technical	Public administration and defence / education / health	Arts, entertainment, recreation and other services	Manufacturing	Services	Inner London	Outer London
Significance Level: 95%	- Otdi	a	b	*C	d	e	f	g	h	i	j	k	I	m	n
Unweighted Total	471	325	146	17	72	101	39	60	91	30	61	53	418	261	210
Weighted Total	470 100%	422 100%	48 100%	18 100%	68 100%	97 100%	60 100%	54 100%	109 100%	27 100%	36 100%	48 100%	422 100%	240 100%	230 100%
Agree strongly (4)	139 30%	126 30%	13 27%	5 27%	24 36% j	34 35% j	16 27% j	16 30% j	34 31% j	5 20%	4 11%	17 36%	122 29%	47 20%	92 40% m
Tend to agree (3)	138 29%	123 29%	15 31%	2 13%	28 41% hj	44 45% hj	17 28% j	19 36% hj	15 14%	8 28% j	4 10%	14 29%	124 29%	76 32%	62 27%
Tend to disagree (2)	98 21%	86 20%	13 27%	4 25%	10 14%	13 13%	19 32% deg	7 14%	24 21%	9 34% deg	12 33% deg	7 16%	91 22%	60 25% n	38 17%
Disagree strongly (1)	95 20%	87 21%	8 16%	6 36%	6 8%	7 7%	7 12%	11 20% e	36 33% def	5 19%	16 46% defgi	9 20%	85 20%	57 24% n	37 16%
NETS															
Net: Agree	277 59%	249 59%	27 57%	7 40%	53 77% fhij	78 80% fhij	34 56% j	36 66% hj	50 45% j	13 48% j	8 22%	31 65%	246 58%	123 51%	154 67% m
Net: Disagree	193 41%	173 41%	20 43%	11 60%	16 23%	20 20%	27 44% de	18 34%	60 55% deg	14 52% de	28 78% defghi	17 35%	176 42%	117 49% n	76 33%
Mean score	2.7	2.7	2.7	2.3	3.0 hij	3.1 fghij	2.7 j	2.8 İ	2.4 j	2.5 İ	1.9	2.8	2.7	2.5	2.9 m
Standard deviation Standard error	1.10 .05	1.11 .06	1.05 .09	1.25 .30	.92 .11	.87 .09	1.01 .16	1.10 .14	1.25 .13	1.02 .19	1.01 .13	1.14 .16	1.10 .05	1.06 .07	1.10 .08

Columns Tested: a,b - c,d,e,f,g,h,i,j - k,l - m,n



Online fieldwork: 11th - 20th March 2019

-Page 105

# LCCI - London Tomorrow 2019 – Wave 3 Q5B\_3. To what extent do you agree or disagree with each of the following statements?

Brexit is an opportunity for London's local and regional government to take more control over how the city is run Base: All business leaders excl. don't know

			BUSINE	SS SIZE				INDU	STRY				MANUFACTURIN	G/SERVICES	LOCA	TION
		Total	0-9	10+	Agriculture, forestry & fishing / production	Construction / property	Motor trades / wholesale / retail / transport & storage / accommodation & food services	Information &	Finance & insurance / business administration and support	Professional, scientific & technical	Public administration and defence / education / health	Arts, entertainment, recreation and other services	Manufacturing	Services	Inner London	Outer London
Significance Level: 95%		Total	a	b	*C	d	e	f	g	h	*i	j	k		m	n
Unweighted Total		461	318	143	14	68	102	40	60	88	29	60	48	413	251	210
Weighted Total		461 100%	414 100%	48 100%	13 100%	64 100%	101 100%	63 100%	54 100%	106 100%	26 100%	35 100%	41 100%	420 100%	231 100%	230 100%
Agree strongly	(4)	91 20%	78 19%	13 27% a	* 1%	19 29% j	20 20%	14 23%	11 20%	19 18%	3 14%	4 12%	9 22%	82 20%	31 13%	60 26% m
Tend to agree	(3)	154 33%	140 34%	14 30%	3 26%	29 45% hj	48 47% hj	23 37% hj	25 46% hj	13 12%	9 34%	4 12%	19 47% I	135 32%	62 27%	92 40% m
Tend to disagree	(2)	108 23%	97 23%	11 23%	2 18%	9 15%	20 20%	11 18%	8 15%	37 35% deg	7 25%	12 35% deg	5 13%	102 24%	69 30% n	39 17%
Disagree strongly	(1)	108 23%	98 24%	10 20%	7 55%	7 11%	12 12%	13 21%	10 18%	36 34% deg	7 27%	15 41% defg	7 18%	101 24%	69 30% n	39 17%
NETS																
Net: Agree		246 53%	218 53%	27 57%	4 27%	48 74% hj	68 67% hj	38 60% hj	36 66% hj	32 31%	12 48%	8 24%	29 69% I	217 52%	93 40%	153 66% m
Net: Disagree		216 47%	195 47%	21 43%	10 73%	17 26%	33 33%	25 40%	18 34%	73 69% defg	13 52%	27 76% defg	13 31%	203 48% k	138 60% n	77 34%
Mean score		2.5	2.5	2.6	1.7	2.9 hj	2.8 hj	2.6 hj	2.7 hj	2.1	2.3	1.9	2.7	2.5	2.2	2.8 m
Standard deviation Standard error		1.06 .05	1.05 .06	1.10 .09	.92 .25	.95 .12	.92 .09	1.07 .17	1.00 .13	1.09 .12	1.04 .19	1.01 .13	1.01 .15	1.06 .05	1.03 .06	1.02 .07

Columns Tested: a,b - c,d,e,f,g,h,i,j - k,l - m,n



-Page 106

LCCI - London Tomorrow 2019 – Wave 3 Q6A\_SUM. After the UK leaves the European Union, which of the following do you think will be most important to ensure London is successful?

### SUMMARY TABLE Base: All business leaders

							NETS	
	Total	Most important	Second most important	Third most important	Don't know	Top 3 most important	Not top 3 most important	Mean
Allowing London to set its own immigration targets for	502	139	88	53	68	280	154	1.7
people with key skills (e.g. in technology or medicine)	100%	28%	17%	11%	14%	56%	31%	
Ensuring that more of the tax collected in London is spent	502	123	95	55	68	273	161	1.8
in London	100%	24%	19%	11%	14%	54%	32%	
Putting suburban rail services under the control of	502	60	74	84	68	218	216	2.1
Transport for London	100%	12%	15%	17%	14%	43%	43%	
Giving the Mayor more powers to encourage the building	502	59	50	71	68	181	253	2.1
of new homes in London	100%	12%	10%	14%	14%	36%	50%	
Giving the Mayor more control over healthcare provision in	502	22	36	41	68	100	334	2.2
London	100%	4%	7%	8%	14%	20%	67%	
Giving the Mayor more control over education provision in	502	13	32	45	68	90	344	2.4
London	100%	3%	6%	9%	14%	18%	69%	
Giving the Mayor more control over tax levels in London	502	18	26	36	68	80	354	2.2
	100%	4%	5%	7%	14%	16%	71%	



LCCI - London Tomorrow 2019 – Wave 3 Q6A\_1. After the UK leaves the European Union, which of the following do you think will be most important to ensure London is successful?

Most important Base: All business leaders

		BUSINE	SS SIZE				INDU	STRY				MANUFACTURIN	G/SERVICES	LOCA	TION
				Agriculture, forestry & fishing /	Construction /	Motor trades / wholesale / retail / transport & storage / accommodation	Information &	Finance & insurance / business administration	Professional, scientific &	Public administration and defence / education /	Arts, entertainment, recreation and			Inner	Outer
	Total	0-9	10+	production	property	& food services	communication	and support	technical	health	other services	Manufacturing	Services	London	London
Significance Level: 95%		а	b	*c	d	е	f	g	h	i	j	k	I	m	n
Unweighted Total	502	345	157	17	73	107	42	63	99	36	65	54	448	278	224
Weighted Total	502	450	52	18	70	104	67	57	119	30	38	49	453	256	246
	100%	100%	100%	100%	100%	100%	100%	100%	100%	100%	100%	100%	100%	100%	100%
Allowing London to set its own immigration	139	127	12	7	20	26	13	20	36	10	7	15	124	70	69
targets for people with key skills (e.g. in technology or medicine)	28%	28%	22%	38%	29%	25%	20%	35% j	30%	34%	19%	31%	27%	27%	28%
Ensuring that more of the tax collected in	123	109	14	*	23	27	22	15	23	5	9	11	112	52	71
London is spent in London	24%	24%	27%	1%	32% h	26%	32%	26%	19%	16%	24%	22%	25%	20%	29% m
Putting suburban rail services under the	60	56	4	6	3	6	9	6	21	2	8	9	51	27	33
control of Transport for London	12%	12%	7%	35%	4%	5%	13%	10%	17% de	6%	22% dei	18%	11%	10%	13%
Giving the Mayor more powers to	59	54	6	-	6	12	6	3	18	9	6	3	57	35	24
encourage the building of new homes in	12%	12%	11%	-	9%	12%	9%	5%	15%	30%	15%	6%	13%	14%	10%
London										defg					
Giving the Mayor more control over	22	19	3	*	2	7	8	1	1	1	*	1	21	14	8
healthcare provision in London	4%	4%	6%	2%	3%	7%		3%	1%	4%	1%	2%	5%	5%	3%
							dghj								



LCCI - London Tomorrow 2019 – Wave 3 Q6A\_1. After the UK leaves the European Union, which of the following do you think will be most important to ensure London is successful?

Most important Base: All business leaders

		BUSINES	SS SIZE				INDU	STRY				MANUFACTURIN	G/SERVICES	LOCA	TION
	Total	0-9	10+	Agriculture, forestry & fishing / production	Construction / property	Motor trades / wholesale / retail / transport & storage / accommodation & food services	Information & communication	Finance & insurance / business administration and support	Professional, scientific & technical	Public administration and defence / education / health	Arts, entertainment, recreation and other services	Manufacturing	Services	Inner London	Outer London
Significance Level: 95%		а	b	*c	d	e	f	g	h	i	j	k	I	m	n
Unweighted Total	502	345	157	17	73	107	42	63	99	36	65	54	448	278	224
Weighted Total	502	450	52	18	70	104	67	57	119	30	38	49	453	256	246
	100%	100%	100%	100%	100%	100%	100%	100%	100%	100%	100%	100%	100%	100%	100%
Giving the Mayor more control over tax	18	13	5	1	2	8	3	1	3	*	*	3	16	11	8
levels in London	4%	3%	10% a	5%	2%	7% j	5%	2%	3%	*	1%	5%	3%	4%	3%
Giving the Mayor more control over	13	10	3	-	1	6	3	-	2	1	*	1	12	9	4
education provision in London	3%	2%	5%	-	1%	6%	4%	-	1%	4%	*	1%	3%	3%	2%
Don't know	68	63	6	3	14	13	3	11	15	2	7	7	61	38	30
	14%	14%	11%	18%	20%	13%	4%	20%	13%	5%	18%	15%	13%	15%	12%
					fi			f			f				



LCCI - London Tomorrow 2019 – Wave 3 Q6A\_2. After the UK leaves the European Union, which of the following do you think will be most important to ensure London is successful?

### Second most important Base: All business leaders

		BUSINE	SS SIZE				INDUS	STRY				MANUFACTURIN	G/SERVICES	LOCA	TION
				Agriculture, forestry & fishing /	Construction /	Motor trades / wholesale / retail / transport & storage / accommodation	Information &	Finance & insurance / business administration	Professional, scientific &	Public administration and defence / education /	Arts, entertainment, recreation and			Inner	Outer
	Total	0-9	10+	production	property	& food services	communication	and support	technical	health	other services	Manufacturing	Services	London	London
Significance Level: 95%		а	b	*c	d	e	f	g	h	i	j	k	I	m	n
Unweighted Total	502	345	157	17	73	107	42	63	99	36	65	54	448	278	224
Weighted Total	502 100%	450 100%	52 100%	18 100%	70 100%	104 100%	67 100%	57 100%	119 100%	30 100%	38 100%	49 100%	453 100%	256 100%	246 100%
Ensuring that more of the tax collected in London is spent in London	95 19%	84 19%	11 21%	7 36%	13 18%	17 16%	9 14%	11 19%	24 20%	9 31%	6 16%	14 28%	81 18%	53 21%	42 17%
Allowing London to set its own immigration	88	80	8	2	14	24	11	10	13	3	11	8	80	39	49
targets for people with key skills (e.g. in technology or medicine)	17%	18%	15%	12%	20%	23% h	17%	17%	11%	12%	29% h	15%	18%	15%	20%
Putting suburban rail services under the	74	69	5	1	10	12	15	6	17	7	7	8	66	27	47
control of Transport for London	15%	15% b	9%	5%	14%	12%	22%	11%	14%	23%	18%	16%	15%	10%	19% m
Giving the Mayor more powers to	50	41	9	*	7	16	3	3	16	1	4	3	47	29	21
encourage the building of new homes in London	10%	9%	17% a	1%	10%	15%	5%	6%	13%	3%	11%	6%	10%	11%	9%
Giving the Mayor more control over	36	30	6	-	4	6	9	5	9	1	2	4	33	25	12
healthcare provision in London	7%	7%	11%	-	5%	6%	13%	9%	8%	3%	7%	7%	7%	10% n	5%

Columns Tested: a,b - c,d,e,f,g,h,i,j - k,l - m,n



Online fieldwork: 11th - 20th March 2019

-Page 110

LCCI - London Tomorrow 2019 – Wave 3 Q6A\_2. After the UK leaves the European Union, which of the following do you think will be most important to ensure London is successful?

### Second most important Base: All business leaders

		BUSINE	SS SIZE				INDU	STRY				MANUFACTURIN	G/SERVICES	LOCA	TION
	Total	0-9	10+	Agriculture, forestry & fishing / production	Construction / property	Motor trades / wholesale / retail / transport & storage / accommodation & food services	Information & communication	Finance & insurance / business administration and support	Professional, scientific & technical	Public administration and defence / education / health	Arts, entertainment, recreation and other services	Manufacturing	Services	Inner London	Outer London
Significance Level: 95%	. otai	a	b	*C	d	e	f	g	h	i	j	k		m	n
Unweighted Total	502	345	157	17	73	107	42	63	99	36	65	54	448	278	224
Weighted Total	502 100%	450 100%	52 100%	18 100%	70 100%	104 100%	67 100%	57 100%	119 100%	30 100%	38 100%	49 100%	453 100%	256 100%	246 100%
Giving the Mayor more control over education provision in London	32 6%	30 7%	3 6%	-	3 4%	7 7% j	11 16% dgj	* 1%	9 7% j	3 9% gj	-	-	32 7% k	14 5%	18 7%
Giving the Mayor more control over tax levels in London	26 5%	21 5%	5 9% a	-	4 5%	4 4%	4 7%	6 11% hj	2 2%	4 14% ehj	1 2%	1 2%	25 5%	18 7% n	7 3%
Don't know	68 14%	63 14%	6 11%	3 18%	14 20% fi	13 13%	3 4%	11 20% f	15 13%	2 5%	7 18% f	7 15%	61 13%	38 15%	30 12%
None of the above	33 7%	31 7% b	1 2%	5 28%	3 4%	4 4%	2 3%	4 7% j	14 12% eij	-	-	5 10%	28 6%	14 5%	19 8%

Columns Tested: a,b - c,d,e,f,g,h,i,j - k,l - m,n



Online fieldwork: 11th - 20th March 2019

-Page 111

LCCI - London Tomorrow 2019 – Wave 3 Q6A\_3. After the UK leaves the European Union, which of the following do you think will be most important to ensure London is successful?

### Third most important Base: All business leaders

		BUSINE	SS SIZE				INDUS	STRY				MANUFACTURIN	G/SERVICES	LOCA	TION
	Total	0-9	10+	Agriculture, forestry & fishing / production	Construction /	Motor trades / wholesale / retail / transport & storage / accommodation & food services	Information & communication	Finance & insurance / business administration and support	Professional, scientific & technical	Public administration and defence / education / health	Arts, entertainment, recreation and other services	Manufacturing	Services	Inner London	Outer London
Significance Level: 95%	Total	0-3 a	b	*c	d	e e	f	g	h	i	j	k		m	n
Unweighted Total	502	345	157	17	73	107	42	63	99	36	65	54	448	278	224
Weighted Total	502 100%	450 100%	52 100%	18 100%	70 100%	104 100%	67 100%	57 100%	119 100%	30 100%	38 100%	49 100%	453 100%	256 100%	246 100%
Putting suburban rail services under the control of Transport for London	84 17%	73 16%	11 21%	2 10%	21 29% efhj	15 14%	7 10%	11 20%	20 17%	6 21%	3 9%	10 21%	74 16%	43 17%	41 17%
Giving the Mayor more powers to encourage the building of new homes in London	71 14%	63 14%	8 16%	3 17%	4 6%	11 11%	13 20% d	11 19% d	14 12%	7 25% de	6 17% d	6 12%	65 14%	34 13%	38 15%
Ensuring that more of the tax collected in London is spent in London	55 11%	50 11%	5 10%	-	8 12%	19 18% g	5 8%	4 7%	12 10%	2 8%	5 13%	4 8%	51 11%	25 10%	29 12%
Allowing London to set its own immigration targets for people with key skills (e.g. in technology or medicine)	53 11%	49 11%	4 8%	-	7 10%	13 13%	11 16%	3 5%	13 11%	2 6%	4 10%	5 11%	48 11%	18 7%	35 14% m
Giving the Mayor more control over education provision in London	45 9%	38 9%	6 12%	2 9%	3 5%	9 9%	9 13% h	4 7%	5 4%	6 20% dh	7 19% dh	4 8%	41 9%	29 11%	16 7%

Columns Tested: a,b - c,d,e,f,g,h,i,j - k,l - m,n



Online fieldwork: 11th - 20th March 2019

LCCI - London Tomorrow 2019 – Wave 3 Q6A\_3. After the UK leaves the European Union, which of the following do you think will be most important to ensure London is successful?

### Third most important Base: All business leaders

		BUSINE	SS SIZE				INDU	STRY				MANUFACTURIN	G/SERVICES	LOCA	TION
	Total	0-9	10+	Agriculture, forestry & fishing / production	Construction /	Motor trades / wholesale / retail / transport & storage / accommodation & food services	Information & communication	Finance & insurance / business administration and support	Professional, scientific & technical	Public administration and defence / education / health	Arts, entertainment, recreation and other services	Manufacturing	Services	Inner London	Outer London
Significance Level: 95%		а	b	*c	d	е	f	g	h	i	j	k	I	m	n
Unweighted Total	502	345	157	17	73	107	42	63	99	36	65	54	448	278	224
Weighted Total	502 100%	450 100%	52 100%	18 100%	70 100%	104 100%	67 100%	57 100%	119 100%	30 100%	38 100%	49 100%	453 100%	256 100%	246 100%
Giving the Mayor more control over	41	36	5	2	5	7	11	2	11	1	2	3	38	25	17
healthcare provision in London	8%	8%	10%	9%	7%	7%	16% gj	4%	10%	5%	4%	6%	8%	10%	7%
Giving the Mayor more control over tax	36	32	4	-	1	10	7	5	9	2	3	1	35	24	12
levels in London	7%	7%	7%	-	1%	9% d	10% d	9% d	8% d	6%	7%	1%	8%	9%	5%
Don't know	68	63	6	3	14	13	3	11	15	2	7	7	61	38	30
	14%	14%	11%	18%	20% fi	13%	4%	20% f	13%	5%	18% f	15%	13%	15%	12%
None of the above	48	46	2	7	7	6	2	5	19	1	1	8	40	20	28
	10%	10% b	4%	37%	9%	5%	3%	9%	16% efj	5%	3%	16%	9%	8%	11%

Columns Tested: a,b - c,d,e,f,g,h,i,j - k,l - m,n



Online fieldwork: 11th - 20th March 2019

LCCI - London Tomorrow 2019 – Wave 3 Q6A\_TOP 3. After the UK leaves the European Union, which of the following do you think will be most important to ensure London is successful?

### NET: TOP 3 IMPORTANT SUMMARY Base: All business leaders

		BUSINE	SS SIZE				INDU	STRY				MANUFACTURIN	G/SERVICES	LOCA	TION
	Total	0-9	10+	Agriculture, forestry & fishing / production	Construction /	Motor trades / wholesale / retail / transport & storage / accommodation & food services	Information & communication	Finance & insurance / business administration and support	Professional, scientific & technical	Public administration and defence / education / health	Arts, entertainment, recreation and other services	Manufacturing	Services	Inner London	Outer London
Significance Level: 95%	. otai	a	b	*C	d	e	f	g	h	i	j	k		m	n
Unweighted Total	502	345	157	17	73	107	42	63	99	36	65	54	448	278	224
Weighted Total	502	450	52	18	70	104	67	57	119	30	38	49	453	256	246
	100%	100%	100%	100%	100%	100%	100%	100%	100%	100%	100%	100%	100%	100%	100%
Allowing London to set its own immigration targets for people with key skills (e.g. in technology or medicine)	280 56%	256 57% b	24 45%	9 50%	41 59%	63 61%	35 53%	32 56%	62 52%	15 52%	22 57%	28 57%	252 56%	127 49%	153 62% m
Ensuring that more of the tax collected in London is spent in London	273 54%	243 54%	30 58%	7 37%	43 62%	63 60%	36 54%	29 51%	59 49%	16 55%	20 53%	29 58%	245 54%	131 51%	142 58%
Putting suburban rail services under the control of Transport for London	218 43%	198 44%	19 37%	9 50%	33 47% e	33 31%	30 45%	23 40%	57 48% e	15 49%	18 49% e	27 55%	191 42%	97 38%	121 49% m
Giving the Mayor more powers to encourage the building of new homes in London	181 36%	158 35%	23 44%	3 18%	17 25%	39 38%	23 34%	17 30%	48 40% d	17 58% defg	16 43% d	12 24%	169 37% k	98 38%	83 34%
Giving the Mayor more control over healthcare provision in London	100 20%	86 19%	14 27%	2 11%	11 15%	20 20%	28 42% deghij	9 16%	22 18%	3 12%	4 12%	8 16%	92 20%	64 25% n	36 15%

Prepared by ComRes Ltd



LCCI - London Tomorrow 2019 – Wave 3 Q6A\_TOP 3. After the UK leaves the European Union, which of the following do you think will be most important to ensure London is successful?

### NET: TOP 3 IMPORTANT SUMMARY Base: All business leaders

		BUSINE	SS SIZE				INDUS	TRY				MANUFACTURIN	G/SERVICES	LOCA	TION
	Total	0-9	10+	Agriculture, forestry & fishing / production	Construction / property	Motor trades / wholesale / retail / transport & storage / accommodation & food services	Information & communication	Finance & insurance / business administration and support	Professional, scientific & technical	Public administration and defence / education / health	Arts, entertainment, recreation and other services	Manufacturing	Services	Inner London	Outer London
Significance Level: 95%		а	b	*c	d	e	f	g	h	i	j	k	Ι	m	n
Unweighted Total	502	345	157	17	73	107	42	63	99	36	65	54	448	278	224
Weighted Total	502 100%	450 100%	52 100%	18 100%	70 100%	104 100%	67 100%	57 100%	119 100%	30 100%	38 100%	49 100%	453 100%	256 100%	246 100%
Giving the Mayor more control over education provision in London	90 18%	78 17%	12 23%	2 9%	7 10%	23 22% dg	22 33% dgh	5 8%	15 12%	10 33% dgh	7 19%	5 9%	85 19%	51 20%	39 16%
Giving the Mayor more control over tax levels in London	80 16%	66 15%	14 27% a	1 5%	6 9%	22 21% d	14 21%	13 23% dj	14 12%	6 20%	4 10%	4 9%	76 17%	53 21% n	27 11%
Don't know	68 14%	63 14%	6 11%	3 18%	14 20% fi	13 13%	3 4%	11 20% f	15 13%	2 5%	7 18% f	7 15%	61 13%	38 15%	30 12%

Columns Tested: a,b - c,d,e,f,g,h,i,j - k,l - m,n



Online fieldwork: 11th - 20th March 2019

Table 92/2

LCCI - London Tomorrow 2019 – Wave 3 Q6A\_NOT TOP 3. After the UK leaves the European Union, which of the following do you think will be most important to ensure London is successful?

### NET: NOT TOP 3 IMPORTANT SUMMARY Base: All business leaders

		BUSINE	SS SIZE				MANUFACTURIN	G/SERVICES	LOCA	TION					
	Total	0-9	10+	Agriculture, forestry & fishing / production	Construction /	Motor trades / wholesale / retail / transport & storage / accommodation & food services	Information & communication	Finance & insurance / business administration and support	Professional, scientific & technical	Public administration and defence / education / health	Arts, entertainment, recreation and other services	Manufacturing	Services	Inner London	Outer London
Significance Level: 95%		а	b	*c	d	e	f	g	h	i	j	k	I	m	n
Unweighted Total	502	345	157	17	73	107	42	63	99	36	65	54	448	278	224
Weighted Total	502 100%	450 100%	52 100%	18 100%	70 100%	104 100%	67 100%	57 100%	119 100%	30 100%	38 100%	49 100%	453 100%	256 100%	246 100%
Giving the Mayor more control over tax levels in London	354 71%	322 71% b	32 62%	14 77%	50 71%	69 66%	50 75%	33 57%	89 75% g	22 75%	27 72%	37 76%	317 70%	165 64%	189 77% m
Giving the Mayor more control over education provision in London	344 69%	309 69%	35 67%	13 73%	49 70%	68 65%	42 63%	41 72%	89 75%	18 62%	24 63%	37 75%	307 68%	166 65%	178 72%
Giving the Mayor more control over healthcare provision in London	334 67%	302 67%	33 62%	13 70%	45 65%	71 68%	36 54%	37 65%	82 69%	25 83% f	26 70%	34 69%	300 66%	154 60%	180 73% m
Giving the Mayor more powers to encourage the building of new homes in London	253 50%	229 51%	24 46%	12 64%	38 55%	52 50%	42 62% ij	29 50%	55 47%	11 37%	15 39%	30 61%	223 49%	120 47%	133 54%
Putting suburban rail services under the control of Transport for London	216 43%	189 42%	27 52% a	6 31%	23 33%	58 56% dghj	34 51%	23 40%	46 39%	13 45%	12 33%	14 30%	202 45% k	121 47%	95 39%
Ensuring that more of the tax collected in London is spent in London	161 32%	145 32%	16 31%	8 44%	12 18%	28 27%	28 42% d	17 29%	45 38% d	12 40% d	11 29%	13 27%	148 33%	87 34%	74 30%



LCCI - London Tomorrow 2019 – Wave 3 Q6A\_NOT TOP 3. After the UK leaves the European Union, which of the following do you think will be most important to ensure London is successful?

### NET: NOT TOP 3 IMPORTANT SUMMARY Base: All business leaders

		BUSINES	SS SIZE		INDUSTRY								G/SERVICES	LOCA	ATION
	Total	0-9	10+	Agriculture, forestry & fishing / production	Construction / property	Motor trades / wholesale / retail / transport & storage / accommodation & food services	Information & communication	Finance & insurance / business administration and support	Professional, scientific & technical	Public administration and defence / education / health	Arts, entertainment, recreation and other services	Manufacturing	Services	Inner London	Outer London
Significance Level: 95%		а	b	*c	d	е	f	g	h	i	j	k	I	m	n
Unweighted Total	502	345	157	17	73	107	42	63	99	36	65	54	448	278	224
Weighted Total	502 100%	450 100%	52 100%	18 100%	70 100%	104 100%	67 100%	57 100%	119 100%	30 100%	38 100%	49 100%	453 100%	256 100%	246 100%
Allowing London to set its own immigration targets for people with key skills (e.g. in technology or medicine)	154 31%	131 29%	23 44% a	6 32%	15 21%	28 27%	29 43% dgj	14 24%	41 35%	13 43% d	9 24%	14 28%	140 31%	91 36% n	63 26%
Don't know	68 14%	63 14%	6 11%	3 18%	14 20% fi	13 13%	3 4%	11 20% f	15 13%	2 5%	7 18% f	7 15%	61 13%	38 15%	30 12%



LCCI - London Tomorrow 2019 – Wave 3 Q6Aa. After the UK leaves the European Union, which of the following do you think will be most important to ensure London is successful?

### Giving the Mayor more control over tax levels in London Base: All business leaders

		BUSINES	SS SIZE				INDU	STRY				MANUFACTURIN	G/SERVICES	LOCA	TION
	Total	0-9	10+	Agriculture, forestry & fishing / production	Construction /	Motor trades / wholesale / retail / transport & storage / accommodation & food services	Information & communication	Finance & insurance / business administration and support	Professional, scientific & technical	Public administration and defence / education / health	Arts, entertainment, recreation and other services	Manufacturing	Services	Inner London	Outer London
Significance Level: 95%		а	b	*c	d	e	f	g	h	i	j	k	I	m	n
Unweighted Total	502	345	157	17	73	107	42	63	99	36	65	54	448	278	224
Weighted Total	502 100%	450 100%	52 100%	18 100%	70 100%	104 100%	67 100%	57 100%	119 100%	30 100%	38 100%	49 100%	453 100%	256 100%	246 100%
Most important (1)	18 4%	13 3%	5 10% a	1 5%	2 2%	8 7% j	3 5%	1 2%	3 3%	*	* 1%	3 5%	16 3%	11 4%	8 3%
Second most important (2)	26 5%	21 5%	5 9% a	-	4 5%	4 4%	4 7%	6 11% hj	2 2%	4 14% ehj	1 2%	1 2%	25 5%	18 7% n	7 3%
Third most important (3)	36 7%	32 7%	4 7%	-	1 1%	10 9% d	7 10% d	5 9% d	9 8% d	2 6%	3 7%	1 1%	35 8%	24 9%	12 5%
Don't know	68 14%	63 14%	6 11%	3 18%	14 20% fi	13 13%	3 4%	11 20% f	15 13%	2 5%	7 18% f	7 15%	61 13%	38 15%	30 12%
NETS															
Net: Top 3 most important	80 16%	66 15%	14 27% a	1 5%	6 9%	22 21% d	14 21%	13 23% dj	14 12%	6 20%	4 10%	4 9%	76 17%	53 21% n	27 11%
Not top 3 most important	354 71%	322 71% b	32 62%	14 77%	50 71%	69 66%	50 75%	33 57%	89 75% g	22 75%	27 72%	37 76%	317 70%	165 64%	189 77% m
Mean score	2.2	2.3 b	1.9	1.0	1.8	2.1	2.3	2.3	2.4	2.3	2.6	1.5	2.3	2.3	2.2
Standard deviation Standard error	.80 .08	.78 .11	.83 .12	-	.65 .21	.92 .18	.82 .26	.67 .17	.86 .22	.53 .18	.73 .28	.86 .31	.78 .08	.78 .10	.85 .16

Columns Tested: a,b - c,d,e,f,g,h,i,j - k,l - m,n



Online fieldwork: 11th - 20th March 2019

Table 94/1

LCCI - London Tomorrow 2019 – Wave 3 Q6Ab. After the UK leaves the European Union, which of the following do you think will be most important to ensure London is successful?

Ensuring that more of the tax collected in London is spent in London Base: All business leaders

			BUSINE	SS SIZE		INDUSTRY							MANUFACTURIN	G/SERVICES	LOCA	TION
		Total	0-9	10+	Agriculture, forestry & fishing / production	Construction /	Motor trades / wholesale / retail / transport & storage / accommodation & food services	Information & communication	Finance & insurance / business administration and support	Professional, scientific & technical	Public administration and defence / education / health	Arts, entertainment, recreation and other services	Manufacturing	Services	Inner London	Outer London
Significance Level: 95%			а	b	*c	d	е	f	g	h	i	j	k	1	m	n
Unweighted Total		502	345	157	17	73	107	42	63	99	36	65	54	448	278	224
Weighted Total		502 100%	450 100%	52 100%	18 100%	70 100%	104 100%	67 100%	57 100%	119 100%	30 100%	38 100%	49 100%	453 100%	256 100%	246 100%
Most important	(1)	123 24%	109 24%	14 27%	* 1%	23 32% h	27 26%	22 32%	15 26%	23 19%	5 16%	9 24%	11 22%	112 25%	52 20%	71 29% m
Second most important	(2)	95 19%	84 19%	11 21%	7 36%	13 18%	17 16%	9 14%	11 19%	24 20%	9 31%	6 16%	14 28%	81 18%	53 21%	42 17%
Third most important	(3)	55 11%	50 11%	5 10%	-	8 12%	19 18% g	5 8%	4 7%	12 10%	2 8%	5 13%	4 8%	51 11%	25 10%	29 12%
Don't know		68 14%	63 14%	6 11%	3 18%	14 20% fi	13 13%	3 4%	11 20% f	15 13%	2 5%	7 18% f	7 15%	61 13%	38 15%	30 12%
NETS																
Net: Top 3 most important		273 54%	243 54%	30 58%	7 37%	43 62%	63 60%	36 54%	29 51%	59 49%	16 55%	20 53%	29 58%	245 54%	131 51%	142 58%
Not top 3 most important		161 32%	145 32%	16 31%	8 44%	12 18%	28 27%	28 42% d	17 29%	45 38% d	12 40% d	11 29%	13 27%	148 33%	87 34%	74 30%
Mean score Standard deviation Standard error		1.8 .77 .05	1.8 .77 .06	1.7 .76 .08	2.0 .17 .07	1.7 .78 .12	1.9 .85 .11	1.5 .74 .15	1.6 .71 .13	1.8 .76 .10	1.8 .66 .16	1.8 .83 .14	1.8 .69 .13	1.7 .78 .05	1.8 .75 .06	1.7 .79 .07

Columns Tested: a,b - c,d,e,f,g,h,i,j - k,l - m,n



Online fieldwork: 11th - 20th March 2019

-Page 119

LCCI - London Tomorrow 2019 – Wave 3 Q6Ac. After the UK leaves the European Union, which of the following do you think will be most important to ensure London is successful?

Putting suburban rail services under the control of Transport for London Base: All business leaders

			BUSINE	SS SIZE				INDU	STRY				MANUFACTURIN	G/SERVICES	LOCA	TION
		Total	0-9	10+	Agriculture, forestry & fishing / production	Construction /	Motor trades / wholesale / retail / transport & storage / accommodation & food services	Information & communication	Finance & insurance / business administration and support	Professional, scientific & technical	Public administration and defence / education / health	Arts, entertainment, recreation and other services	Manufacturing	Services	Inner London	Outer London
Significance Level: 95%			а	b	*c	d	е	f	g	h	i	j	k	I	m	n
Unweighted Total		502	345	157	17	73	107	42	63	99	36	65	54	448	278	224
Weighted Total		502 100%	450 100%	52 100%	18 100%	70 100%	104 100%	67 100%	57 100%	119 100%	30 100%	38 100%	49 100%	453 100%	256 100%	246 100%
Most important	(1)	60 12%	56 12%	4 7%	6 35%	3 4%	6 5%	9 13%	6 10%	21 17% de	2 6%	8 22% dei	9 18%	51 11%	27 10%	33 13%
Second most important	(2)	74 15%	69 15% b	5 9%	1 5%	10 14%	12 12%	15 22%	6 11%	17 14%	7 23%	7 18%	8 16%	66 15%	27 10%	47 19% m
Third most important	(3)	84 17%	73 16%	11 21%	2 10%	21 29% efhj	15 14%	7 10%	11 20%	20 17%	6 21%	3 9%	10 21%	74 16%	43 17%	41 17%
Don't know		68 14%	63 14%	6 11%	3 18%	14 20% fi	13 13%	3 4%	11 20% f	15 13%	2 5%	7 18% f	7 15%	61 13%	38 15%	30 12%
NETS																
Net: Top 3 most important		218 43%	198 44%	19 37%	9 50%	33 47% e	33 31%	30 45%	23 40%	57 48% e	15 49%	18 49% e	27 55%	191 42%	97 38%	121 49% m
Not top 3 most important		216 43%	189 42%	27 52% a	6 31%	23 33%	58 56% dghj	34 51%	23 40%	46 39%	13 45%	12 33%	14 30%	202 45% k	121 47%	95 39%
Mean score		2.1	2.1	2.4 a	1.5	2.5 h	2.3	1.9	2.2	2.0	2.3	1.7	2.1	2.1	2.2	2.1
Standard deviation Standard error		.81 .06	.80 .07	.81 .11	.84 .30	.65 .12	.75 .13	.72 .17	.84 .18	.85 .12	.69 .19	.78 .14	.86 .17	.80 .06	.84 .08	.78 .08



LCCI - London Tomorrow 2019 – Wave 3 Q6Ad. After the UK leaves the European Union, which of the following do you think will be most important to ensure London is successful?

Giving the Mayor more powers to encourage the building of new homes in London Base: All business leaders

			BUSINE	SS SIZE				INDU	STRY				MANUFACTURIN	G/SERVICES	LOCA	TION
		Total	0-9	10+	Agriculture, forestry & fishing / production	Construction / property	Motor trades / wholesale / retail / transport & storage / accommodation & food services	Information & communication	Finance & insurance / business administration and support	Professional, scientific & technical	Public administration and defence / education / health	Arts, entertainment, recreation and other services	Manufacturing	Services	Inner London	Outer London
Significance Level: 95%			а	b	*c	d	e	f	g	h	i	j	k	I	m	n
Unweighted Total		502	345	157	17	73	107	42	63	99	36	65	54	448	278	224
Weighted Total		502 100%	450 100%	52 100%	18 100%	70 100%	104 100%	67 100%	57 100%	119 100%	30 100%	38 100%	49 100%	453 100%	256 100%	246 100%
Most important	(1)	59 12%	54 12%	6 11%	-	6 9%	12 12%	6 9%	3 5%	18 15%	9 30% defg	6 15%	3 6%	57 13%	35 14%	24 10%
Second most important	(2)	50 10%	41 9%	9 17% a	* 1%	7 10%	16 15%	3 5%	3 6%	16 13%	1 3%	4 11%	3 6%	47 10%	29 11%	21 9%
Third most important	(3)	71 14%	63 14%	8 16%	3 17%	4 6%	11 11%	13 20% d	11 19% d	14 12%	7 25% de	6 17% d	6 12%	65 14%	34 13%	38 15%
Don't know		68 14%	63 14%	6 11%	3 18%	14 20% fi	13 13%	3 4%	11 20% f	15 13%	2 5%	7 18% f	7 15%	61 13%	38 15%	30 12%
NETS																
Net: Top 3 most important		181 36%	158 35%	23 44%	3 18%	17 25%	39 38%	23 34%	17 30%	48 40% d	17 58% defg	16 43% d	12 24%	169 37% k	98 38%	83 34%
Not top 3 most important		253 50%	229 51%	24 46%	12 64%	38 55%	52 50%	42 62% ij	29 50%	55 47%	11 37%	15 39%	30 61%	223 49%	120 47%	133 54%
Mean score Standard deviation Standard error		2.1 .85 .06	2.1 .86 .08	2.1 .80 .10	3.0 .23 .10	1.9 .79 .18	2.0 .78 .12	2.3 .90 .25	2.5 .78 .18	1.9 .82 .13	1.9 1.00 .23	2.0 .89 .17	2.3 .87 .22	2.1 .85 .07	2.0 .84 .08	2.2 .85 .10



LCCI - London Tomorrow 2019 – Wave 3 Q6Ae. After the UK leaves the European Union, which of the following do you think will be most important to ensure London is successful?

Allowing London to set its own immigration targets for people with key skills (e.g. in technology or medicine) Base: All business leaders

		BUS	INESS SIZE				INDU	STRY				MANUFACTURIN	G/SERVICES	LOCA	TION
	Tota	ıl 0-9	10+	Agriculture, forestry & fishing / production	Construction /	Motor trades / wholesale / retail / transport & storage / accommodation & food services	Information & communication	Finance & insurance / business administration and support	Professional, scientific & technical	Public administration and defence / education / health	Arts, entertainment, recreation and other services	Manufacturing	Services	Inner London	Outer London
Significance Level: 95%			a b	*C	d	e	f	g	h	i	j	k		m	n
Unweighted Total	50	2 34	5 157	17	73	107	42	63	99	36	65	54	448	278	224
Weighted Total	50 10		i0 52 10% 100%	18 100%	70 100%	104 100%	67 100%	57 100%	119 100%	30 100%	38 100%	49 100%	453 100%	256 100%	246 100%
Most important (1			27 12 28% 22%	7 38%	20 29%	26 25%	13 20%	20 35% j	36 30%	10 34%	7 19%	15 31%	124 27%	70 27%	69 28%
Second most important (2			0 8 8% 15%	2 12%	14 20%	24 23% h	11 17%	10 17%	13 11%	3 12%	11 29% h	8 15%	80 18%	39 15%	49 20%
Third most important (3			9 4 1% 8%	, -	7 10%	13 13%	11 16%	3 5%	13 11%	2 6%	4 10%	5 11%	48 11%	18 7%	35 14% m
Don't know	6		53 6 4% 11%	3 18%	14 20% fi	13 13%	3 4%	11 20% f	15 13%	2 5%	7 18% f	7 15%	61 13%	38 15%	30 12%
NETS															
Net: Top 3 most important	28 5	5% 5	i6 24 i7% 45% b	9 50%	41 59%	63 61%	35 53%	32 56%	62 52%	15 52%	22 57%	28 57%	252 56%	127 49%	153 62% m
Not top 3 most important	15 3		1 23 9% 44% a	6 32%	15 21%	28 27%	29 43% dgj	14 24%	41 35%	13 43% d	9 24%	14 28%	140 31%	91 36% n	63 26%
Mean score	1.	7   1	.7 1.7	1.2	1.7	1.8	1.9	1.5	1.6	1.5	1.8	1.7	1.7	1.6	1.8
Standard deviation Standard error	.7 .0		77.77 15.09	.45 .15	.76 .12	g .77 .10	.84 .18	.67 .11	.82 .12	.71 .17	g .70 .12	.80 .15	.77 .05	.73 .06	m .80 .07

Columns Tested: a,b - c,d,e,f,g,h,i,j - k,l - m,n



LCCI - London Tomorrow 2019 – Wave 3 Q6Af. After the UK leaves the European Union, which of the following do you think will be most important to ensure London is successful?

### Giving the Mayor more control over education provision in London Base: All business leaders

			BUSINE	SS SIZE				INDU	STRY				MANUFACTURIN	G/SERVICES	LOCA	ATION
		Total	0-9	10+	Agriculture, forestry & fishing / production	Construction / property	Motor trades / wholesale / retail / transport & storage / accommodation & food services	Information & communication	Finance & insurance / business administration and support	Professional, scientific & technical	Public administration and defence / education / health	Arts, entertainment, recreation and other services	Manufacturing	Services	Inner London	Outer London
Significance Level: 95%			а	b	*c	d	e	f	g	h	i	j	k	I	m	n
Unweighted Total		502	345	157	17	73	107	42	63	99	36	65	54	448	278	224
Weighted Total		502 100%	450 100%	52 100%	18 100%	70 100%	104 100%	67 100%	57 100%	119 100%	30 100%	38 100%	49 100%	453 100%	256 100%	246 100%
Most important	(1)	13 3%	10 2%	3 5%	-	1 1%	6 6%	3 4%	-	2 1%	1 4%	*	1 1%	12 3%	9 3%	4 2%
Second most important	(2)	32 6%	30 7%	3 6%	:	3 4%	7 7% j	11 16% dgj	* 1%	9 7% j	3 9% gj	-	:	32 7% k	14 5%	18 7%
Third most important	(3)	45 9%	38 9%	6 12%	2 9%	3 5%	9 9%	9 13% h	4 7%	5 4%	6 20% dh	7 19% dh	4 8%	41 9%	29 11%	16 7%
Don't know		68 14%	63 14%	6 11%	3 18%	14 20% fi	13 13%	3 4%	11 20% f	15 13%	2 5%	7 18% f	7 15%	61 13%	38 15%	30 12%
NETS																
Net: Top 3 most important		90 18%	78 17%	12 23%	2 9%	7 10%	23 22% dg	22 33% dgh	5 8%	15 12%	10 33% dgh	7 19%	5 9%	85 19%	51 20%	39 16%
Not top 3 most important		344 69%	309 69%	35 67%	13 73%	49 70%	68 65%	42 63%	41 72%	89 75%	18 62%	24 63%	37 75%	307 68%	166 65%	178 72%
Mean score Standard deviation Standard error		2.4 .72 .07	2.4 .70 .09	2.3 .85 .14	3.0 - -	2.4 .71 .21	2.1 .83 .17	2.3 .69 .19	2.9 .32 .12	2.2 .63 .18	2.5 .75 .21	3.0 .30 .09	2.7 .77 .27	2.3 .72 .08	2.4 .77 .10	2.3 .66 .12

Columns Tested: a,b - c,d,e,f,g,h,i,j - k,l - m,n



-Page 123

LCCI - London Tomorrow 2019 – Wave 3 Q6Ag. After the UK leaves the European Union, which of the following do you think will be most important to ensure London is successful?

### Giving the Mayor more control over healthcare provision in London Base: All business leaders

			BUSINES	SS SIZE				INDU	STRY				MANUFACTURIN	IG/SERVICES	LOCA	TION
		Total	0-9	10+	Agriculture, forestry & fishing / production	Construction /	Motor trades / wholesale / retail / transport & storage / accommodation & food services	Information & communication	Finance & insurance / business administration and support	Professional, scientific & technical	Public administration and defence / education / health	Arts, entertainment, recreation and other services	Manufacturing	Services	Inner London	Outer London
Significance Level: 95%		Total	a	b	*C	d	e	f	g g	h	i	j	k	I	m	n
Unweighted Total		502	345	157	17	73	107	42	63	99	36	65	54	448	278	224
Weighted Total		502 100%	450 100%	52 100%	18 100%	70 100%	104 100%	67 100%	57 100%	119 100%	30 100%	38 100%	49 100%	453 100%	256 100%	246 100%
Most important	(1)	22 4%	19 4%	3 6%	* 2%	2	7 7%	8 13%	1	1 1%	1	* 1%	1 2%	21 5%	14 5%	8 3%
		4%	4%	0%	2%	3%	1%	dghj	3%	1%	4%	1%	2%	5%	5%	3%
Second most important	(2)	36 7%	30 7%	6 11%	-	4 5%	6 6%	9 13%	5 9%	9 8%	1 3%	2 7%	4 7%	33 7%	25 10% n	12 5%
Third most important	(3)	41 8%	36 8%	5 10%	2 9%	5 7%	7 7%	11 16% gj	2 4%	11 10%	1 5%	2 4%	3 6%	38 8%	25 10%	17 7%
Don't know		68 14%	63 14%	6 11%	3 18%	14 20% fi	13 13%	3 4%	11 20% f	15 13%	2 5%	7 18% f	7 15%	61 13%	38 15%	30 12%
NETS																
Net: Top 3 most important		100 20%	86 19%	14 27%	2 11%	11 15%	20 20%	28 42% deghij	9 16%	22 18%	3 12%	4 12%	8 16%	92 20%	64 25% n	36 15%
Not top 3 most important		334 67%	302 67%	33 62%	13 70%	45 65%	71 68%	36 54%	37 65%	82 69%	25 83% f	26 70%	34 69%	300 66%	154 60%	180 73% m
Mean score Standard deviation Standard error		2.2 .78 .07	2.2 .78 .10	2.1 .78 .11	2.7 1.05 .61	2.3 .81 .19	2.0 .85 .16	2.1 .84 .20	2.1 .67 .19	2.5 .63 .14	2.1 1.01 .41	2.3 .67 .21	2.2 .74 .19	2.2 .78 .08	2.2 .77 .09	2.2 .80 .13

Columns Tested: a,b - c,d,e,f,g,h,i,j - k,l - m,n




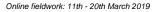
Online fieldwork: 11th - 20th March 2019

LCCI - London Tomorrow 2019 – Wave 3 Q6B\_SUM. After the UK leaves the European Union, which of the following do you think will be most important to ensure London is successful?

SUMMARY TABLE Base: All business leaders excl. don't know

							NETS	
	Total	Most important	Second most important	Third most important	Don't know	Top 3 most important	Not top 3 most important	Mean
Allowing London to set its own immigration targets for	434	139	88	53	-	280	154	1.7
people with key skills (e.g. in technology or medicine)	100%	32%	20%	12%	-	65%	35%	
Ensuring that more of the tax collected in London is spent	434	123	95	55	-	273	161	1.8
in London	100%	28%	22%	13%	-	63%	37%	
Putting suburban rail services under the control of	434	60	74	84	-	218	216	2.1
Transport for London	100%	14%	17%	19%	-	50%	50%	
Giving the Mayor more powers to encourage the building	434	59	50	71	-	181	253	2.1
of new homes in London	100%	14%	12%	16%	-	42%	58%	
Giving the Mayor more control over healthcare provision in	434	22	36	41	-	100	334	2.2
London	100%	5%	8%	10%	-	23%	77%	
Giving the Mayor more control over education provision in	434	13	32	45	-	90	344	2.4
London	100%	3%	7%	10%	-	21%	79%	
Giving the Mayor more control over tax levels in London	434	18	26	36	-	80	354	2.2
	100%	4%	6%	8%	-	18%	82%	







LCCI - London Tomorrow 2019 – Wave 3 Q6B\_1. After the UK leaves the European Union, which of the following do you think will be most important to ensure London is successful?

Most important Base: All business leaders excl. don't know

	ſ	BUSINE	SS SIZE				INDU	STRY				MANUFACTURIN	G/SERVICES	LOCA	TION
	Total	0-9	10+	Agriculture, forestry & fishing / production	Construction /	Motor trades / wholesale / retail / transport & storage / accommodation & food services	Information & communication	Finance & insurance / business administration and support	Professional, scientific & technical	Public administration and defence / education / health	Arts, entertainment, recreation and other services	Manufacturing	Services	Inner London	Outer London
Significance Level: 95%	Total	a	b	*C	d	e	f	g	h	i	j	k		m	n
Unweighted Total	434	294	140	14	61	95	40	52	86	33	53	47	387	238	196
Weighted Total	434 100%	387 100%	47 100%	15 100%	56 100%	91 100%	64 100%	46 100%	103 100%	28 100%	31 100%	42 100%	392 100%	218 100%	216 100%
Allowing London to set its own immigration targets for people with key skills (e.g. in technology or medicine)	139 32%	127 33%	12 25%	7 47%	20 36%	26 28%	13 20%	20 43% fj	36 35%	10 36%	7 23%	15 36%	124 32%	70 32%	69 32%
Ensuring that more of the tax collected in London is spent in London	123 28%	109 28%	14 31%	* 1%	23 41% hi	27 29%	22 34%	15 32%	23 22%	5 17%	9 29%	11 25%	112 29%	52 24%	71 33% m
Putting suburban rail services under the control of Transport for London	60 14%	56 14%	4 8%	6 43%	3 5%	6 6%	9 13%	6 12%	21 20% de	2 6%	8 27% dei	9 21%	51 13%	27 12%	33 15%
Giving the Mayor more powers to encourage the building of new homes in London	59 14%	54 14%	6 12%	-	6 11%	12 13%	6 10%	3 6%	18 17%	9 31% defg	6 18%	3 7%	57 14%	35 16%	24 11%
Giving the Mayor more control over healthcare provision in London	22 5%	19 5%	3 7%	* 2%	2 4%	7 8%	8 13% hj	1 3%	1 1%	1 4%	* 1%	1 3%	21 5%	14 6%	8 4%

Columns Tested: a,b - c,d,e,f,g,h,i,j - k,l - m,n



Online fieldwork: 11th - 20th March 2019

Table 102/1

LCCI - London Tomorrow 2019 – Wave 3 Q6B\_1. After the UK leaves the European Union, which of the following do you think will be most important to ensure London is successful?

Most important Base: All business leaders excl. don't know

		BUSINES	SS SIZE				INDU	STRY				MANUFACTURIN	G/SERVICES	LOCA	TION
	Total	0-9	10+	Agriculture, forestry & fishing / production	Construction / property	Motor trades / wholesale / retail / transport & storage / accommodation & food services	Information & communication	Finance & insurance / business administration and support	Professional, scientific & technical	Public administration and defence / education / health	Arts, entertainment, recreation and other services	Manufacturing	Services	Inner London	Outer London
Significance Level: 95%		а	b	*c	d	e	f	g	h	i	j	k	I	m	n
Unweighted Total	434	294	140	14	61	95	40	52	86	33	53	47	387	238	196
Weighted Total	434 100%	387 100%	47 100%	15 100%	56 100%	91 100%	64 100%	46 100%	103 100%	28 100%	31 100%	42 100%	392 100%	218 100%	216 100%
Giving the Mayor more control over tax	18	13	5	1	2	8	3	1	3	*	*	3	16	11	8
levels in London	4%	3%	12% a	6%	3%	9%	5%	3%	3%	*	1%	6%	4%	5%	3%
Giving the Mayor more control over education provision in London	13 3%	10 3%	3 6%	-	1 1%	6 7%	3 5%	-	2 2%	1 5%	*	1 2%	12 3%	9 4%	4 2%

Columns Tested: a,b - c,d,e,f,g,h,i,j - k,l - m,n



Table 102/2

LCCI - London Tomorrow 2019 – Wave 3 Q6B\_2. After the UK leaves the European Union, which of the following do you think will be most important to ensure London is successful?

Second most important Base: All business leaders excl. don't know

		BUSINE	SS SIZE				INDU	STRY				MANUFACTURIN	G/SERVICES	LOCA	TION
				Agriculture, forestry &		Motor trades / wholesale / retail / transport & storage /		Finance & insurance / business	Professional,	Public administration and defence /	Arts, entertainment,				
	Total	0-9	10+	fishing / production	Construction / property	accommodation & food services	Information & communication	administration and support	scientific & technical	education / health	recreation and other services	Manufacturing	Services	Inner London	Outer London
Significance Level: 95%		а	b	*c	d	e	f	g	h	i	j	k	I	m	n
Unweighted Total	434	294	140	14	61	95	40	52	86	33	53	47	387	238	196
Weighted Total	434 100%	387 100%	47 100%	15 100%	56 100%	91 100%	64 100%	46 100%	103 100%	28 100%	31 100%	42 100%	392 100%	218 100%	216 100%
Ensuring that more of the tax collected in	95	84	11	7	13	17	9	11	24	9	6	14	81	53	42
London is spent in London	22%	22%	23%	45%	23%	19%	14%	23%	23%	33%	20%	33%	21%	24%	20%
Allowing London to set its own immigration	88	80	8	2	14	24	11	10	13	3	11	8	80	39	49
targets for people with key skills (e.g. in technology or medicine)	20%	21%	17%	14%	25% h	26% h	17%	21%	12%	12%	35% hi	18%	20%	18%	23%
Putting suburban rail services under the	74	69	5	1	10	12	15	6	17	7	7	8	66	27	47
control of Transport for London	17%	18% b	10%	6%	17%	13%	23%	13%	16%	24%	21%	19%	17%	12%	22% m
Giving the Mayor more powers to	50	41	9	*	7	16	3	3	16	1	4	3	47	29	21
encourage the building of new homes in London	12%	11%	19% a	1%	12%	17% i	5%	7%	15%	3%	13%	7%	12%	13%	10%
Giving the Mayor more control over	36	30	6	-	4	6	9	5	9	1	2	4	33	25	12
healthcare provision in London	8%	8%	12%	-	6%	7%	14%	12%	9%	3%	8%	9%	8%	11% n	5%

Prepared by ComRes Ltd

Columns Tested: a,b - c,d,e,f,g,h,i,j - k,l - m,n



Online fieldwork: 11th - 20th March 2019

LCCI - London Tomorrow 2019 – Wave 3 Q6B\_2. After the UK leaves the European Union, which of the following do you think will be most important to ensure London is successful?

Second most important Base: All business leaders excl. don't know

	]	BUSINE	SS SIZE		INDUSTRY									LOCA	TION
	Total	0-9	10+	Agriculture, forestry & fishing / production	Construction / property	Motor trades / wholesale / retail / transport & storage / accommodation & food services	Information & communication	Finance & insurance / business administration and support	Professional, scientific & technical	Public administration and defence / education / health	Arts, entertainment, recreation and other services	Manufacturing	Services	Inner London	Outer London
Significance Level: 95%		а	b	*c	d	е	f	g	h	i	j	k	I	m	n
Unweighted Total	434	294	140	14	61	95	40	52	86	33	53	47	387	238	196
Weighted Total	434 100%	387 100%	47 100%	15 100%	56 100%	91 100%	64 100%	46 100%	103 100%	28 100%	31 100%	42 100%	392 100%	218 100%	216 100%
Giving the Mayor more control over	32	30	3	-	3	7	11	*	9	3	-	-	32	14	18
education provision in London	7%	8%	6%	-	5%	8%		1%	8%	10%	-	-	8%	6%	9%
						j	gj		j	j			k		
Giving the Mayor more control over tax	26	21	5	-	4	4	4	6	2	4	1	1	25	18	7
levels in London	6%	5%	11%	-	7%	5%	7%		2%	15%	3%	2%	6%	8%	3%
			а					ehj		hj				n	
None of the above	33	31	1	5	3	4	2	4	14	-	-	5	28	14	19
	8%	8%	3%	34%	5%	5%	3%	9%		-	-	12%	7%	6%	9%
		b						j	eij						

Columns Tested: a,b - c,d,e,f,g,h,i,j - k,l - m,n



Table 103/2

Online fieldwork: 11th - 20th March 2019

LCCI - London Tomorrow 2019 – Wave 3 Q6B\_3. After the UK leaves the European Union, which of the following do you think will be most important to ensure London is successful?

Third most important Base: All business leaders excl. don't know

		BUSINE	SS SIZE				INDU	STRY				MANUFACTURIN	G/SERVICES	LOCA	TION
	Total	0-9	10+	Agriculture, forestry & fishing / production	Construction /	Motor trades / wholesale / retail / transport & storage / accommodation & food services	Information & communication	Finance & insurance / business administration and support	Professional, scientific & technical	Public administration and defence / education / health	Arts, entertainment, recreation and other services	Manufacturing	Services	Inner London	Outer London
Significance Level: 95%		а	b	*c	d	e	f	g	h	i	j	k	I	m	n
Unweighted Total	434	294	140	14	61	95	40	52	86	33	53	47	387	238	196
Weighted Total	434 100%	387 100%	47 100%	15 100%	56 100%	91 100%	64 100%	46 100%	103 100%	28 100%	31 100%	42 100%	392 100%	218 100%	216 100%
Putting suburban rail services under the control of Transport for London	84 19%	73 19%	11 24%	2 12%	21 37% efhj	15 16%	7 10%	11 24%	20 19%	6 22%	3 11%	10 25%	74 19%	43 20%	41 19%
Giving the Mayor more powers to encourage the building of new homes in London	71 16%	63 16%	8 18%	3 21%	4 8%	11 13%	13 20%	11 24% d	14 14%	7 27% d	6 21% d	6 15%	65 17%	34 15%	38 17%
Ensuring that more of the tax collected in London is spent in London	55 13%	50 13%	5 11%	-	8 14%	19 21% g	5 8%	4 8%	12 12%	2 8%	5 15%	4 10%	51 13%	25 12%	29 14%
Allowing London to set its own immigration targets for people with key skills (e.g. in technology or medicine)	53 12%	49 13%	4 9%	-	7 13%	13 15%	11 17%	3 7%	13 13%	2 6%	4 12%	5 13%	48 12%	18 8%	35 16% m
Giving the Mayor more control over education provision in London	45 10%	38 10%	6 14%	2 11%	3 6%	9 10%	9 13%	4 9%	5 4%	6 21% dh	7 23% deh	4	41 10%	29 13%	16 8%

Columns Tested: a,b - c,d,e,f,g,h,i,j - k,l - m,n



Online fieldwork: 11th - 20th March 2019

-Page 130

Table 104/1

LCCI - London Tomorrow 2019 – Wave 3 Q6B\_3. After the UK leaves the European Union, which of the following do you think will be most important to ensure London is successful?

Third most important Base: All business leaders excl. don't know

		BUSINE	SS SIZE				INDUS	TRY				MANUFACTURIN	G/SERVICES	LOCA	TION
	Total	0-9	10+	Agriculture, forestry & fishing / production	Construction / property	Motor trades / wholesale / retail / transport & storage / accommodation & food services	Information & communication	Finance & insurance / business administration and support	Professional, scientific & technical	Public administration and defence / education / health	Arts, entertainment, recreation and other services	Manufacturing	Services	Inner London	Outer London
Significance Level: 95%		а	b	*c	d	е	f	g	h	i	j	k	I	m	n
Unweighted Total	434	294	140	14	61	95	40	52	86	33	53	47	387	238	196
Weighted Total	434 100%	387 100%	47 100%	15 100%	56 100%	91 100%	64 100%	46 100%	103 100%	28 100%	31 100%	42 100%	392 100%	218 100%	216 100%
Giving the Mayor more control over healthcare provision in London	41 10%	36 9%	5 11%	2 11%	5 9%	7 8%	11 17%	2 5%	11 11%	1 5%	2 5%	3 7%	38 10%	25 11%	17 8%
Giving the Mayor more control over tax levels in London	36 8%	32 8%	4 8%	-	1 1%	10 11% d	7 11% d	5 12% d	9 9%	2 6%	3 8%	1 2%	35 9%	24 11% n	12 6%
None of the above	48 11%	46 12% b	2 5%	7 45%	7 12%	6 6%	2 3%	5 11%	19 18% efj	1 5%	1 4%	8 19%	40 10%	20 9%	28 13%

Columns Tested: a,b - c,d,e,f,g,h,i,j - k,l - m,n



LCCI - London Tomorrow 2019 – Wave 3 Q6B\_TOP 3. After the UK leaves the European Union, which of the following do you think will be most important to ensure London is successful?

### NET: TOP 3 IMPORTANT SUMMARY Base: All business leaders excl. don't know

		BUSINE	SS SIZE				INDU	STRY				MANUFACTURIN	G/SERVICES	LOCA	TION
	Total	0-9	10+	Agriculture, forestry & fishing / production	Construction /	Motor trades / wholesale / retail / transport & storage / accommodation & food services	Information & communication	Finance & insurance / business administration and support	Professional, scientific & technical	Public administration and defence / education / health	Arts, entertainment, recreation and other services	Manufacturing	Services	Inner London	Outer London
Significance Level: 95%		a	b	*c	d	e	f	g	h	i	j	k	I	m	n
Unweighted Total	434	294	140	14	61	95	40	52	86	33	53	47	387	238	196
Weighted Total	434 100%	387 100%	47 100%	15 100%	56 100%	91 100%	64 100%	46 100%	103 100%	28 100%	31 100%	42 100%	392 100%	218 100%	216 100%
Allowing London to set its own immigration targets for people with key skills (e.g. in technology or medicine)	280 65%	256 66% b	24 51%	9 61%	41 74%	63 69%	35 55%	32 70%	62 60%	15 55%	22 70%	28 67%	252 64%	127 58%	153 71% m
Ensuring that more of the tax collected in London is spent in London	273 63%	243 63%	30 65%	7 46%	43 78% fh	63 69%	36 56%	29 64%	59 57%	16 58%	20 64%	29 69%	245 62%	131 60%	142 66%
Putting suburban rail services under the control of Transport for London	218 50%	198 51%	19 42%	9 61%	33 59% e	33 36%	30 47%	23 50%	57 55% e	15 52%	18 59% e	27 65% I	191 49%	97 44%	121 56% m
Giving the Mayor more powers to encourage the building of new homes in London	181 42%	158 41%	23 49%	3 22%	17 31%	39 43%	23 35%	17 38%	48 46%	17 61% dfg	16 53% d	12 28%	169 43% k	98 45%	83 39%
Giving the Mayor more control over healthcare provision in London	100 23%	86 22%	14 30%	2 14%	11 19%	20 22%	28 44% deghij	9 20%	22 21%	3 12%	4 14%	8 18%	92 23%	64 29% n	36 17%

Columns Tested: a,b - c,d,e,f,g,h,i,j - k,l - m,n

COMRE

Online fieldwork: 11th - 20th March 2019

LCCI - London Tomorrow 2019 – Wave 3 Q6B\_TOP 3. After the UK leaves the European Union, which of the following do you think will be most important to ensure London is successful?

### NET: TOP 3 IMPORTANT SUMMARY Base: All business leaders excl. don't know

	ſ	BUSINES	SS SIZE	Í			INDU	STRY				MANUFACTURIN	G/SERVICES	LOC/	ATION
	Total	0-9	10+	Agriculture, forestry & fishing / production	Construction / property	Motor trades / wholesale / retail / transport & storage / accommodation & food services	Information & communication	Finance & insurance / business administration and support	Professional, scientific & technical	Public administration and defence / education / health	Arts, entertainment, recreation and other services	Manufacturing	Services	Inner London	Outer London
Significance Level: 95%		а	b	*c	d	е	f	g	h	i	j	k	I	m	n
Unweighted Total	434	294	140	14	61	95	40	52	86	33	53	47	387	238	196
Weighted Total	434 100%	387 100%	47 100%	15 100%	56 100%	91 100%	64 100%	46 100%	103 100%	28 100%	31 100%	42 100%	392 100%	218 100%	216 100%
Giving the Mayor more control over	90	78	12	2	7	23	22	5	15	10	7	5	85	51	39
education provision in London	21%	20%	25%	11%	12%	25% dg	34% dgh	10%	14%	35% dgh	23%	11%	22%	24%	18%
Giving the Mayor more control over tax	80	66	14	1	6	22	14	13	14	6	4	4	76	53	27
levels in London	18%	17%	30% a	6%	11%	24% d	22%	29% dhj	14%	21%	12%	10%	19%	24% n	12%

Columns Tested: a,b - c,d,e,f,g,h,i,j - k,l - m,n

Online fieldwork: 11th - 20th March 2019



LCCI - London Tomorrow 2019 – Wave 3 Q6B\_NOT TOP 3. After the UK leaves the European Union, which of the following do you think will be most important to ensure London is successful?

### NET: NOT TOP 3 IMPORTANT SUMMARY Base: All business leaders excl. don't know

	]	BUSINE	SS SIZE				INDU	STRY				MANUFACTURIN	G/SERVICES	LOCA	TION
				Agriculture, forestry &		Motor trades / wholesale / retail / transport & storage /		Finance & insurance / business	Professional,	Public administration and defence /	Arts, entertainment,				
	Total	0-9	10+	fishing / production	Construction / property	accommodation & food services	Information & communication	administration and support	scientific & technical	education / health	recreation and other services	Manufacturing	Services	Inner London	Outer London
Significance Level: 95%		а	b	*c	d	е	f	g	h	i	j	k	I	m	n
Unweighted Total	434	294	140	14	61	95	40	52	86	33	53	47	387	238	196
Weighted Total	434	387	47	15	56	91	64	46	103	28	31	42	392	218	216
	100%	100%	100%	100%	100%	100%	100%	100%	100%	100%	100%	100%	100%	100%	100%
Giving the Mayor more control over tax	354	322	32	14	50	69	50	33	89	22	27	37	317	165	189
levels in London	82%	83% b	70%	94%	89% eg	76%	78%	71%	86% g	79%	88% g	90%	81%	76%	88% m
Giving the Mayor more control over	344	309	35	13	49	68	42	41	89	18	24	37	307	166	178
education provision in London	79%	80%	75%	89%	88% efi	75%	66%	90% efi	86% fi	65%	77%	89%	78%	76%	82%
Giving the Mayor more control over	334	302	33	13	45	71	36	37	82	25	26	34	300	154	180
healthcare provision in London	77%	78%	70%	86%	81% f	78% f	56%	80% f	79% f	88% f	86% f	82%	77%	71%	83% m
Giving the Mayor more powers to	253	229	24	12	38	52	42	29	55	11	15	30	223	120	133
encourage the building of new homes in London	58%	59%	51%	78%	69% ij	57%	65% i	62% i	54%	39%	47%	72%	57%	55%	61%
Putting suburban rail services under the	216	189	27	6	23	58	34	23	46	13	12	14	202	121	95
control of Transport for London	50%	49%	58%	39%	41%	64% dhj	53%	50%	45%	48%	41%	35%	51% k	56% n	44%
Ensuring that more of the tax collected in	161	145	16	8	12	28	28	17	45	12	11	13	148	87	74
London is spent in London	37%	37%	35%	54%	22%	31%	44% d	36%	43% d	42%	36%	31%	38%	40%	34%



LCCI - London Tomorrow 2019 – Wave 3 Q6B\_NOT TOP 3. After the UK leaves the European Union, which of the following do you think will be most important to ensure London is successful?

### NET: NOT TOP 3 IMPORTANT SUMMARY Base: All business leaders excl. don't know

		BUSINE	SS SIZE				INDU	STRY				MANUFACTURIN	G/SERVICES	LOCA	TION
	Total	0-9	10+	Agriculture, forestry & fishing / production	Construction /	Motor trades / wholesale / retail / transport & storage / accommodation & food services	Information & communication	Finance & insurance / business administration and support	Professional, scientific & technical	Public administration and defence / education / health	Arts, entertainment, recreation and other services	Manufacturing	Services	Inner London	Outer London
Significance Level: 95%		а	b	*c	d	e	f	g	h	i	j	k	I	m	n
Unweighted Total	434	294	140	14	61	95	40	52	86	33	53	47	387	238	196
Weighted Total	434 100%	387 100%	47 100%	15 100%	56 100%	91 100%	64 100%	46 100%	103 100%	28 100%	31 100%	42 100%	392 100%	218 100%	216 100%
Allowing London to set its own immigration targets for people with key skills (e.g. in technology or medicine)	154 35%	131 34%	23 49% a	6 39%	15 26%	28 31%	29 45%	14 30%	41 40%	13 45%	9 30%	14 33%	140 36%	91 42% n	63 29%

Columns Tested: a,b - c,d,e,f,g,h,i,j - k,l - m,n

Online fieldwork: 11th - 20th March 2019



LCCI - London Tomorrow 2019 – Wave 3 Q6Ba. After the UK leaves the European Union, which of the following do you think will be most important to ensure London is successful?

### Giving the Mayor more control over tax levels in London Base: All business leaders excl. don't know

		Г	BUSINES	S SIZE				INDU	STRY				MANUFACTURIN	G/SERVICES	LOCA	TION
		Total	0-9	10+	Agriculture, forestry & fishing / production	Construction / property	Motor trades / wholesale / retail / transport & storage / accommodation & food services	Information & communication	Finance & insurance / business administration and support	Professional, scientific & technical	Public administration and defence / education / health	Arts, entertainment, recreation and other services	Manufacturing	Services	Inner London	Outer London
Significance Level: 95%			a	b	*c	d	e	f	g	h	i	j	k	1	m	n
Unweighted Total		434	294	140	14	61	95	40	52	86	33	53	47	387	238	196
Weighted Total		434 100%	387 100%	47 100%	15 100%	56 100%	91 100%	64 100%	46 100%	103 100%	28 100%	31 100%	42 100%	392 100%	218 100%	216 100%
Most important (	1)	18 4%	13 3%	5 12% a	1 6%	2 3%	8 9%	3 5%	1 3%	3 3%	*	* 1%	3 6%	16 4%	11 5%	8 3%
Second most important (	2)	26 6%	21 5%	5 11% a	-	4 7%	4 5%	4 7%	6 14% ehj	2 2%	4 15% hj	1 3%	1 2%	25 6%	18 8% n	7 3%
Third most important (	3)	36 8%	32 8%	4 8%	-	1 1%	10 11% d	7 11% d	5 12% d	9 9%	2 6%	3 8%	1 2%	35 9%	24 11% n	12 6%
Don't know		-	-	-	-	-		-	-	-		-	-	-	-	-
NETS																
Net: Top 3 most important		80 18%	66 17%	14 30% a	1 6%	6 11%	22 24% d	14 22%	13 29% dhj	14 14%	6 21%	4 12%	4 10%	76 19%	53 24% n	27 12%
Not top 3 most important		354 82%	322 83% b	32 70%	14 94%	50 89% eg	69 76%	50 78%	33 71%	89 86% g	22 79%	27 88% g	37 90%	317 81%	165 76%	189 88% m
Mean score		2.2	2.3 b	1.9	1.0	1.8	2.1	2.3	2.3	2.4	2.3	2.6	1.5	2.3	2.3	2.2
Standard deviation Standard error		.80 .08	.78 .11	.83 .12	-	.65 .21	.92 .18	.82 .26	.67 .17	.86 .22	.53 .18	.73 .28	.86 .31	.78 .08	.78 .10	.85 .16



<u>LCCI - London Tomorrow 2019 – Wave 3</u> Q6Bb. After the UK leaves the European Union, which of the following do you think will be most important to ensure London is successful?

### Ensuring that more of the tax collected in London is spent in London Base: All business leaders excl. don't know

			BUSINE	SS SIZE				INDU	STRY				MANUFACTURIN	G/SERVICES	LOCA	TION
		Total	0-9	10+	Agriculture, forestry & fishing / production	Construction /	Motor trades / wholesale / retail / transport & storage / accommodation & food services	Information & communication	Finance & insurance / business administration and support	Professional, scientific & technical	Public administration and defence / education / health	Arts, entertainment, recreation and other services	Manufacturing	Services	Inner London	Outer London
Significance Level: 95%			а	b	*c	d	e	f	g	h	i	j	k	I	m	n
Unweighted Total		434	294	140	14	61	95	40	52	86	33	53	47	387	238	196
Weighted Total		434 100%	387 100%	47 100%	15 100%	56 100%	91 100%	64 100%	46 100%	103 100%	28 100%	31 100%	42 100%	392 100%	218 100%	216 100%
Most important	(1)	123 28%	109 28%	14 31%	* 1%	23 41% hi	27 29%	22 34%	15 32%	23 22%	5 17%	9 29%	11 25%	112 29%	52 24%	71 33% m
Second most important	(2)	95 22%	84 22%	11 23%	7 45%	13 23%	17 19%	9 14%	11 23%	24 23%	9 33%	6 20%	14 33%	81 21%	53 24%	42 20%
Third most important	(3)	55 13%	50 13%	5 11%	-	8 14%	19 21% g	5 8%	4 8%	12 12%	2 8%	5 15%	4 10%	51 13%	25 12%	29 14%
Don't know		-	-	-	-	-	-		-	-		-	-	-	-	-
NETS																
Net: Top 3 most important		273 63%	243 63%	30 65%	7 46%	43 78% fh	63 69%	36 56%	29 64%	59 57%	16 58%	20 64%	29 69%	245 62%	131 60%	142 66%
Not top 3 most important		161 37%	145 37%	16 35%	8 54%	12 22%	28 31%	28 44% d	17 36%	45 43% d	12 42%	11 36%	13 31%	148 38%	87 40%	74 34%
Mean score Standard deviation Standard error		1.8 .77 .05	1.8 .77 .06	1.7 .76 .08	2.0 .17 .07	1.7 .78 .12	1.9 .85 .11	1.5 .74 .15	1.6 .71 .13	1.8 .76 .10	1.8 .66 .16	1.8 .83 .14	1.8 .69 .13	1.7 .78 .05	1.8 .75 .06	1.7 .79 .07

Columns Tested: a,b - c,d,e,f,g,h,i,j - k,l - m,n



Online fieldwork: 11th - 20th March 2019

-Page 137

LCCI - London Tomorrow 2019 – Wave 3 Q6Bc. After the UK leaves the European Union, which of the following do you think will be most important to ensure London is successful?

### Putting suburban rail services under the control of Transport for London Base: All business leaders excl. don't know

			BUSINE	SS SIZE			MANUFACTURIN	LOCATION								
		Total	0-9	10+	Agriculture, forestry & fishing / production	Construction /	Motor trades / wholesale / retail / transport & storage / accommodation & food services	Information & communication	Finance & insurance / business administration and support	Professional, scientific & technical	Public administration and defence / education / health	Arts, entertainment, recreation and other services	Manufacturing	Services	Inner London	Outer London
Significance Level: 95%			a	b	*c	d	e	f	g	h	i	j	k		m	n
Unweighted Total		434	294	140	14	61	95	40	52	86	33	53	47	387	238	196
Weighted Total		434 100%	387 100%	47 100%	15 100%	56 100%	91 100%	64 100%	46 100%	103 100%	28 100%	31 100%	42 100%	392 100%	218 100%	216 100%
Most important	(1)	60 14%	56 14%	4 8%	6 43%	3 5%	6 6%	9 13%	6 12%	21 20% de	2 6%	8 27% dei	9 21%	51 13%	27 12%	33 15%
Second most important	(2)	74 17%	69 18% b	5 10%	1 6%	10 17%	12 13%	15 23%	6 13%	17 16%	7 24%	7 21%	8 19%	66 17%	27 12%	47 22% m
Third most important	(3)	84 19%	73 19%	11 24%	2 12%	21 37% efhj	15 16%	7 10%	11 24%	20 19%	6 22%	3 11%	10 25%	74 19%	43 20%	41 19%
Don't know		-	-	-	-	-	-	-	-	-	-	-		-	-	-
NETS																
Net: Top 3 most important		218 50%	198 51%	19 42%	9 61%	33 59% e	33 36%	30 47%	23 50%	57 55% e	15 52%	18 59% e	27 65% I	191 49%	97 44%	121 56% m
Not top 3 most important		216 50%	189 49%	27 58%	6 39%	23 41%	58 64% dhj	34 53%	23 50%	46 45%	13 48%	12 41%	14 35%	202 51% k	121 56% n	95 44%
Mean score		2.1	2.1	2.4 a	1.5	2.5 h	2.3	1.9	2.2	2.0	2.3	1.7	2.1	2.1	2.2	2.1
Standard deviation Standard error		.81 .06	.80 .07	.81 .11	.84 .30	.65 .12	.75 .13	.72 .17	.84 .18	.85 .12	.69 .19	.78 .14	.86 .17	.80 .06	.84 .08	.78 .08

Columns Tested: a,b - c,d,e,f,g,h,i,j - k,l - m,n



Table 109/1

Online fieldwork: 11th - 20th March 2019

LCCI - London Tomorrow 2019 – Wave 3 Q6Bd. After the UK leaves the European Union, which of the following do you think will be most important to ensure London is successful?

Giving the Mayor more powers to encourage the building of new homes in London Base: All business leaders excl. don't know

			BUSINE	SS SIZE				INDU	STRY				MANUFACTURING/SERVICES		LOCA	TION
		Total	0-9	10+	Agriculture, forestry & fishing / production	Construction /	Motor trades / wholesale / retail / transport & storage / accommodation & food services	Information & communication	Finance & insurance / business administration and support	Professional, scientific & technical	Public administration and defence / education / health	Arts, entertainment, recreation and other services	Manufacturing	Services	Inner London	Outer London
Significance Level: 95%			а	b	*c	d	e	f	g	h	i	j	k	I	m	n
Unweighted Total		434	294	140	14	61	95	40	52	86	33	53	47	387	238	196
Weighted Total		434 100%	387 100%	47 100%	15 100%	56 100%	91 100%	64 100%	46 100%	103 100%	28 100%	31 100%	42 100%	392 100%	218 100%	216 100%
Most important	(1)	59 14%	54 14%	6 12%	-	6 11%	12 13%	6 10%	3 6%	18 17%	9 31% defg	6 18%	3 7%	57 14%	35 16%	24 11%
Second most important	(2)	50 12%	41 11%	9 19% a	* 1%	7 12%	16 17% i	3 5%	3 7%	16 15%	1 3%	4 13%	3 7%	47 12%	29 13%	21 10%
Third most important	(3)	71 16%	63 16%	8 18%	3 21%	4 8%	11 13%	13 20%	11 24% d	14 14%	7 27% d	6 21% d	6 15%	65 17%	34 15%	38 17%
Don't know		-	-	-	-	-	-	:	-	-	-	-	-	-	-	-
NETS																
Net: Top 3 most important		181 42%	158 41%	23 49%	3 22%	17 31%	39 43%	23 35%	17 38%	48 46%	17 61% dfg	16 53% d	12 28%	169 43% k	98 45%	83 39%
Not top 3 most important		253 58%	229 59%	24 51%	12 78%	38 69% ij	52 57%	42 65% i	29 62% i	55 54%	11 39%	15 47%	30 72% I	223 57%	120 55%	133 61%
Mean score Standard deviation Standard error Columos Tested: a b - c d e f g		2.1 .85 .06	2.1 .86 .08	2.1 .80 .10	3.0 .23 .10	1.9 .79 .18	2.0 .78 .12	2.3 .90 .25	2.5 .78 .18	1.9 .82 .13	1.9 1.00 .23	2.0 .89 .17	2.3 .87 .22	2.1 .85 .07	2.0 .84 .08	2.2 .85 .10

Columns Tested: a,b - c,d,e,f,g,h,i,j - k,l - m,n

-Page 139

<u>LCCI - London Tomorrow 2019 – Wave 3</u> Q6Be. After the UK leaves the European Union, which of the following do you think will be most important to ensure London is successful?

Allowing London to set its own immigration targets for people with key skills (e.g. in technology or medicine) Base: All business leaders excl. don't know

			BUSINE	SS SIZE				MANUFACTURIN	LOCA	LOCATION						
		Total	0-9	10+	Agriculture, forestry & fishing / production	Construction /	Motor trades / wholesale / retail / transport & storage / accommodation & food services	Information & communication	Finance & insurance / business administration and support	Professional, scientific & technical	Public administration and defence / education / health	Arts, entertainment, recreation and other services	Manufacturing	Services	Inner London	Outer London
Significance Level: 95%			а	b	*c	d	e	f	g	h	i	j	k	I	m	n
Unweighted Total		434	294	140	14	61	95	40	52	86	33	53	47	387	238	196
Weighted Total		434 100%	387 100%	47 100%	15 100%	56 100%	91 100%	64 100%	46 100%	103 100%	28 100%	31 100%	42 100%	392 100%	218 100%	216 100%
Most important	(1)	139 32%	127 33%	12 25%	7 47%	20 36%	26 28%	13 20%	20 43% fj	36 35%	10 36%	7 23%	15 36%	124 32%	70 32%	69 32%
Second most important	(2)	88 20%	80 21%	8 17%	2 14%	14 25% h	24 26% h	11 17%	10 21%	13 12%	3 12%	11 35% hi	8 18%	80 20%	39 18%	49 23%
Third most important	(3)	53 12%	49 13%	4 9%	-	7 13%	13 15%	11 17%	3 7%	13 13%	2 6%	4 12%	5 13%	48 12%	18 8%	35 16% m
Don't know		-	-	-	-	-	-	-	-	-	-	-	-	-	-	- -
NETS																
Net: Top 3 most important		280 65%	256 66% b	24 51%	9 61%	41 74%	63 69%	35 55%	32 70%	62 60%	15 55%	22 70%	28 67%	252 64%	127 58%	153 71% m
Not top 3 most important		154 35%	131 34%	23 49% a	6 39%	15 26%	28 31%	29 45%	14 30%	41 40%	13 45%	9 30%	14 33%	140 36%	91 42% n	63 29%
Mean score		1.7	1.7	1.7	1.2	1.7	1.8 g	1.9	1.5	1.6	1.5	1.8 g	1.7	1.7	1.6	1.8 m
Standard deviation Standard error		.77 .05	.77 .05	.77 .09	.45 .15	.76 .12	.77 .10	.84 .18	.67 .11	.82 .12	.71 .17	.70 .12	.80 .15	.77 .05	.73 .06	.80 .07



<u>LCCI - London Tomorrow 2019 – Wave 3</u> Q6Bf. After the UK leaves the European Union, which of the following do you think will be most important to ensure London is successful?

### Giving the Mayor more control over education provision in London Base: All business leaders excl. don't know

			BUSINE	SS SIZE				MANUFACTURIN	LOCATION							
		Total	0-9	10+	Agriculture, forestry & fishing / production	Construction /	Motor trades / wholesale / retail / transport & storage / accommodation & food services	Information & communication	Finance & insurance / business administration and support	Professional, scientific & technical	Public administration and defence / education / health	Arts, entertainment, recreation and other services	Manufacturing	Services	Inner London	Outer London
Significance Level: 95%			а	b	*c	d	e	f	g	h	i	j	k	I	m	n
Unweighted Total		434	294	140	14	61	95	40	52	86	33	53	47	387	238	196
Weighted Total		434 100%	387 100%	47 100%	15 100%	56 100%	91 100%	64 100%	46 100%	103 100%	28 100%	31 100%	42 100%	392 100%	218 100%	216 100%
Most important	(1)	13 3%	10 3%	3 6%	-	1 1%	6 7%	3 5%	-	2 2%	1 5%	*	1 2%	12 3%	9 4%	4 2%
Second most important	(2)	32 7%	30 8%	3 6%	-	3 5%	7 8% j	11 16% gj	* 1%	9 8% j	3 10% j	-	-	32 8% k	14 6%	18 9%
Third most important	(3)	45 10%	38 10%	6 14%	2 11%	3 6%	9 10%	9 13%	4 9%	5 4%	6 21% dh	7 23% deh	4 10%	41 10%	29 13%	16 8%
Don't know		-	-	-	-	-	-	-	-	-	-	-	-	-	-	-
NETS																
Net: Top 3 most important		90 21%	78 20%	12 25%	2 11%	7 12%	23 25% dg	22 34% dgh	5 10%	15 14%	10 35% dgh	7 23%	5 11%	85 22%	51 24%	39 18%
Not top 3 most important		344 79%	309 80%	35 75%	13 89%	49 88% efi	68 75%	42 66%	41 90% efi	89 86% fi	18 65%	24 77%	37 89%	307 78%	166 76%	178 82%
Mean score Standard deviation Standard error		2.4 .72 .07	2.4 .70 .09	2.3 .85 .14	3.0 - -	2.4 .71 .21	2.1 .83 .17	2.3 .69 .19	2.9 .32 .12	2.2 .63 .18	2.5 .75 .21	3.0 .30 .09	2.7 .77 .27	2.3 .72 .08	2.4 .77 .10	2.3 .66 .12

Columns Tested: a,b - c,d,e,f,g,h,i,j - k,l - m,n



Online fieldwork: 11th - 20th March 2019

-Page 141

LCCI - London Tomorrow 2019 – Wave 3 Q6Bg. After the UK leaves the European Union, which of the following do you think will be most important to ensure London is successful?

### Giving the Mayor more control over healthcare provision in London Base: All business leaders excl. don't know

			BUSINE	SS SIZE			MANUFACTURIN	LOCATION								
		Total	0-9	10+	Agriculture, forestry & fishing / production	Construction /	Motor trades / wholesale / retail / transport & storage / accommodation & food services	Information & communication	Finance & insurance / business administration and support	Professional, scientific & technical	Public administration and defence / education / health	Arts, entertainment, recreation and other services	Manufacturing	Services	Inner London	Outer London
Significance Level: 95%			а	b	*c	d	e	f	g	h	i	j	k	I	m	n
Unweighted Total		434	294	140	14	61	95	40	52	86	33	53	47	387	238	196
Weighted Total		434 100%	387 100%	47 100%	15 100%	56 100%	91 100%	64 100%	46 100%	103 100%	28 100%	31 100%	42 100%	392 100%	218 100%	216 100%
Most important	(1)	22 5%	19 5%	3 7%	* 2%	2 4%	7 8%	8 13% hj	1 3%	1 1%	1 4%	* 1%	1 3%	21 5%	14 6%	8 4%
Second most important	(2)	36 8%	30 8%	6 12%	-	4 6%	6 7%	9 14%	5 12%	9 9%	1 3%	2 8%	4 9%	33 8%	25 11% n	12 5%
Third most important	(3)	41 10%	36 9%	5 11%	2 11%	5 9%	7 8%	11 17%	2 5%	11 11%	1 5%	2 5%	3 7%	38 10%	25 11%	17 8%
Don't know		-	-	-	-	-		-	-	-	-	-		-	-	-
NETS																
Net: Top 3 most important		100 23%	86 22%	14 30%	2 14%	11 19%	20 22%	28 44% deghij	9 20%	22 21%	3 12%	4 14%	8 18%	92 23%	64 29% n	36 17%
Not top 3 most important		334 77%	302 78%	33 70%	13 86%	45 81% f	71 78% f	36 56%	37 80% f	82 79% f	25 88% f	26 86% f	34 82%	300 77%	154 71%	180 83% m
Mean score Standard deviation Standard error		2.2 .78 .07	2.2 .78 .10	2.1 .78 .11	2.7 1.05 .61	2.3 .81 .19	2.0 .85 .16	2.1 .84 .20	2.1 .67 .19	2.5 .63 .14	2.1 1.01 .41	2.3 .67 .21	2.2 .74 .19	2.2 .78 .08	2.2 .77 .09	2.2 .80 .13

Columns Tested: a,b - c,d,e,f,g,h,i,j - k,l - m,n

Online fieldwork: 11th - 20th March 2019

