

Combat Stress

METHODOLOGY NOTE

ComRes interviewed 500 business decision makers in the UK by telephone between the 2nd and 12th March 2015. Data were weighted to be representative of all UK businesses with a turnover of £50,000 or more by company size, region and sector.

ComRes is a member of the British Polling Council and abides by its rules. All press releases or other publications must be checked with ComRes before use. ComRes requires 48 hours to check a press release unless otherwise agreed.

To commission a voting intention poll or a public opinion survey please contact Katharine Peacock: katharine.peacock@comres.co.uk

To register for Pollwatch, a monthly newsletter update on the polls, please email: pollwatch@comres.co.uk

BUSINESS OPINION OMNIBUS - MARCH 2015 Fieldwork dates: 2nd to 12th March 2015

Table 1

Q1 SUMMARY

To what extent do you agree or disagree with each of the following statements about former members of the Armed Forces (often know as Veterans)?

Base: All respondents

	UK businesses should have specific HR policies in place to provide advice and support to Veterans in the workplace (for example, advice on accessing specialist psychological support)	UK businesses would hire more Veterans if they had expert advice on how to understand and support them in the workplace	Some UK businesses are reluctant to hire veterans due to fears that they may suffer from psychological injuries	UK businesses don't know enough about external support available to Veterans with psychological injuries in the workplace		UK businesses have a responsibility to know whether any members of their workforce are Veterans or reservists
Unweighted base	500	500	500	500	500	500
Base (000's)	1766	1766	1766	1766	1766	1766
Strongly agree	633	570	282	599	787	454
	<i>36%</i>	<i>32%</i>	<i>16</i> %	<i>34%</i>	45%	<i>26%</i>
Tend to agree	642	750	676	728	693	739
	<i>36</i> %	<i>42%</i>	<i>38%</i>	41%	39%	<i>42%</i>
Tend to disagree	206	130	365	108	46	288
	12%	<i>7%</i>	<i>21%</i>	<i>6%</i>	<i>3</i> %	<i>16%</i>
Strongly disagree	90	112	263	45	15	117
	<i>5%</i>	<i>6</i> %	<i>15%</i>	<i>3%</i>	1%	<i>7%</i>
Don't know	195	203	180	286	226	168
	11%	<i>12%</i>	<i>10%</i>	<i>16%</i>	13%	<i>10%</i>
Net: agree	1274	1320	958	1327	1480	1193
	<i>72</i> %	<i>75%</i>	<i>54%</i>	<i>75%</i>	<i>84%</i>	<i>68%</i>
Net: disagree	296	242	628	153	60	405
	1 <i>7</i> %	14%	<i>36%</i>	<i>9%</i>	<i>3%</i>	<i>23%</i>



BUSINESS OPINION OMNIBUS - MARCH 2015 Fieldwork dates: 2nd to 12th March 2015

Table 2

Q1 To what extent do you agree or disagree with each of the following statements about former members of the Armed Forces (often know as Veterans)?

- UK businesses should have specific HR policies in place to provide advice and support to Veterans in the workplace (for example, advice on accessing specialist psychological support)

Base: All respondents

			Ņ	o. Em	ployees			No	. Empl	oyees	2				Turno	over			Turnov	er 2
	Total	Sole trader (a)	2-5 (b)	6-10 (c)	11-50 5 (d)	1-250 (e)	251+ (f)	1-2 (g)	3-4 (h)	5-10 (i)	11+ (j)	£50k- £100k (k)	£100k- £250k (I)	£250k- £500k (m)	£500k- £1m (n)	£1m-£5m (o)	£5m-£20m (p)	£20m+ (q)	£50k-£1m (r)	£1m+ (s)
Unweighted base	500	50	75	75	150	100	50	74	34	92	300	84	52	38	65	136	62	63	239	261
Base (000's)	1766	457*	678*	379*	208*	36*	9*	707*	270**	536*	253	506*	634*	185**	236*	156*	20*	29**	1560	206*
Strongly agree	633	115	310	123	70	11	4	242	110	196	85	174	238	42	109	57	5	7	564	69
	<i>36%</i>	<i>25%</i>	<i>46%</i>	<i>32%</i>	<i>34%</i>	<i>30%</i>	45%	<i>3</i> 4%	<i>41%</i>	<i>37%</i>	<i>34%</i>	<i>34</i> %	<i>38%</i>	<i>23%</i>	<i>46%</i>	<i>36%</i>	<i>27%</i>	24%	<i>36%</i>	<i>34%</i>
Tend to agree	642	171	247	136	69	15	4	254	86	213	88	173	247	83	63	47	10	18	566	75
	<i>36%</i>	<i>37</i> %	<i>3</i> 6%	<i>36%</i>	<i>33%</i>	<i>42%</i>	40%	<i>36%</i>	<i>32%</i>	<i>40%</i>	<i>35%</i>	<i>34%</i>	<i>3</i> 9%	<i>45%</i>	<i>27%</i>	<i>30%</i>	50 %	no <i>62%</i>	<i>36%</i>	<i>37%</i>
Tend to disagree	206	79	44	60	16	6	*	106	10	67	23	107	22	24	29	20	2	1	182	24
	12%	1 <i>7</i> %	<i>6</i> %	1 <i>6%</i>	<i>8%</i>	18%b	df 2%	<i>15%</i>	<i>4%</i>	12%	<i>9%</i>	21%l	4%	13%	12%	13%l	10%	<i>5%</i>	<i>12%</i>	12%
Strongly disagree	90	6	22	28	32	2	*	6	22	28	34	16	9	31	17	16	1	*	73	17
	<i>5%</i>	1%	<i>3</i> %	<i>8%</i>	15%abo	e 4%	5%	1%	<i>8%</i>	<i>5%</i>	1 3 %	9 <i>3</i> %	1%	<i>17</i> %	<i>7%</i>	10%	6%	1%	<i>5</i> %	<i>8%</i>
Don't know	195	86	55	32	20	2	1	98	42	32	23	36	118	4	18	16	2	2	175	20
	<i>11%</i>	19%	<i>8%</i>	<i>8%</i>	10%	<i>5%</i>	<i>8%</i>	14%	16%	<i>6%</i>	<i>9%</i>	<i>7</i> %	<i>19%</i>	2%	<i>7%</i>	<i>10%</i>	<i>8</i> %	<i>8</i> %	<i>11%</i>	10%
Net: agree	1274	285	558	259	139	26	7	496	197	409	173	348	485	125	172	104	15	25	1130	144
	<i>72%</i>	<i>63%</i>	82%a	d <i>68%</i>	<i>67%</i>	<i>72%</i>	85%	<i>70%</i>	<i>73%</i>	<i>76%</i>	<i>68%</i>	<i>69%</i>	<i>77%</i>	<i>68%</i>	<i>73%</i>	<i>67%</i>	<i>76%</i>	<i>86%</i>	<i>72%</i>	<i>70%</i>
Net: disagree	296	85	66	88	48	8	1	113	31	95	57	123	31	56	46	36	3	2	255	41
	<i>17%</i>	19%	10%	<i>23%</i>	23%b	22%b	<i>8%</i>	<i>16%</i>	<i>12%</i>	18%	<i>23%</i>	24%l	<i>5%</i>	<i>30%</i>	19%	23%	15%	<i>6</i> %	16%	<i>20%</i>

Proportions/Means: Columns Tested (5% risk level) - a/b/c/d/e/f - g/h/i/j - k/l/m/n/o/p/q - r/s * small base; ** very small base (under 30) ineligible for sig testing



BUSINESS OPINION OMNIBUS - MARCH 2015 Fieldwork dates: 2nd to 12th March 2015

Table 2

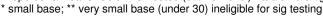
Q1 To what extent do you agree or disagree with each of the following statements about former members of the Armed Forces (often know as Veterans)?

- UK businesses should have specific HR policies in place to provide advice and support to Veterans in the workplace (for example, advice on accessing specialist psychological support)

Base: All respondents

		Bro	ad Reg	ion			Region	al Segme	ents		
	Total	Nrth (a)	Mids (b)	Sth (c)	Scotland / NI (d)	NE / Y&H (e)	NW / N Wales / W Mids (f)	E Mids / E Anglia (g)	SW / S Wales (h)	Greater London (i)	South East (j)
Unweighted base	500	159	151	190	61	64	85	73	67	75	75
Base (000's)	1766	506*	514*	746*	173**	171**	327**	295**	210**	312**	278**
Strongly agree	633	197	210	226	61	50	160	106	66	87	102
	<i>36%</i>	<i>39%</i>	<i>41%</i>	<i>30%</i>	<i>36%</i>	<i>30%</i>	<i>49%</i>	<i>36%</i>	<i>31%</i>	<i>28%</i>	<i>37%</i>
Tend to agree	642	157	166	318	55	70	90	90	81	190	67
	<i>36%</i>	<i>31%</i>	<i>32%</i>	<i>43%</i>	<i>32%</i>	<i>41%</i>	<i>28%</i>	<i>30%</i>	<i>38%</i>	<i>61%</i>	<i>2</i> 4%
Tend to disagree	206	97	44	65	32	25	47	33	24	12	32
	<i>12%</i>	19%	9%	<i>9%</i>	18%	15%	14%	11%	11%	<i>4%</i>	12%
Strongly disagree	90	25	34	32	13	12	12	17	14	5	17
	<i>5%</i>	<i>5%</i>	<i>7%</i>	<i>4%</i>	<i>7%</i>	<i>7%</i>	<i>4%</i>	<i>6%</i>	<i>7%</i>	1%	<i>6%</i>
Don't know	195	30	60	105	12	13	17	49	26	19	60
	<i>11%</i>	<i>6%</i>	<i>12%</i>	<i>14%</i>	<i>7</i> %	<i>8%</i>	5%	16%	13%	<i>6%</i>	<i>22%</i>
Net: agree	1274	354	377	544	116	120	250	196	146	276	169
	<i>72%</i>	<i>70%</i>	<i>73%</i>	<i>73%</i>	<i>67%</i>	<i>70%</i>	<i>77%</i>	<i>66%</i>	<i>70%</i>	<i>89%</i>	<i>61%</i>
Net: disagree	296	122	78	97	45	38	59	50	38	17	49
	17%	<i>24%</i>	15%	13%	<i>26%</i>	<i>22%</i>	18%	<i>17</i> %	18%	<i>5%</i>	18%

Proportions/Means: Columns Tested (5% risk level) - a/b/c - d/e/f/g/h/i/j * small base; ** very small base (under 30) ineligible for sig testing





BUSINESS OPINION OMNIBUS - MARCH 2015 Fieldwork dates: 2nd to 12th March 2015

Table 2

Q1 To what extent do you agree or disagree with each of the following statements about former members of the Armed Forces (often know as Veterans)?

- UK businesses should have specific HR policies in place to provide advice and support to Veterans in the workplace (for example, advice on accessing specialist psychological support)

Base: All respondents

!		Broa	ad Indus	stry				Bu	siness S	ector			
											Fin/Prop	Ed/ health/	Arts,
1	Total	Manuf	Retail &Dist	Srvs	Producti on	Construc tion	Whole -sale	Retail		& Comms	/Bus Services	Public admin	leisure & other
!	<u> </u>	(a)	(b)	(c)	(d)	(e)	(f)	(g)	(h)	(i)	(j)	(k)	(l)
Unweighted base	500	132	154	214	69	63	58	63	41	33	92	40	41
Base (000's)	1766	426*	502*	838*	207**	219**	149**	169*	122**	184**	490**	117**	109**
Strongly agree	633	140	174	318	104	36	43	48	74	84	158	61	26
	<i>36%</i>	<i>3</i> 3%	<i>35%</i>	<i>38%</i>	<i>50%</i>	16%	<i>2</i> 9%	<i>28%</i>	61%	<i>45%</i>	<i>32%</i>	<i>52%</i>	<i>24%</i>
Tend to agree	642	175	234	233	43	132	72	93	22	69	139	35	37
	<i>36%</i>	<i>41%</i>	47%c	<i>28%</i>	21%	60%	48%	<i>55%</i>	18%	<i>37</i> %	<i>28%</i>	<i>30%</i>	<i>34%</i>
Tend to disagree	206	62	37	107	27	34	18	5	13	13	76	4	14
	12%	15%	<i>7%</i>	<i>13%</i>	13%	16%	<i>12%</i>	<i>3</i> %	11%	<i>7</i> %	15%	<i>3%</i>	<i>13%</i>
Strongly disagree	90	27	22	41	14	13	3	6	4	13	27	4	6
	<i>5%</i>	6%	4%	<i>5</i> %	<i>7</i> %	<i>6%</i>	<i>2</i> %	<i>4%</i>	4%	<i>7%</i>	<i>5</i> %	<i>4</i> %	<i>5%</i>
Don't know	195	22	35	138	18	5	13	16	8	5	90	13	27
	<i>11%</i>	5%	<i>7%</i>	<i>17</i> %	<i>9</i> %	2%	<i>9%</i>	<i>9%</i>	7%	<i>3</i> %	<i>18%</i>	11%	<i>24%</i>
Net: agree	1274	315	408	551	148	167	114	141	96	152	297	95	63
	<i>72%</i>	<i>74%</i>	<i>81%</i>	<i>66%</i>	<i>71%</i>	76%	<i>77%</i>	<i>84%</i>	79%	<i>83%</i>	<i>61%</i>	<i>82%</i>	<i>58%</i>
Net: disagree	296	89	59	148	42	47	21	12	17	26	102	8	20
	17%	<i>21%</i>	12%	<i>18%</i>	<i>2</i> 0%	22%	<i>14%</i>	<i>7</i> %	14%	14%	<i>21%</i>	<i>7</i> %	18%

Proportions/Means: Columns Tested (5% risk level) - a/b/c - d/e/f/g/h/i/j/k/l * small base; ** very small base (under 30) ineligible for sig testing



BUSINESS OPINION OMNIBUS - MARCH 2015 Fieldwork dates: 2nd to 12th March 2015

Table 2

Q1 To what extent do you agree or disagree with each of the following statements about former members of the Armed Forces (often know as Veterans)?

- UK businesses should have specific HR policies in place to provide advice and support to Veterans in the workplace (for example, advice on accessing specialist psychological support)

Base: All respondents

				Start B	usines	S		Web	site	Online p	ayments	Busine	ss conf	idence	Econo	mic op	timism
													_	Stay	Optim-	Pessim	
		Dt. 100	100 00	100 00	100 05	100 10	10.	V	NI.	Vaa	Nia	Incr-	Decr-	the	istic	-istic	Stay the
	Total	Bfr '80 (a)	'80-89 (b)	'90-99 (c)	'00-05 (d)	'06-10 (p)	10+ (q)	Yes (f)	No (g)	Yes (h)	No (i)	ease (j)	ease (k)	same (I)	(net) (m)	(net) (n)	same (o)
Unweighted base	500	121	(<u>5)</u>	121	90	<u>(P) 1</u> 51	21	406	94	247	253	243	29	223	330	68	94
ŭ			_			_			-			_					-
Base (000's)	1766	200*	287**	497*	426*	196**	130**	1175	590*	847*	919*	643*	99**	1009*	1160	287**	302**
Strongly agree	633	70	128	193	122	55	62	405	228	318	315	203	66	354	444	91	89
	36%	35%	45%	39%	29%	28%	47%	34%	39%	38%	34%	32%	67%	35%	38%	32%	30%
Tend to agree	642	76	80	172	178	77	34	470	171	272	370	226	21	394	475	75	90
	36%	38%	28%	35%	42%	39%	26%	40%	29%	32%	40%	35%	22%	39%	41%	26%	30%
Tend to disagree	206	8	53	52	43	38	11	141	65	92	113	66	2	138	114	38	54
· ·	12%	4%	18%	10%	10%	19%	9%	12%	11%	11%	12%	10%	2%	14%	10%	13%	18%
Strongly disagree	90	28	10	25	4	17	5	70	21	49	41	53	8	29	70	12	9
	5%	14%0	3%	5%	1%	9%	4%	6%	4%	6%	4%	8%	8%	3%	6%	4%	3%
Don't know	195	18	16	54	79	9	18	91	105	115	80	94	1	94	57	71	59
	11%	9%	6%	11%	19%	5%	14%	8%	18%	14%	9%	15%	1%	9%	5%	25%	20%
Net: agree	1274	146	208	365	300	132	96	875	400	589	685	429	88	748	919	166	180
-	72%	73%	73%	74%	70%	68%	73%	74%	68%	70%	75%	67%	89%	74%	79%	58%	59%
Net: disagree	296	36	63	77	47	54	16	210	86	142	154	119	10	167	184	49	63
-	17%	18%	22%	16%	11%	28%	13%	18%	15%	17%	17%	19%	10%	17%	16%	17%	21%

Proportions/Means: Columns Tested (5% risk level) - a/b/c/d/p/q - f/g - h/i - j/k/l - m/n/o * small base; ** very small base (under 30) ineligible for sig testing



BUSINESS OPINION OMNIBUS - MARCH 2015 Fieldwork dates: 2nd to 12th March 2015

Table 3

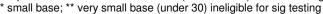
Q1 To what extent do you agree or disagree with each of the following statements about former members of the Armed Forces (often know as Veterans)?

- UK businesses would hire more Veterans if they had expert advice on how to understand and support them in the workplace

Base: All respondents

			N	lo. Em	ployee	S		No	. Empl	oyees	2				Turno	over			Turnov	er 2
	Total	Sole trader (a)	2-5 (b)	6-10 (c)	11-50 (d)	51-250 (e)	251+ (f)	1-2 (g)	3-4 (h)	5-10 (i)	11+ (j)	£50k- £100k (k)	£100k- £250k (I)	£250k- £500k (m)	£500k- £1m (n)	£1m-£5m (o)	£5m-£20m (p)	£20m+ (q)	£50k-£1m (r)	£1m+ (s)
Unweighted base	500	50	75	75	150	100	50	74	34	92	300	84	52	38	65	136	62	63	239	261
Base (000's)	1766	457*	678*	379*	208*	36*	9*	707*	270**	536*	253	506*	634*	185**	236*	156*	20*	29**	1560	206*
Strongly agree	570	47	312	112	86	10	3	165	96	211	99	120	240	59	87	47	7	10	506	64
	<i>32%</i>	10%	46%a	1 30%a	1 41%a	a 28%a	34%	23%	<i>35%</i>	<i>39%</i>	39 %	24%	<i>38%</i>	<i>32%</i>	<i>37%</i>	30%	36%	<i>35%</i>	<i>32%</i>	<i>31%</i>
Tend to agree	750	244	236	171	76	20	4	337	100	213	99	241	234	102	80	68	8	16	658	92
	<i>42%</i>	<i>53%</i>	<i>35%</i>	<i>45%</i>	<i>37</i> %	54%b	d <i>42</i> %	<i>48%</i>	<i>37%</i>	<i>40%</i>	<i>39%</i>	<i>48%</i>	<i>37%</i>	<i>55%</i>	<i>34%</i>	<i>44%</i>	41%	<i>54%</i>	<i>42%</i>	<i>45%</i>
Tend to disagree	130	29	53	29	16	3	1	54	16	40	20	47	29	10	22	20	2	2	107	24
	<i>7%</i>	<i>6%</i>	<i>8%</i>	<i>8%</i>	<i>8%</i>	<i>9%</i>	<i>8%</i>	<i>8%</i>	<i>6%</i>	<i>7%</i>	<i>8%</i>	9%	<i>5%</i>	<i>5%</i>	<i>9</i> %	13%	<i>9</i> %	<i>7</i> %	<i>7%</i>	11%
Strongly disagree	112 <i>6%</i>	58 1 3 %b	3	40 11%k	10 5%b	1 o 3%b	* 6%	61 9%	-	40 <i>7%</i>	11 <i>5</i> %	42 <i>8</i> %	33 <i>5%</i>	5 <i>3</i> %	20 <i>8%</i>	11 <i>7%</i>	1 <i>3%</i>	* 1%	100 <i>6%</i>	12 <i>6%</i>
Don't know	203	80	74	27	20	2	1	91	58	32	22	55	98	10	26	10	2	1	190	14
	12%	<i>17%</i>	11%	<i>7</i> %	10%	4%	10%	<i>13%</i>	<i>22%</i>	<i>6%</i>	<i>9</i> %	11%	15%	<i>5%</i>	11%	<i>7%</i>	12%	<i>3%</i>	<i>12%</i>	<i>7%</i>
Net: agree	1320	291	548	283	162	30	7	501	196	425	198	361	474	160	167	115	15	26	1164	157
	<i>75%</i>	<i>64%</i>	<i>81%</i>	<i>75%</i>	<i>78%</i>	<i>83%</i>	76%	<i>71%</i>	<i>73%</i>	<i>79%</i>	<i>78%</i>	<i>71%</i>	<i>75%</i>	<i>87%</i>	<i>71%</i>	<i>74%</i>	<i>76%</i>	<i>89%</i>	<i>75%</i>	<i>76%</i>
Net: disagree	242	86	56	68	26	5	1	115	16	80	32	89	61	15	42	31	2	2	207	35
	14%	19%	<i>8%</i>	1 <i>8</i> %	13%	13%	13%	<i>16%</i>	<i>6%</i>	<i>15%</i>	13%	18%	<i>10%</i>	<i>8</i> %	18%	<i>20%</i>	12%	<i>8</i> %	13%	17%

Proportions/Means: Columns Tested (5% risk level) - a/b/c/d/e/f - g/h/i/j - k/l/m/n/o/p/q - r/s * small base; ** very small base (under 30) ineligible for sig testing





BUSINESS OPINION OMNIBUS - MARCH 2015 Fieldwork dates: 2nd to 12th March 2015

Table 3

Q1 To what extent do you agree or disagree with each of the following statements about former members of the Armed Forces (often know as Veterans)?

- UK businesses would hire more Veterans if they had expert advice on how to understand and support them in the workplace

Base: All respondents

		Bro	ad Regi	ion			Regiona	al Segme	ents		
	Total	Nrth (a)	Mids (b)	Sth (c)	Scotland / NI (d)	NE / Y&H (e)	NW / N Wales / W Mids (f)	E Mids / E Anglia (g)	SW / S Wales (h)	Greater London (i)	South East (j)
Unweighted base	500	159	151	190	61	64	85	73	67	75	75
Base (000's)	1766	506*	514*	746*	173**	171**	327**	295**	210**	312**	278**
Strongly agree	570	133	178	259	40	47	119	72	57	129	105
	<i>32%</i>	<i>26%</i>	<i>35%</i>	<i>35%</i>	<i>23%</i>	<i>28%</i>	<i>36%</i>	24%	<i>27%</i>	<i>41%</i>	<i>38%</i>
Tend to agree	750	263	218	269	76	80	182	126	100	111	76
	<i>42%</i>	<i>52%</i>	<i>42%</i>	<i>36%</i>	44%	<i>47%</i>	<i>56%</i>	<i>42%</i>	<i>48%</i>	<i>36%</i>	<i>27%</i>
Tend to disagree	130	52	41	37	30	18	11	34	12	9	17
	<i>7%</i>	10%	<i>8</i> %	<i>5%</i>	<i>17%</i>	<i>10%</i>	<i>3</i> %	<i>12</i> %	<i>6%</i>	<i>3</i> %	<i>6%</i>
Strongly disagree	112	22	19	71	13	9	3	16	2	39	31
	<i>6%</i>	4%	<i>4%</i>	10%	<i>8%</i>	<i>5</i> %	1%	<i>5%</i>	1%	<i>13%</i>	11%
Don't know	203	36	57	110	13	17	13	48	39	24	50
	<i>12%</i>	<i>7%</i>	11%	<i>15%</i>	<i>7%</i>	10%	<i>4%</i>	16%	19%	<i>8%</i>	18%
Net: agree	1320	396	397	527	117	127	300	198	157	240	181
	<i>75%</i>	<i>78%</i>	<i>77%</i>	<i>71%</i>	<i>68%</i>	<i>74%</i>	<i>92%</i>	<i>67%</i>	<i>75%</i>	<i>77%</i>	<i>65%</i>
Net: disagree	242	74	60	108	43	26	14	50	14	48	47
	14%	15%	<i>12%</i>	<i>15%</i>	<i>25%</i>	15%	<i>4%</i>	1 <i>7%</i>	<i>7%</i>	16%	17%

Proportions/Means: Columns Tested (5% risk level) - a/b/c - d/e/f/g/h/i/j * small base; ** very small base (under 30) ineligible for sig testing



BUSINESS OPINION OMNIBUS - MARCH 2015 Fieldwork dates: 2nd to 12th March 2015

Table 3

Q1 To what extent do you agree or disagree with each of the following statements about former members of the Armed Forces (often know as Veterans)?

- UK businesses would hire more Veterans if they had expert advice on how to understand and support them in the workplace

Base: All respondents

		Broa	d Indu	stry				Bu	siness S	ector			
											Fin/Prop	Ed/ health/	Arts,
			Retail	0	Producti	Construc	Whole	Б	Hotels &	Transport	/Bus	Public	leisure
	Total	Manuf (a)	&Dist (b)	Srvs (c)	on (d)	tion (e)	-sale (f)	Retail (g)	Catering (h)	& Comms (i)	Services (j)	admin (k)	& other (I)
Unweighted base	500	132	154	214	69	63	58	63	41	33	92	40	41
Base (000's)	1766	426*	502*	838*	207**	219**	149**	169*	122**	184**	490**	117**	109**
Strongly agree	570 <i>32%</i>	153 <i>36%</i>	145 <i>29%</i>	273 <i>33%</i>	73 <i>35%</i>	79 <i>36%</i>	45 <i>30%</i>	28 16%	80 <i>66%</i>	72 <i>39%</i>	123 <i>25%</i>	45 <i>38%</i>	24 <i>22%</i>
Tend to agree	750 <i>42</i> %	206 <i>48%</i>	231 <i>46%</i>	313 <i>37%</i>	89 <i>43%</i>	117 <i>53%</i>	77 <i>52%</i>	87 <i>51%</i>	24 <i>20%</i>	67 <i>36%</i>	185 <i>38%</i>	56 <i>48%</i>	49 <i>44%</i>
Tend to disagree	130 <i>7%</i>	31 <i>7</i> %	57 11%	43 <i>5%</i>	24 12%	6 <i>3%</i>	4 <i>3</i> %	21 <i>13</i> %	3 <i>2%</i>	32 1 <i>7</i> %	26 <i>5%</i>	*	14 13%
Strongly disagree	112 <i>6%</i>	14 <i>3</i> %	23 <i>5%</i>	76 <i>9%</i>	10 <i>5</i> %	4 2%	2 1%	12 <i>7</i> %	*	9 <i>5%</i>	70 14%	2 <i>2</i> %	3 <i>3%</i>
Don't know	203 <i>12%</i>	23 <i>5</i> %	47 <i>9</i> %	134 <i>16%</i>	10 <i>5</i> %	13 <i>6%</i>	21 <i>14%</i>	21 <i>13</i> %	14 <i>12</i> %	4 2%	87 18%	14 <i>12%</i>	19 <i>18%</i>
Net: agree	1320 <i>75%</i>	359 <i>84%</i>	376 <i>75%</i>	585 <i>70%</i>	163 <i>79%</i>	196 <i>90%</i>	123 <i>82%</i>	115 <i>68%</i>	104 <i>86%</i>	139 <i>75%</i>	308 <i>63%</i>	100 <i>86%</i>	73 <i>66%</i>
Net: disagree	242 14%	44 10%	80 16%	118 <i>14%</i>	34 17%	10 <i>5%</i>	6 <i>4%</i>	33 19%	3 <i>3</i> %	41 <i>22</i> %	95 19%	3 <i>2</i> %	17 16%

Proportions/Means: Columns Tested (5% risk level) - a/b/c - d/e/f/g/h/i/j/k/l * small base; ** very small base (under 30) ineligible for sig testing



BUSINESS OPINION OMNIBUS - MARCH 2015 Fieldwork dates: 2nd to 12th March 2015

Table 3

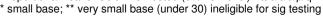
Q1 To what extent do you agree or disagree with each of the following statements about former members of the Armed Forces (often know as Veterans)?

- UK businesses would hire more Veterans if they had expert advice on how to understand and support them in the workplace

Base: All respondents

			,	Start B	usines	3		Web	site	Online pa	ayments	Busine	ss conf	idence	Econo	mic op	timism
													_	Stay	Optim-	Pessim	0
	Tatal	Bfr '80	100 00	'90-99	'00-05	'06-10	10.	Yes	No	Yes	No	Incr-	Decr-	the	istic	-istic	Stay the
	Total	(a)	'80-89 (b)	(c)	(d)	(p)	10+ (q)	(f)	(g)	(h)	(i)	ease (j)	ease (k)	same (I)	(net) (m)	(net) (n)	same (o)
Unweighted base	500	121	78	121	90	51	21	406	94	247	253	243	29	223	330	68	94
Base (000's)	1766	200*	287**	497*	426*	196**	130**	1175	590*	847*	919*	643*	99**	1009*	1160	287**	302**
Strongly agree	570 <i>32%</i>	72 <i>36%</i>	93 <i>32%</i>	169 <i>34%</i>	115 <i>27%</i>	58 <i>30%</i>	59 <i>46%</i>	410 <i>35%</i>	160 <i>27%</i>	314 <i>37%</i>	256 <i>28%</i>	211 <i>33%</i>	40 <i>40%</i>	312 <i>31%</i>	398 <i>34%</i>	87 <i>30%</i>	79 <i>26%</i>
Tend to agree	750 <i>42%</i>	69 <i>35%</i>	181 <i>63%</i>	233 <i>47%</i>	158 <i>37%</i>	56 <i>29%</i>	38 <i>29%</i>	474 40%	276 <i>47%</i>	300 <i>35%</i>	450 <i>49%</i>	285 <i>44%</i>	43 44%	415 <i>41%</i>	539 <i>46%</i>	81 <i>28%</i>	121 <i>40%</i>
Tend to disagree	130 7%	35 18‰	2 1%	20 <i>4%</i>	35 <i>8%</i>	19 <i>10%</i>	18 <i>14%</i>	92 <i>8%</i>	39 <i>7%</i>	59 <i>7%</i>	71 <i>8%</i>	36 <i>6%</i>	*	93 <i>9%</i>	72 <i>6%</i>	19 <i>7%</i>	39 <i>13%</i>
Strongly disagree	112 <i>6</i> %	11 <i>6%</i>	3 1%	20 <i>4%</i>	34 <i>8%</i>	31 <i>16%</i>	12 10%	93 <i>8%</i>	19 <i>3%</i>	45 <i>5</i> %	67 <i>7%</i>	18 <i>3%</i>	8 <i>8%</i>	86 <i>9%</i>	83 <i>7%</i>	25 <i>9</i> %	4 1%
Don't know	203 12%	12 <i>6%</i>	8 <i>3%</i>	55 11%	85 <i>20%</i>	32 16%	3 <i>2%</i>	106 <i>9%</i>	97 16%	129 <i>15%</i>	74 <i>8</i> %	92 14%	7 <i>7</i> %	104 <i>10%</i>	68 <i>6%</i>	75 <i>26%</i>	59 19%
Net: agree	1320 <i>75%</i>	141 <i>71%</i>	274 <i>95%</i>	402 <i>81%</i>	272 <i>64%</i>	114 <i>58%</i>	97 <i>75%</i>	884 <i>75%</i>	436 <i>74%</i>	614 <i>73%</i>	706 <i>77%</i>	496 <i>77%</i>	83 <i>84%</i>	726 <i>72%</i>	936 <i>81%</i>	168 <i>59%</i>	200 <i>66%</i>
Net: disagree	242 14%	47 23%	6 2%	40 <i>8%</i>	69 16%	50 <i>25%</i>	30 <i>23%</i>	185 <i>16%</i>	57 10%	104 <i>12%</i>	139 <i>15%</i>	55 <i>8%</i>	8 <i>8</i> %	179 <i>18%</i>	155 <i>13%</i>	44 15%	43 14%

Proportions/Means: Columns Tested (5% risk level) - a/b/c/d/p/q - f/g - h/i - j/k/l - m/n/o * small base; ** very small base (under 30) ineligible for sig testing





BUSINESS OPINION OMNIBUS - MARCH 2015 Fieldwork dates: 2nd to 12th March 2015

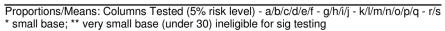
Table 4

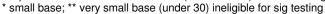
Q1 To what extent do you agree or disagree with each of the following statements about former members of the Armed Forces (often know as Veterans)?

- Some UK businesses are reluctant to hire veterans due to fears that they may suffer from psychological injuries

Base: All respondents

			N	lo. Em	ployee	S		No	. Empl	oyees	2				Turno	over			Turnov	er 2
	Total	Sole trader (a)	2-5 (b)	6-10 (c)	11-50 (d)	51-250 (e)	251+ (f)	1-2 (g)	3-4 (h)	5-10 (i)	11+ (j)	£50k- £100k (k)	£100k- £250k (I)	£250k- £500k (m)	£500k- £1m (n)	£1m-£5m (o)	£5m-£20m (p)	£20m+ (q)	£50k-£1m (r)	£1m+ (s)
Unweighted base	500	50	75	75	150	100	50	74	34	92	300	84	52	38	65	136	62	63	239	261
Base (000's)	1766	457*	678*	379*	208*	36*	9*	707*	270**	536*	253	506*	634*	185**	236*	156*	20*	29**	1560	206*
Strongly agree	282	48	152	35	40	5	2	98	43	95	47	46	160	4	29	31	5	6	240	42
	16%	11%	<i>22%</i>	<i>9%</i>	19%	14%	23%	14%	16%	18%	18%	<i>9</i> %	<i>25%</i>	2%	12%	<i>20%</i>	27 %	20%	<i>15%</i>	21%
Tend to agree	676	174	294	127	64	15	2	284	132	179	80	244	218	64	83	48	7	12	609	67
	<i>38%</i>	<i>38%</i>	<i>43%</i>	<i>34%</i>	<i>31%</i>	<i>41%</i>	<i>23%</i>	<i>40%</i>	<i>49%</i>	<i>33%</i>	<i>32%</i>	<i>48%</i>	<i>34%</i>	<i>34%</i>	<i>35%</i>	<i>31%</i>	33%	<i>41%</i>	<i>39%</i>	<i>33%</i>
Tend to disagree	365	100	107	109	39	9	2	178	11	127	50	129	74	60	42	49	3	8	306	60
	<i>2</i> 1%	<i>22%</i>	<i>16%</i>	<i>29%</i>	19%	<i>25%</i>	20%	<i>25%</i>	<i>4%</i>	<i>2</i> 4%	<i>20%</i>	<i>26%</i>	12%	<i>33%</i>	18%	31%	I 14%	<i>28%</i>	<i>20%</i>	<i>2</i> 9%
Strongly disagree	263	87	62	59	47	5	2	96	32	79	55	36	99	52	55	13	4	3	243	20
	<i>15%</i>	19%	<i>9%</i>	16%	23%k	14%	25%k	14%	12%	15%	<i>22%</i>	<i>7%</i>	16%	<i>28%</i>	23 %	k <i>9</i> %	18%	• 9%	16%	10%
Don't know	180	48	63	49	18	2	1	51	53	56	21	50	82	5	26	15	1	*	163	17
	<i>10%</i>	10%	<i>9%</i>	13%	<i>8%</i>	6%	9%	<i>7%</i>	19%	10%	<i>8%</i>	10%	13%	<i>2</i> %	11%	<i>10%</i>	<i>7</i> %	1%	<i>10%</i>	<i>8%</i>
Net: agree	958	222	446	162	103	20	4	382	175	274	127	290	378	68	112	79	12	18	848	109
	<i>54%</i>	49%	66%c	<i>43%</i>	<i>50%</i>	<i>55%</i>	46%	<i>54%</i>	<i>65%</i>	<i>51%</i>	<i>50%</i>	<i>57%</i>	<i>60%</i>	<i>37%</i>	<i>48%</i>	<i>51%</i>	<i>60%</i>	<i>61%</i>	<i>54%</i>	<i>53%</i>
Net: disagree	628	187	169	167	87	14	4	274	43	207	105	166	174	112	97	62	7	11	549	80
	<i>36%</i>	<i>41%</i>	<i>25%</i>	44%l	• 42%k	39%	45%b	39%	16%	<i>3</i> 9%	<i>41%</i>	<i>33%</i>	<i>27%</i>	<i>61%</i>	41%	<i>40%</i>	33%	<i>38%</i>	<i>35%</i>	<i>39%</i>







BUSINESS OPINION OMNIBUS - MARCH 2015 Fieldwork dates: 2nd to 12th March 2015

Table 4

Q1 To what extent do you agree or disagree with each of the following statements about former members of the Armed Forces (often know as Veterans)?

- Some UK businesses are reluctant to hire veterans due to fears that they may suffer from psychological injuries

Base: All respondents

		Bro	ad Reg	ion			Region	al Segme	ents		
	Total	Nrth (a)	Mids (b)	Sth (c)	Scotland / NI (d)	NE / Y&H (e)	NW / N Wales / W Mids (f)	E Mids / E Anglia (g)	SW / S Wales (h)	Greater London (i)	South East (j)
Unweighted base	500	159	151	190	61	64	85	73	67	75	75
Base (000's)	1766	506*	514*	746*	173**	171**	327**	295**	210**	312**	278**
Strongly agree	282	130	73	79	58	26	91	16	23	27	41
	16%	26‰	14%	11%	<i>33%</i>	<i>15%</i>	<i>28%</i>	<i>5%</i>	11%	<i>9</i> %	<i>15%</i>
Tend to agree	676	195	168	312	67	67	104	96	92	173	75
	<i>38%</i>	<i>39%</i>	<i>33%</i>	<i>42</i> %	<i>39%</i>	<i>39%</i>	<i>32%</i>	<i>33%</i>	<i>44%</i>	<i>55%</i>	<i>27%</i>
Tend to disagree	365	66	119	180	21	27	45	92	31	47	103
	<i>21%</i>	13%	<i>23%</i>	<i>24%</i>	<i>12</i> %	16%	14%	<i>31%</i>	<i>15%</i>	15%	<i>37%</i>
Strongly disagree	263	61	90	112	12	20	62	49	36	42	41
	15%	<i>12%</i>	18%	<i>15%</i>	<i>7</i> %	<i>12%</i>	19%	<i>17</i> %	<i>17%</i>	14%	<i>15%</i>
Don't know	180	54	63	63	14	30	25	42	28	23	17
	<i>10%</i>	11%	12%	<i>8%</i>	<i>8</i> %	<i>18%</i>	8%	14%	1 <i>3%</i>	<i>7%</i>	<i>6%</i>
Net: agree	958	325	241	391	125	94	195	112	115	199	117
	<i>54%</i>	<i>64%</i>	<i>47</i> %	<i>52%</i>	<i>73%</i>	<i>55%</i>	<i>60%</i>	<i>38%</i>	<i>55%</i>	<i>64%</i>	<i>42%</i>
Net: disagree	628	127	210	291	33	47	106	141	68	89	144
	<i>36%</i>	<i>25%</i>	<i>41%</i>	<i>39%</i>	19%	<i>27%</i>	<i>33%</i>	<i>48%</i>	<i>32%</i>	<i>29%</i>	<i>52%</i>

Proportions/Means: Columns Tested (5% risk level) - a/b/c - d/e/f/g/h/i/j * small base; ** very small base (under 30) ineligible for sig testing



BUSINESS OPINION OMNIBUS - MARCH 2015 Fieldwork dates: 2nd to 12th March 2015

Table 4

Q1 To what extent do you agree or disagree with each of the following statements about former members of the Armed Forces (often know as Veterans)?
- Some UK businesses are reluctant to hire veterans due to fears that they may suffer from psychological injuries

Base: All respondents

		Broa	ad Indu	stry				Bu	siness S	ector			
	Total	Manuf	Retail &Dist	Srvs	Producti on	Construc tion	Whole -sale	Retail	Hotels & Catering	Transport & Comms	Fin/Prop /Bus Services	Ed/ health/ Public admin	Arts, leisure & other
		(a)	(b)	(c)	(d)	(e)	(f)	(g)	(h)	(i)	(j)	(k)	(I)
Unweighted base	500	132	154	214	69	63	58	63	41	33	92	40	41
Base (000's)	1766	426*	502*	838*	207**	219**	149**	169*	122**	184**	490**	117**	109**
Strongly agree	282	39	55	189	28	11	12	22	60	21	96	23	10
	16%	<i>9%</i>	11%	<i>23%</i>	13%	<i>5</i> %	<i>8%</i>	13%	<i>49%</i>	11%	<i>20%</i>	<i>20%</i>	<i>9</i> %
Tend to agree	676	196	218	261	67	130	51	70	24	98	153	38	45
	<i>38%</i>	<i>46%</i>	<i>44%</i>	<i>31%</i>	<i>32%</i>	<i>59%</i>	<i>34%</i>	<i>42%</i>	19%	<i>53%</i>	<i>31%</i>	<i>33%</i>	<i>41%</i>
Tend to disagree	365	113	131	121	77	37	34	53	9	44	66	21	25
	<i>2</i> 1%	<i>27%</i>	<i>26%</i>	<i>14%</i>	<i>37</i> %	<i>17%</i>	<i>23%</i>	<i>31%</i>	<i>8%</i>	<i>2</i> 4%	13%	<i>18%</i>	<i>23%</i>
Strongly disagree	263	43	57	163	27	16	22	17	14	18	128	9	11
	<i>15%</i>	10%	11%	<i>19%</i>	13%	<i>7%</i>	15%	10%	12%	<i>10%</i>	<i>26%</i>	<i>8%</i>	10%
Don't know	180	35	40	105	9	26	31	6	15	4	47	25	18
	<i>10%</i>	<i>8%</i>	<i>8%</i>	<i>13%</i>	<i>4</i> %	12%	<i>21%</i>	<i>3%</i>	<i>12</i> %	2%	10%	<i>22%</i>	<i>17%</i>
Net: agree	958	235	273	449	94	141	62	93	84	118	249	61	55
	<i>54%</i>	<i>55%</i>	<i>54%</i>	<i>54%</i>	<i>46%</i>	<i>64%</i>	<i>42%</i>	<i>55%</i>	<i>69%</i>	<i>64%</i>	<i>51%</i>	<i>52%</i>	<i>50%</i>
Net: disagree	628	156	188	284	104	52	56	70	24	62	194	30	36
	<i>36%</i>	<i>37%</i>	<i>38%</i>	<i>34%</i>	<i>50%</i>	24%	<i>38%</i>	<i>42%</i>	19%	<i>34</i> %	<i>40%</i>	<i>26%</i>	<i>33%</i>

Proportions/Means: Columns Tested (5% risk level) - a/b/c - d/e/f/g/h/i/j/k/l * small base; ** very small base (under 30) ineligible for sig testing



BUSINESS OPINION OMNIBUS - MARCH 2015

Fieldwork dates: 2nd to 12th March 2015

Table 4

Q1 To what extent do you agree or disagree with each of the following statements about former members of the Armed Forces (often know as Veterans)?

- Some UK businesses are reluctant to hire veterans due to fears that they may suffer from psychological injuries

Base: All respondents

Start Business Online payments **Business confidence** Economic optimism Website Stay Optim-Pessim Incr-Decrthe istic -istic Stav the Total Bfr '80 '80-89 '90-99 | '00-05 '06-10 10+ Yes No Yes No (net) same ease ease same (net) (a) (b) (c) (d) (p) (q) (f) (g) (h) (i) (i) (k) (I) (m) (n) (o) Unweighted base 500 121 78 121 90 51 21 406 94 247 253 243 29 223 330 68 94 Base (000's) 200* 287** 497 426* 196** 130* 1175 590* 847* 919* 643* 99** 1009 1160 287** 302* 1766 Strongly agree 282 20 68 75 43 19 54 152 130 119 163 95 18 160 212 17 50 16% 10% 24% 15% 10% 10% 41% 13% 22% 14% 18% 15% 18% 16% 18% 6% 17% 676 97 176 70 27 472 203 397 74 80 Tend to agree 158 146 307 369 246 26 512 55% 21% 40% 27% 38% 48% 29% 41% 36% 34% 36% 40% 38% 27% 39% 44% 26% Tend to disagree 39 74 58 31 67 94 365 36 113 253 112 159 206 141 19 206 205 21% 20% 23% 30% 23% 22% 19% 22% 20% 18% 31% 13% 17% 19% 22% 19% 23% Strongly disagree 19 93 83 28 3 190 73 263 36 179 84 108 34 121 122 83 58 15% 18% 7% 19% 20% 14% 3% 16% 12% 21%i 9% 17% 34% 12% 11% 29% 19% Don't know 180 8 6 71 50 21 16 108 72 83 98 53 2 126 109 46 20 10% 4% 2% 14% 12% 11% 12% 9% 12% 10% 11% 8% 2% 12% 16% 7% 9% 425 557 117 226 220 219 89 81 624 334 532 341 44 724 91 131 Net: agree 958 54% 58% 79% 44% 51% 45% 62% 53% 57% 50% 58% 53% 45% 55% 62% 32% 43% 75 157 185 339 53 327 150 Net: disagree 628 56 206 86 34 443 290 248 326 151 26% 28% 36% 38% 19% 41% 37% 44% 38% 31% 40% 32% 39% 54% 32% 52% 50%

Proportions/Means: Columns Tested (5% risk level) - a/b/c/d/p/q - f/g - h/i - j/k/l - m/n/o

* small base: ** very small base (under 30) ineligible for sig testing



BUSINESS OPINION OMNIBUS - MARCH 2015 Fieldwork dates: 2nd to 12th March 2015

Table 5

Q1 To what extent do you agree or disagree with each of the following statements about former members of the Armed Forces (often know as Veterans)?

- UK businesses don't know enough about external support available to Veterans with psychological injuries in the workplace

Base: All respondents

			Ņ	lo. Em	ployees	•		No	. Empl	oyees	2				Turno	over			Turnov	er 2
	Total	Sole trader (a)	2-5 (b)	6-10 (c)	11-50 (d)	51-250 (e)	251+ (f)	1-2 (g)	3-4 (h)	5-10 (i)	11+ (j)	£50k- £100k (k)	£100k- £250k (I)	£250k- £500k (m)	£500k- £1m (n)	£1m-£5m (o)	£5m-£20m (p)	£20m+	£50k-£1m (r)	£1m+ (s)
Unweighted base	500	50	75	75	150	100	50	74	34	92	300	84	52	38	65	136	62	63	239	261
Base (000's)	1766	457*	678*	379*	208*	36*	9*	707*	270**	536*	253	506*	634*	185**	236*	156*	20*	29**	1560	206*
Strongly agree	599 <i>34%</i>	62 14%	314 46%a	122 ne 32 %	90 a 43%a	8 23%	3 30%a	164 23%	99 <i>37%</i>	235 44%g	101 40%	108 9 <i>21%</i>	279 44%	42 k <i>23%</i>	104 44%l	50 32%	8 41%	9 k <i>29%</i>	533 <i>34%</i>	66 <i>32%</i>
Tend to agree	728 41%	200 <i>44%</i>	238 <i>35%</i>	196 52%	71 34%	19 52%d	4 43%	321 <i>45%</i>	92 <i>34%</i>	220 41%	94 <i>37%</i>	251 50 %r	220 1 <i>35%</i>	99 <i>53%</i>	62 <i>26%</i>	72 46%i	9 n <i>44%</i>	15 <i>51%</i>	632 <i>41%</i>	96 <i>47%</i>
Tend to disagree	108 <i>6%</i>	47 10%	13 <i>2%</i>	25 <i>7%</i>	17 <i>8%</i>	4 12%b	1 12%b	47 7%	7 2%	32 <i>6%</i>	22 <i>9</i> %	61 12%l	*	13 <i>7%</i>	18 7%l	12 7%l	1 ı 3 %	3 1 <i>12</i> %	92 <i>6%</i>	16 <i>8%</i>
Strongly disagree	45 <i>3</i> %	12 <i>3</i> %	18 <i>3%</i>	9 <i>2</i> %	5 <i>2%</i>	1 <i>2%</i>	* 2%	12 <i>2%</i>	4 1%	23 4%	6 <i>2</i> %	7 1%	-	13 <i>7%</i>	18 8%l	7 4%l	* 1%	*	38 <i>2%</i>	7 3%
Don't know	286 16%	135 30‰	95 de 14%	26 <i>7%</i>	25 12%	4 10%	1 13%	162 23%i	68 <i>25%</i>	26 <i>5%</i>	30 <i>12%</i>	78 15%	134 <i>21%</i>	19 <i>10%</i>	34 15%	16 <i>10%</i>	2 10%	2 <i>7</i> %	266 17%	20 10%
Net: agree	1327 <i>75%</i>	262 <i>57</i> %	552 81%a	319 1 84 %	161 a 78 %a	27 <i>76%</i>	6 <i>73%</i>	486 <i>69%</i>	192 <i>71%</i>	455 <i>85%</i>	195 <i>77%</i>	359 <i>71%</i>	499 <i>79%</i>	141 <i>76%</i>	166 <i>70%</i>	122 <i>78%</i>	17 <i>86%</i>	23 <i>80%</i>	1165 <i>75%</i>	162 <i>79%</i>
Net: disagree	153 <i>9</i> %	60 13%	31 <i>5%</i>	34 <i>9</i> %	21 10%	5 14%b	1 14%b	60 8%	11 <i>4%</i>	55 10%	28 11%	69 14%l	*	26 14%	35 15%l	19 12%	1 4%	4 12%	130 <i>8%</i>	23 11%

Proportions/Means: Columns Tested (5% risk level) - a/b/c/d/e/f - g/h/i/j - k/l/m/n/o/p/q - r/s * small base; ** very small base (under 30) ineligible for sig testing



BUSINESS OPINION OMNIBUS - MARCH 2015 Fieldwork dates: 2nd to 12th March 2015

Table 5


Q1 To what extent do you agree or disagree with each of the following statements about former members of the Armed Forces (often know as Veterans)?

- UK businesses don't know enough about external support available to Veterans with psychological injuries in the workplace

Base: All respondents

		Bro	ad Regi	ion			Regiona	al Segme	ents		
	Total	Nrth (a)	Mids (b)	Sth (c)	Scotland / NI (d)	NE / Y&H (e)	NW / N Wales / W Mids (f)	E Mids / E Anglia (g)	SW / S Wales (h)	Greater London (i)	South East (j)
Unweighted base	500	159	151	190	61	64	85	73	67	75	75
Base (000's)	1766	506*	514*	746*	173**	171**	327**	295**	210**	312**	278**
Strongly agree	599	173	191	236	80	55	115	86	56	120	87
	<i>34%</i>	<i>34%</i>	<i>37%</i>	<i>32%</i>	<i>46%</i>	<i>32%</i>	<i>35%</i>	<i>29%</i>	<i>27%</i>	<i>38%</i>	<i>31%</i>
Tend to agree	728	247	176	305	76	95	117	113	121	133	73
	<i>41%</i>	49%	<i>34%</i>	<i>41%</i>	<i>44%</i>	<i>56%</i>	<i>36%</i>	<i>38%</i>	<i>57%</i>	<i>43%</i>	<i>26%</i>
Tend to disagree	108	21	41	46	3	1	29	28	3	6	37
	<i>6%</i>	<i>4%</i>	<i>8%</i>	<i>6%</i>	<i>2</i> %	1%	<i>9%</i>	<i>9%</i>	1%	<i>2%</i>	13%
Strongly disagree	45 <i>3%</i>	14 <i>3</i> %	20 <i>4%</i>	11 <i>1%</i>	4 2%	1 1%	26 <i>8%</i>	-	12 <i>5</i> %	*	3 1%
Don't know	286	52	86	148	9	18	40	68	19	53	78
	<i>16%</i>	10%	17%	<i>20%</i>	<i>5</i> %	<i>11%</i>	<i>12%</i>	<i>23%</i>	<i>9%</i>	17%	<i>28%</i>
Net: agree	1327	420	367	541	156	150	232	200	176	253	160
	<i>75%</i>	<i>83%</i>	<i>71%</i>	<i>73%</i>	<i>91%</i>	<i>88%</i>	71%	<i>68%</i>	<i>84%</i>	<i>81%</i>	<i>57%</i>
Net: disagree	153	35	61	57	7	2	54	28	14	6	40
	<i>9</i> %	<i>7%</i>	<i>12%</i>	<i>8%</i>	4%	1%	17%	<i>9</i> %	<i>7</i> %	<i>2</i> %	15%

Proportions/Means: Columns Tested (5% risk level) - a/b/c - d/e/f/g/h/i/j * small base; ** very small base (under 30) ineligible for sig testing





BUSINESS OPINION OMNIBUS - MARCH 2015 Fieldwork dates: 2nd to 12th March 2015

Table 5

Q1 To what extent do you agree or disagree with each of the following statements about former members of the Armed Forces (often know as Veterans)?

- UK businesses don't know enough about external support available to Veterans with psychological injuries in the workplace

Base: All respondents

		Broa	ad Indu	stry				Bu	siness S	ector			
			Retail		Producti	Construc	Whole		Hotels &	Transport	Fin/Prop /Bus	Ed/ health/ Public	Arts, leisure
	Total	Manuf (a)	&Dist (b)	Srvs (c)	on (d)	tion (e)	-sale (f)	Retail (g)	Catering (h)	& Comms (i)	Services (j)	admin (k)	& other (I)
Unweighted base	500	132	154	214	69	63	58	63	41	33	92	40	41
Base (000's)	1766	426*	502*	838*	207**	219**	149**	169*	122**	184**	490**	117**	109**
Strongly agree	599 <i>34%</i>	161 <i>38%</i>	172 <i>34%</i>	266 <i>32%</i>	70 <i>34%</i>	91 <i>42%</i>	39 <i>26%</i>	61 <i>36%</i>	77 64%	72 <i>39%</i>	136 <i>28%</i>	26 <i>22%</i>	27 <i>25%</i>
Tend to agree	728 41%	179 <i>42%</i>	216 <i>43%</i>	333 <i>40%</i>	87 <i>42%</i>	92 <i>42%</i>	63 <i>42%</i>	69 <i>41%</i>	23 19%	84 <i>46%</i>	201 <i>41%</i>	64 <i>55%</i>	46 <i>42%</i>
Tend to disagree	108 <i>6%</i>	32 <i>8</i> %	23 <i>5</i> %	52 <i>6%</i>	18 <i>9%</i>	14 <i>6%</i>	5 <i>3%</i>	2 1%	*	16 <i>9%</i>	34 <i>7%</i>	8 <i>7%</i>	10 <i>9%</i>
Strongly disagree	45 <i>3</i> %	15 <i>4%</i>	23 <i>5</i> %	7 1%	8 <i>4%</i>	7 <i>3</i> %	10 <i>7%</i>	9 <i>5%</i>	4 <i>3</i> %	4 2%	3 1%	- -	-
Don't know	286 16%	39 <i>9</i> %	68 14%	179 <i>21%</i>	24 12%	15 <i>7%</i>	33 <i>22%</i>	28 17%	17 14%	7 4%	117 <i>24%</i>	19 <i>16%</i>	26 <i>24%</i>
Net: agree	1327 <i>75%</i>	340 <i>80%</i>	388 <i>77%</i>	599 <i>71%</i>	157 <i>76%</i>	183 <i>84%</i>	102 <i>68%</i>	130 <i>77%</i>	100 <i>82</i> %	156 <i>85%</i>	336 <i>69%</i>	90 <i>77%</i>	73 <i>67%</i>
Net: disagree	153 <i>9</i> %	47 11%	46 <i>9</i> %	59 <i>7%</i>	26 13%	21 <i>10%</i>	15 10%	11 <i>6%</i>	4 4%	20 11%	37 <i>8</i> %	8 <i>7</i> %	10 <i>9%</i>

Proportions/Means: Columns Tested (5% risk level) - a/b/c - d/e/f/g/h/i/j/k/l * small base; ** very small base (under 30) ineligible for sig testing



BUSINESS OPINION OMNIBUS - MARCH 2015 Fieldwork dates: 2nd to 12th March 2015

Table 5

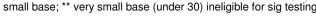
Q1 To what extent do you agree or disagree with each of the following statements about former members of the Armed Forces (often know as Veterans)?

- UK businesses don't know enough about external support available to Veterans with psychological injuries in the workplace

Base: All respondents

			,	Start B	usines	3		Web	site	Online p	ayments	Busine	ss conf	idence	Econo	mic op	timism
												Incr-	Decr-	Stay the	Optim- istic	Pessim -istic	Stay the
	Total	Bfr '80 (a)	'80-89 (b)	'90-99 (c)	'00-05 (d)	'06-10 (p)	10+ (q)	Yes (f)	No (g)	Yes (h)	No (i)	ease (j)	ease (k)	same (I)	(net) (m)	(net) (n)	same (o)
Unweighted base	500	121	78	121	90	51	21	406	94	247	253	243	29	223	330	68	94
Base (000's)	1766	200*	287**	497*	426*	196**	130**	1175	590*	847*	919*	643*	99**	1009*	1160	287**	302**
Strongly agree	599 <i>34%</i>	53 <i>27%</i>	112 <i>39%</i>	193 <i>39%</i>	107 <i>25%</i>	72 <i>37%</i>	57 44%	405 <i>34%</i>	194 <i>33%</i>	343 <i>40%</i>	257 <i>28%</i>	211 <i>33%</i>	46 <i>47%</i>	333 <i>33%</i>	418 <i>36%</i>	90 <i>31%</i>	85 <i>28%</i>
Tend to agree	728 41%	105 <i>52%</i>	121 <i>42</i> %	197 <i>40%</i>	193 <i>45%</i>	53 <i>27%</i>	46 <i>35%</i>	471 <i>40%</i>	257 <i>44%</i>	337 <i>40%</i>	391 <i>43%</i>	296 <i>46%</i>	45 <i>45%</i>	388 <i>38%</i>	527 <i>45%</i>	112 <i>39%</i>	86 <i>29%</i>
Tend to disagree	108 <i>6%</i>	17 <i>9%</i>	10 <i>3%</i>	37 <i>7%</i>	19 <i>4%</i>	25 13%	-	95 <i>8%</i>	13 <i>2%</i>	50 <i>6%</i>	57 <i>6%</i>	34 <i>5</i> %	*	73 <i>7</i> %	41 <i>4%</i>	37 1 <i>3</i> %	30 10%
Strongly disagree	45 <i>3%</i>	5 <i>2</i> %	11 <i>4%</i>	10 <i>2</i> %	4 1%	10 <i>5%</i>	5 4%	45 <i>4%</i>	*	20 <i>2</i> %	25 <i>3</i> %	16 <i>3</i> %	*	28 <i>3%</i>	34 <i>3%</i>	-	11 <i>4%</i>
Don't know	286 <i>16%</i>	20 10%	34 <i>12</i> %	60 12%	103 <i>24%</i>	36 <i>18%</i>	23 17%	160 <i>14%</i>	126 <i>21%</i>	97 11%	189 <i>21%</i>	86 13%	7 <i>7</i> %	187 <i>18%</i>	140 <i>12%</i>	48 17%	89 <i>30%</i>
Net: agree	1327 <i>75%</i>	158 <i>79%</i>	232 <i>81%</i>	390 <i>78%</i>	300 <i>70%</i>	125 <i>64%</i>	103 <i>79%</i>	876 <i>75%</i>	451 <i>76%</i>	679 <i>80%</i>	648 <i>71%</i>	507 <i>79%</i>	91 <i>92%</i>	721 <i>71%</i>	945 <i>81%</i>	202 <i>70%</i>	172 <i>57</i> %
Net: disagree	153 <i>9%</i>	22 11%	21 <i>7</i> %	47 9%	23 <i>5</i> %	35 <i>18%</i>	5 4%	140 12%g	13 <i>2%</i>	70 <i>8%</i>	82 <i>9%</i>	50 <i>8%</i>	1 1%	102 <i>10%</i>	75 <i>6%</i>	37 1 <i>3</i> %	41 <i>14%</i>

Proportions/Means: Columns Tested (5% risk level) - a/b/c/d/p/q - f/g - h/i - j/k/l - m/n/o * small base; ** very small base (under 30) ineligible for sig testing





BUSINESS OPINION OMNIBUS - MARCH 2015 Fieldwork dates: 2nd to 12th March 2015

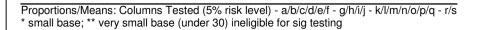
Table 6

Q1 To what extent do you agree or disagree with each of the following statements about former members of the Armed Forces (often know as Veterans)?

- Veterans have important skills which could benefit UK businesses

Base: All respondents

			N	lo. Em	ployees	S		No	. Empl	oyees	2				Turno	over			Turnov	er 2
	Total	Sole trader (a)	2-5 (b)	6-10 (c)	11-50 (d)	51-250 (e)	251+ (f)	1-2 (g)	3-4 (h)	5-10 (i)	11+ (j)	£50k- £100k (k)	£100k- £250k (I)	£250k- £500k (m)	£500k- £1m (n)	£1m-£5m (o)	£5m-£20m (p)	£20m+ (q)	£50k-£1m (r)	£1m+ (s)
Unweighted base	500	50	75	75	150	100	50	74	34	92	300	84	52	38	65	136	62	63	239	261
Base (000's)	1766	457*	678*	379*	208*	36*	9*	707*	270**	536*	253	506*	634*	185**	236*	156*	20*	29**	1560	206*
Strongly agree	787 <i>45%</i>	143 <i>31%</i>	337 <i>50%</i>	180 <i>48%</i>	107 52%a	14 <i>3</i> 9%	5 61%	257 e <i>36%</i>	113 <i>42%</i>	290 <i>54%</i>	127 <i>50%</i>	175 <i>35%</i>	305 <i>48%</i>	83 <i>45%</i>	121 <i>51%</i>	80 <i>51%</i>	10 <i>52</i> %	13 <i>44%</i>	684 <i>44%</i>	103 <i>50%</i>
Tend to agree	693 <i>39%</i>	219 <i>48%</i>	233 <i>34%</i>	148 <i>39%</i>	71 <i>34%</i>	19 52 %b	3 odf <i>29%</i>	329 <i>47%</i>	82 <i>31%</i>	188 <i>35%</i>	93 <i>37%</i>	266 <i>53%</i>	203 <i>32%</i>	65 <i>35%</i>	77 <i>3</i> 3%	57 <i>37</i> %	8 <i>40%</i>	16 <i>55%</i>	612 <i>39%</i>	81 <i>40%</i>
Tend to disagree	46 <i>3%</i>	-	33 <i>5%</i>	9 <i>2</i> %	2 1%	2 5%a	- ıd -	14 <i>2%</i>	19 <i>7%</i>	9 <i>2%</i>	4 2%	17 <i>3</i> %	5 1%	16 <i>9%</i>	-	7 4%	* 1%	* 1%	39 <i>2%</i>	7 3%
Strongly disagree	15 <i>1%</i>	-	7 1%	3 1%	3 <i>2</i> %	* 1%a	* 4%a	- 1 -	-	10 <i>2%</i>	4 2%	-	2	7 4%	3 1%	2 1%	* 1%	- k -	13 <i>1%</i>	2 1%
Don't know	226 13%	94 21%e	69 10%	38 10%	23 11%	1 <i>3%</i>	1 <i>7</i> %	107 <i>15%</i>	56 <i>21%</i>	38 <i>7%</i>	25 10%	48 <i>9%</i>	117 <i>19%</i>	14 <i>7%</i>	34 14%	11 <i>7%</i>	1 <i>6</i> %	*	213 <i>14%</i>	13 <i>6%</i>
Net: agree	1480 <i>84%</i>	362 <i>79%</i>	570 <i>84%</i>	329 <i>87%</i>	179 <i>86%</i>	33 <i>90%</i>	8 <i>89%</i>	586 <i>83%</i>	196 <i>72%</i>	479 <i>89%</i>	219 <i>87%</i>	441 <i>87</i> %	509 <i>80%</i>	148 <i>80%</i>	198 <i>84%</i>	137 <i>88%</i>	19 <i>92</i> %	29 <i>99%</i>	1296 <i>83%</i>	184 <i>90%</i>
Net: disagree	60 <i>3%</i>	-	40 <i>6%</i>	12 <i>3</i> %	6 <i>3</i> %	2 7%a	* 4%6	14 2%	19 <i>7%</i>	19 <i>4%</i>	8 <i>3</i> %	17 <i>3</i> %	8 1%	23 13%	3 1%	8 <i>5</i> %	* 2%	* 1%	52 <i>3</i> %	9 <i>4%</i>





BUSINESS OPINION OMNIBUS - MARCH 2015 Fieldwork dates: 2nd to 12th March 2015

Table 6

Q1 To what extent do you agree or disagree with each of the following statements about former members of the Armed Forces (often know as Veterans)?

- Veterans have important skills which could benefit UK businesses

Base: All respondents

		Bro	ad Reg	ion			Regiona	al Segme	ents		
	Total	Nrth (a)	Mids (b)	Sth (c)	Scotland / NI (d)	NE / Y&H (e)	NW / N Wales / W Mids (f)	E Mids / E Anglia (g)	SW / S Wales (h)	Greater London (i)	South East (j)
Unweighted base	500	159	151	190	61	64	85	73	67	75	75
Base (000's)	1766	506*	514*	746*	173**	171**	327**	295**	210**	312**	278**
Strongly agree	787 <i>45%</i>	208 <i>41%</i>	246 <i>48%</i>	333 <i>45%</i>	73 <i>42%</i>	51 <i>30%</i>	175 <i>53%</i>	122 <i>41%</i>	84 <i>40%</i>	120 <i>38%</i>	164 <i>59%</i>
Tend to agree	693 <i>39%</i>	233 <i>46%</i>	180 <i>35%</i>	280 <i>38%</i>	78 <i>45%</i>	89 <i>52%</i>	128 <i>39%</i>	105 <i>36%</i>	87 <i>41%</i>	137 <i>44%</i>	68 <i>24%</i>
Tend to disagree	46 <i>3%</i>	10 <i>2%</i>	28 <i>5%</i>	8 1%	1 1%	9 <i>5%</i>	1	27 <i>9</i> %	4 2%	3 1%	1 *
Strongly disagree	15 <i>1%</i>	4 1%	-	11 <i>1%</i>	4 2%	*	- -	-	9 <i>4%</i>	*	1 *
Don't know	226 13%	51 <i>10%</i>	60 12%	115 <i>15</i> %	17 10%	21 <i>12</i> %	23 <i>7%</i>	42 14%	26 12%	52 17%	46 16%
Net: agree	1480 <i>84%</i>	441 <i>87</i> %	426 <i>83%</i>	613 <i>82%</i>	151 <i>87%</i>	140 <i>82%</i>	303 <i>93%</i>	227 <i>77%</i>	171 <i>81%</i>	257 <i>82%</i>	231 <i>83%</i>
Net: disagree	60 <i>3%</i>	14 <i>3</i> %	28 <i>5%</i>	18 <i>2</i> %	5 <i>3%</i>	9 <i>5</i> %	1	27 <i>9</i> %	13 <i>6%</i>	3 1%	1

Proportions/Means: Columns Tested (5% risk level) - a/b/c - d/e/f/g/h/i/j * small base; ** very small base (under 30) ineligible for sig testing



BUSINESS OPINION OMNIBUS - MARCH 2015 Fieldwork dates: 2nd to 12th March 2015

Table 6

Q1 To what extent do you agree or disagree with each of the following statements about former members of the Armed Forces (often know as Veterans)?

- Veterans have important skills which could benefit UK businesses

Base: All respondents

		Broa	ad Indu	stry				Bu	siness S	ector			
										_	Fin/Prop	Ed/ health/	Arts,
	Total	Manuf (a)	Retail &Dist (b)	Srvs (c)	Producti on (d)	Construc tion (e)	Whole -sale (f)	Retail (g)	Hotels & Catering (h)	Transport & Comms (i)	/Bus Services (j)	Public admin (k)	leisure & other (I)
Unweighted base	500	132	154	214	69	63	58	63	41	33	92	40	41
Base (000's)	1766	426*	502*	838*	207**	219**	149**	169*	122**	184**	490**	117**	109**
Strongly agree	787 <i>45%</i>	165 <i>39%</i>	221 <i>44%</i>	402 <i>48%</i>	94 <i>45%</i>	71 <i>32%</i>	59 <i>40%</i>	75 <i>45%</i>	83 <i>68%</i>	86 <i>47%</i>	214 <i>44%</i>	65 <i>56%</i>	40 <i>37%</i>
Tend to agree	693 <i>39%</i>	196 <i>46%</i>	234 <i>47%</i>	262 <i>31%</i>	81 <i>39%</i>	115 <i>53%</i>	82 <i>55%</i>	84 <i>50%</i>	25 <i>20%</i>	68 <i>37%</i>	147 <i>30%</i>	38 <i>32%</i>	53 <i>49%</i>
Tend to disagree	46 <i>3</i> %	13 <i>3</i> %	14 <i>3</i> %	19 <i>2%</i>	10 <i>5%</i>	3 <i>2</i> %	1 1%	-	3 <i>3</i> %	13 <i>7%</i>	14 <i>3</i> %	1 1%	1 1%
Strongly disagree	15 1%	7 2%	4 1%	3	-	7 <i>3</i> %	1 *	4 2%	2 <i>2</i> %	-	1	-	-
Don't know	226 13%	45 10%	29 <i>6%</i>	152 18%	22 11%	22 10%	7 4%	6 <i>3%</i>	8 <i>7%</i>	17 <i>9%</i>	115 <i>23%</i>	13 11%	16 <i>14%</i>
Net: agree	1480 <i>84%</i>	361 <i>85%</i>	455 <i>91%</i>	665 <i>79%</i>	175 <i>84%</i>	186 <i>85%</i>	141 <i>94%</i>	160 <i>95%</i>	108 <i>89%</i>	154 <i>84%</i>	360 <i>74%</i>	103 <i>88%</i>	93 <i>85%</i>
Net: disagree	60 <i>3</i> %	21 <i>5</i> %	18 <i>4%</i>	21 <i>3%</i>	10 <i>5%</i>	11 <i>5</i> %	2 1%	4 2%	6 <i>5</i> %	13 <i>7%</i>	14 <i>3</i> %	1 1%	1 1%

Proportions/Means: Columns Tested (5% risk level) - a/b/c - d/e/f/g/h/i/j/k/l * small base; ** very small base (under 30) ineligible for sig testing



BUSINESS OPINION OMNIBUS - MARCH 2015

Fieldwork dates: 2nd to 12th March 2015

Table 6

Q1 To what extent do you agree or disagree with each of the following statements about former members of the Armed Forces (often know as Veterans)?

- Veterans have important skills which could benefit UK businesses

Base: All respondents

Online payments **Business confidence** Economic optimism **Start Business** Website Stay Optim-Pessim Stay the Incr-Decrthe istic -istic Total Bfr '80 '80-89 '90-99 | '00-05 '06-10 10+ Yes No Yes No ease (net) same ease same (net) (a) (b) (c) (d) (p) (q) (f) (g) (h) (i) (i) (k) (I) (m) (n) (o) Unweighted base 500 121 78 121 90 51 21 406 94 247 253 243 29 223 330 68 94 Base (000's) 200* 287** 497 426* 196** 130* 1175 590* 847* 919* 643* 99** 1009* 1160 287** 302* 1766 Strongly agree 787 88 177 238 126 84 57 529 258 345 443 270 75 441 522 134 124 45% 44% 62% 48% 30% 43% 43% 45% 44% 41% 48% 42% 76% 44% 45% 47% 41% 182 173 76 65 258 356 22 Tend to agree 693 104 80 435 337 241 415 480 103 101 39% 50% 37% 39% 38% 23% 33% 39% 52% 28% 37% 41% 44% 40% 41% 41% 36% Tend to disagree 33 13 8 2 46 4 26 13 37 44 43 3% 2% 6% 1% 3% 2% **7%**l 4% 6% 4% 1% 1% Strongly disagree 3 15 3 8 14 11 10 14 1 1% 1% 2% 1% 1% 1% 2% 1% Don't know 226 3 26 67 99 23 8 164 61 124 102 77 1 148 100 49 75 13% 23%a 25% 13% 1% 9% 12% 6% 14% 10% 15% 11% 12% 1% 15% 17% 9% 192 122 964 512 97 856 237 225 257 421 299 160 516 681 799 1002 Net: agree 1480 96%d 84% 90% 85% 70% 82% 94% 82% 87% 80% 87% 80% 99% 85% 86% 83% 74% 5 9 28 13 47 13 41 5 57 2 Net: disagree 60 19 54 8%l 3% 2% 1% 2% 7% 6% 1% 4% 2% 5% 2% 1% 5% 1%

Proportions/Means: Columns Tested (5% risk level) - a/b/c/d/p/q - f/g - h/i - j/k/l - m/n/o * small base: ** very small base (under 30) ineligible for sig testing



BUSINESS OPINION OMNIBUS - MARCH 2015 Fieldwork dates: 2nd to 12th March 2015

Table 7

Q1 To what extent do you agree or disagree with each of the following statements about former members of the Armed Forces (often know as Veterans)?

- UK businesses have a responsibility to know whether any members of their workforce are Veterans or reservists

Base: All respondents

			Ŋ	lo. Em	ployee	s		No	. Empl	oyees	2				Turno	over			Turnov	er 2
	Total	Sole trader (a)	2-5 (b)	6-10 (c)	11-50 (d)	51-250 (e)	251+ (f)	1-2 (g)	3-4 (h)	5-10 (i)	11+ (j)	£50k- £100k (k)	£100k- £250k (I)	£250k- £500k (m)	£500k- £1m (n)	£1m-£5m (o)	£5m-£20m (p)	£20m+	£50k-£1m (r)	£1m+ (s)
Unweighted base	500	50	75	75	150	100	50	74	34	92	300	84	52	38	65	136	62	63	239	261
Base (000's)	1766	457*	678*	379*	208*	36*	9*	707*	270**	536*	253	506*	634*	185**	236*	156*	20*	29**	1560	206*
Strongly agree	454	65	234	58	86	8	3	147	47	162	97	108	153	37	87	55	8	6	384	69
	<i>26%</i>	14%	34%a	ac <i>15%</i>	41%	ace <i>23%</i>	35%a	ac <i>21%</i>	17%	<i>30%</i>	39 %	<i>21%</i>	<i>24%</i>	<i>20%</i>	<i>37%</i>	<i>35%</i>	42 %	k <i>20%</i>	<i>25%</i>	<i>34%</i>
Tend to agree	739	235	258	166	59	19	3	310	142	206	81	251	276	58	80	49	8	18	664	75
	<i>42%</i>	52%d	1 <i>38%</i>	<i>44%</i>	<i>28%</i>	52%d	1 <i>34%</i>	<i>44%</i>	<i>53%</i>	<i>38%</i>	<i>32%</i>	50%	44%	<i>31%</i>	<i>34%</i>	<i>31%</i>	<i>40%</i>	<i>61%</i>	<i>43%</i>	<i>36%</i>
Tend to disagree	288	60	111	88	23	5	1	113	58	88	29	85	130	18	24	24	2	5	258	31
	16%	13%	<i>16%</i>	<i>23%</i>	11%	15%	15%	<i>16%</i>	<i>21%</i>	16%	12%	1 <i>7%</i>	<i>21%</i>	<i>10%</i>	10%	15%	<i>8</i> %	16%	17%	<i>15%</i>
Strongly disagree	117 <i>7</i> %	20 <i>4%</i>	28 <i>4%</i>	50 13%	17 <i>8%</i>	2 <i>6%</i>	* 2%	23 <i>3%</i>	13 <i>5%</i>	63 12%	19 <i>7%</i>	22 4%	-	62 <i>34%</i>	16 7%	16 I 10%I	1 5%	- I -	100 <i>6%</i>	17 <i>8%</i>
Don't know	168	77	48	17	24	2	1	115	10	17	26	40	75	10	29	13	1	1	154	14
	<i>10%</i>	1 <i>7</i> %	<i>7%</i>	<i>4%</i>	11%	<i>4%</i>	13%	16%i	<i>4%</i>	<i>3%</i>	10%i	<i>8</i> %	12%	<i>6%</i>	12%	<i>8%</i>	<i>5%</i>	<i>2</i> %	<i>10%</i>	<i>7%</i>
Net: agree	1193	300	491	224	145	27	6	457	190	369	178	359	429	94	166	104	16	24	1049	144
	<i>68%</i>	<i>66%</i>	<i>72%</i>	<i>59%</i>	<i>70%</i>	<i>75%</i>	<i>69%</i>	<i>65%</i>	<i>70%</i>	<i>69%</i>	<i>70%</i>	<i>71%</i>	<i>68%</i>	<i>51%</i>	<i>71%</i>	<i>66%</i>	<i>81%</i>	81%	<i>67%</i>	<i>70%</i>
Net: disagree	405	80	139	138	39	7	2	136	70	150	48	107	130	80	40	40	3	5	358	47
	<i>2</i> 3%	<i>17%</i>	<i>21%</i>	37 ‰	1 19%	21%	17%	<i>19%</i>	<i>26%</i>	<i>28%</i>	19%	<i>21%</i>	<i>21%</i>	<i>43%</i>	<i>17</i> %	<i>25</i> %	14%	16%	<i>23%</i>	23%

Proportions/Means: Columns Tested (5% risk level) - a/b/c/d/e/f - g/h/i/j - k/l/m/n/o/p/q - r/s * small base; ** very small base (under 30) ineligible for sig testing





BUSINESS OPINION OMNIBUS - MARCH 2015 Fieldwork dates: 2nd to 12th March 2015

Table 7

Q1 To what extent do you agree or disagree with each of the following statements about former members of the Armed Forces (often know as Veterans)?
- UK businesses have a responsibility to know whether any members of their workforce are Veterans or reservists

Base: All respondents

		Bro	ad Reg	ion				al Segme	ents		
	Total	Nrth (a)	Mids (b)	Sth (c)	Scotland / NI (d)	NE / Y&H (e)	NW / N Wales / W Mids (f)	E Mids / E Anglia (g)	SW / S Wales (h)	Greater London (i)	South East (j)
Unweighted base	500	159	151	190	61	64	85	73	67	75	75
Base (000's)	1766	506*	514*	746*	173**	171**	327**	295**	210**	312**	278**
Strongly agree	454	98	171	185	22	42	109	73	57	60	91
	<i>26%</i>	19%	<i>33%</i>	<i>25%</i>	12%	<i>2</i> 5%	<i>33%</i>	<i>25%</i>	<i>27%</i>	19%	<i>33%</i>
Tend to agree	739	285	172	282	120	72	160	78	102	140	68
	<i>42%</i>	56 %k	c <i>34%</i>	<i>38%</i>	<i>69%</i>	<i>42%</i>	<i>49%</i>	<i>26%</i>	<i>49%</i>	<i>45%</i>	<i>24%</i>
Tend to disagree	288	72	72	144	15	29	32	65	32	38	76
	16%	14%	14%	<i>19%</i>	<i>9</i> %	<i>17%</i>	10%	<i>22%</i>	15%	12%	<i>27%</i>
Strongly disagree	117	28	36	53	11	17	16	20	9	17	27
	<i>7</i> %	<i>6%</i>	<i>7%</i>	<i>7%</i>	<i>7</i> %	<i>10%</i>	<i>5%</i>	<i>7%</i>	<i>4%</i>	<i>5%</i>	10%
Don't know	168	23	63	82	5	12	10	59	10	57	15
	<i>10%</i>	<i>5%</i>	<i>12%</i>	11%	<i>3</i> %	<i>7%</i>	<i>3%</i>	<i>20%</i>	<i>5%</i>	18%	<i>6%</i>
Net: agree	1193	383	343	467	141	114	268	151	159	200	159
	<i>68%</i>	<i>76%</i>	<i>67%</i>	<i>63%</i>	<i>82</i> %	<i>66%</i>	<i>82%</i>	<i>51%</i>	<i>76%</i>	<i>64%</i>	<i>57%</i>
Net: disagree	405	100	108	197	26	46	48	85	41	55	104
	<i>2</i> 3%	<i>20%</i>	<i>21%</i>	<i>26%</i>	15%	<i>27%</i>	15%	<i>29%</i>	<i>19%</i>	18%	<i>37%</i>

Proportions/Means: Columns Tested (5% risk level) - a/b/c - d/e/f/g/h/i/j * small base; ** very small base (under 30) ineligible for sig testing



BUSINESS OPINION OMNIBUS - MARCH 2015 Fieldwork dates: 2nd to 12th March 2015

Table 7

Q1 To what extent do you agree or disagree with each of the following statements about former members of the Armed Forces (often know as Veterans)?

- UK businesses have a responsibility to know whether any members of their workforce are Veterans or reservists

Base: All respondents

		Broa	ad Indu	stry				Bu	siness S	ector			
											Fin/Prop	Ed/ health/	Arts,
ļ	Tatal	Manuel	Retail	C	Producti		Whole	Deteil	Hotels &		/Bus	Public	leisure
	Total	Manuf (a)	&Dist (b)	Srvs (c)	on (d)	tion (e)	-sale (f)	Retail (g)	(h)	& Comms (i)	Services (j)	admin (k)	& other (I)
Unweighted base	500	132	154	214	69	63	58	63	41	33	92	40	41
Base (000's)	1766	426*	502*	838*	207**	219**	149**	169*	122**	184**	490**	117**	109**
Strongly agree	454 <i>26%</i>	82 19%	153 <i>30%</i>	219 <i>26%</i>	56 <i>27%</i>	26 <i>12%</i>	56 <i>38%</i>	37 <i>22%</i>	63 52%	60 <i>33%</i>	75 15%	62 <i>53%</i>	19 <i>17</i> %
Tend to agree	739 <i>42%</i>	225 <i>53%</i>	193 <i>38%</i>	321 <i>38%</i>	91 <i>44%</i>	134 <i>61%</i>	61 <i>41%</i>	79 <i>47%</i>	23 5 19%	54 <i>29%</i>	219 <i>45%</i>	34 <i>2</i> 9%	45 <i>41%</i>
Tend to disagree	288 <i>16%</i>	47 11%	91 <i>18%</i>	150 <i>18%</i>	29 14%	18 <i>8%</i>	17 11%	21 <i>13</i> %	22 18%	53 <i>29%</i>	87 <i>18%</i>	7 <i>6</i> %	34 <i>31%</i>
Strongly disagree	117 <i>7</i> %	17 <i>4%</i>	50 10%	50 <i>6%</i>	8 <i>4%</i>	9 <i>4%</i>	10 <i>7%</i>	27 16%	4 3%	13 <i>7%</i>	38 <i>8%</i>	-	7 <i>7%</i>
Don't know	168 <i>10%</i>	55 13%	15 <i>3</i> %	98 12%	23 11%	33 <i>15%</i>	5 <i>3%</i>	6 <i>3%</i>	10 8%	4 2%	70 14%	14 12%	4 <i>4%</i>
Net: agree	1193 <i>68%</i>	307 <i>72%</i>	346 <i>69%</i>	540 <i>64%</i>	147 <i>71%</i>	160 <i>73%</i>	117 <i>78%</i>	115 <i>68%</i>	86 71%	113 <i>62%</i>	294 <i>60%</i>	96 <i>82%</i>	64 <i>58%</i>
Net: disagree	405 <i>23%</i>	64 15%	141 <i>28%</i>	200 <i>24%</i>	37 18%	27 12%	27 18%	48 <i>28%</i>	26 22%	66 <i>36%</i>	126 <i>26%</i>	7 <i>6%</i>	41 <i>38%</i>

Proportions/Means: Columns Tested (5% risk level) - a/b/c - d/e/f/g/h/i/j/k/l * small base; ** very small base (under 30) ineligible for sig testing



BUSINESS OPINION OMNIBUS - MARCH 2015 Fieldwork dates: 2nd to 12th March 2015

Table 7

Q1 To what extent do you agree or disagree with each of the following statements about former members of the Armed Forces (often know as Veterans)?

- UK businesses have a responsibility to know whether any members of their workforce are Veterans or reservists

Base: All respondents

				Start Bu	usines	S		Web	site	Online pa	ayments	Busine	ss conf	idence	Econo	mic op	timism
													_	Stay		Pessim	0
		Bfr '80	'80-89	'90-99	'00-05	'06-10	10+	Yes	No	Yes	No	Incr-	Decr-	the	istic	-istic	Stay the
	Total	(a)	(b)	(c)	(d)	(p)	(q)	(f)	(g)	(h)	(i)	ease (j)	ease (k)	same (I)	(net) (m)	(net) (n)	same (o)
Unweighted base	500	121	78	121	90	51	21	406	94	247	253	243	29	223	330	68	94
Base (000's)	1766	200*	287**	497*	426*	196**	130**	1175	590*	847*	919*	643*	99**	1009*	1160	287**	302**
Strongly agree	454 <i>26%</i>	47 24%	97 <i>34%</i>	146 <i>29%</i>	103 <i>24%</i>	31 <i>16%</i>	26 <i>20%</i>	317 <i>27%</i>	136 <i>23%</i>	222 <i>2</i> 6%	232 <i>25%</i>	159 <i>25%</i>	49 <i>50%</i>	237 <i>23%</i>	276 <i>2</i> 4%	87 <i>30%</i>	83 <i>28%</i>
Tend to agree	739 <i>42</i> %	82 41%	132 46%	223 45%	163 <i>38%</i>	69 <i>35</i> %	61 <i>47</i> %	434 <i>37</i> %	305 <i>52%</i>	344	395	261	39 <i>40%</i>	432 <i>43</i> %	542 <i>47</i> %	90	101
Tend to disagree	288 16%	47 24%0	48 17%	40 <i>8%</i>	91 <i>21%</i>	41 <i>21%</i>	19 <i>15%</i>	234 <i>20%</i>	54 <i>9%</i>	147 <i>17%</i>	141 <i>15%</i>	112 <i>17%</i>	*	176 <i>17</i> %	185 <i>16%</i>	34 12%	69 <i>23%</i>
Strongly disagree	117 <i>7</i> %	14 <i>7</i> %	5 <i>2</i> %	45 <i>9%</i>	10 <i>2%</i>	21 11%	8 <i>6%</i>	84 <i>7</i> %	32 <i>6%</i>	58 <i>7%</i>	59 <i>6%</i>	77 12%l	8 <i>8%</i>	32 <i>3%</i>	65 <i>6%</i>	31 11%	21 <i>7</i> %
Don't know	168 <i>10%</i>	10 <i>5%</i>	5 <i>2</i> %	43 <i>9%</i>	60 14%	35 18%	16 <i>12%</i>	105 <i>9%</i>	63 11%	76 <i>9%</i>	92 10%	34 <i>5%</i>	2 <i>2</i> %	132 <i>13%</i>	92 <i>8%</i>	46 16%	28 <i>9</i> %
Net: agree	1193 <i>68%</i>	129 <i>65%</i>	229 <i>80%</i>	369 <i>74%</i>	265 <i>62%</i>	99 <i>51%</i>	87 <i>67%</i>	752 <i>64%</i>	441 <i>75%</i>	566 <i>67%</i>	627 <i>68%</i>	420 <i>65%</i>	89 <i>90%</i>	669 <i>66%</i>	818 <i>71%</i>	176 <i>61%</i>	184 <i>61%</i>
Net: disagree	405 <i>2</i> 3%	61 <i>31%</i>	52 18%	85 17%	101 <i>24%</i>	62 <i>32%</i>	28 <i>21%</i>	319 <i>27%</i>	87 15%	205 <i>24%</i>	200 <i>22%</i>	189 <i>29%</i>	8 <i>8</i> %	208 <i>21%</i>	250 <i>22%</i>	64 <i>22</i> %	90 <i>30%</i>

Proportions/Means: Columns Tested (5% risk level) - a/b/c/d/p/q - f/g - h/i - j/k/l - m/n/o * small base; ** very small base (under 30) ineligible for sig testing

