

REG Windpower – On-shore Wind MPs Survey

METHODOLOGY NOTE

ComRes interviewed 154 Members of Parliament between 2nd and 29th July 2014. Data were weighted by political party and region to reflect the exact composition of the House of Commons. ComRes is a member of the British Polling Council and abides by its rules.

All press releases or other publications must be checked with ComRes before use. ComRes requires 48 hours to check a press release unless otherwise agreed.

To commission a voting intention poll or a public opinion survey please contact Katharine Peacock: katharine.peacock@comres.co.uk

To register for Pollwatch, a monthly newsletter update on the polls, please email: pollwatch@comres.co.uk

Q1: To what extent do you support or oppose the use of the following renewable energy sources?

Summary table Base: All Respondents

On-shore wind

Biomass

Off-shore wind

Wave and tidal

Solar

							N	ets
Total	Strongly support	Tend to support	Tend to oppose	Strongly oppose	Don't know N	ot stated	Support	Oppose
154	33	42	33	38	5	2	76	72
100%	22%	28%	22%	25%	3%	1%	49%	47%
154	37	89	15	7	3	2	126	22
100%	24%	58%	10%	5%	2%	1%	82%	15%
154	70	58	13	11	-	1	128	24
100%	46%	38%	8%	7%		1%	83%	16%
154	86	54	7	4	1	1	140	11
100%	56%	35%	5%	3%	1%	1%	91%	7%
154	78	56	14	5	-	1	134	19
100%	50%	36%	9%	3%		1%	87%	12%



Q1: To what extent do you support or oppose the use of the following renewable energy sources?

On-shore wind Base: All Respondents

Unweighted Total Weighted Total Strongly support Tend to support Tend to oppose Strongly oppose Don't know Not stated Nets Support

		PA	RTY	-		COUNTR	Υ		REG	ION		DA	TE OF B	RTH		MARGI	NALITY				LENGT	TH OF SE	RVICE			GEN	NDER
Total	Con	Lab	Lib	Other	Eng -land	Wales	Scot land & NI	Lon- don	South		North	Pre- 1950	1950-	1960+	0.1- 9.9%	10.0- 19.9%	20.0-	30%+	1986 or before	1987- 1991	1992- 1996	1997- 2000	2001- 2004	2005- 2009	2010+	Male	Fe- male
154	55	81	8	10	115	15	24	20	22	27	46	24	48	82	45	52	37	20	9	6	9	26	22	22	60	123	31
154	73	61	14	7	126	9	18	17	33	39	37	25	43	85	43	58	34	19	10	5	9	27	21	22	59	128	26
100%	100%	100%	100%	100%	100%	100%	100%	100%	100%	100%	100%	100%	100%	100%	100%	100%	100%	100%	100%	100%	100%	100%	100%	100%	100%	100%	100
33	3	25	4	2	28	4	2	4	3	8	13	7	11	16	13	14	4	2	2	2	1	9	2	6	11	23	10
22%	5%	40%	26%	27%	22%	37%	12%	23%	10%	21%	34%	26%	26%	18%	31%	25%	12%	10%	23%	36%	14%	32%	9%	27%	19%	18%	40
42	8	23	9	3	31	2	10	6	4	11	9	8	9	26	10	17	10	6	4	1	1	8	7	8	14	36	24
28%	12%	37%	65%	41%	25%	19%	53%	33%	14%	29%	25%	33%	20%	30%	23%	29%	29%	31%	36%	10%	17%	27%	33%	38%	24%	28%	
33	23	8	1	1	31	1	2	4	12	10	5	5	7	22	6	9	11	7	2	1	3	8	7	2	10	28	2
22%	32%	13%	9%	13%	24%	8%	9%	23%	36%	26%	13%	19%	16%	26%	15%	15%	33%	37%	20%	15%	40%	29%	33%	9%	17%	22%	
38 25%	33 45%	4 7%	-	1 13%	31 25%	3 32%	4 22%	3 17%	11 32%	7 19%	11 28%	2 9%	16 36%	21 24%	13 30%	16 27%	6 16%	4 22%		2 39%	2 28%	3 11%	5 23%	6 27%	20 34%	36 28%	:
5 3%	3 4%	1 2%	-	-	4 3%	-	1 4%	1 4%	1 4%	2 4%	-	2 8%	1 2%	2 2%	- -	2 4%	2 6%	-	2 20%	-	-	-	-	-	2 4%	3 2%	
2 1%	1 2%	-	-	* 6%	1 1%	* 4%	-	-	1 4%	-	-	1 6%	* 1%	-	* 1%	-	1 4%	-	-	-	-	-	* 2%	-	1 2%	2 1%	
76	12	47	12	5	59	5	12	10	8	19	22	15	20	41	23	31	14	8	6	2	3	16	9	14	25	59	1
49%	16%	77%	91%	68%	47%	56%	65%	56%	23%	50%	59%	59%	46%	48%	54%	54%	41%	41%	59%	46%	31%	59%	42%	65%	43%	46%	
72	56	12	1	2	62	4	6	7	22	18	15	7	22	42	19	25	17	11	2	3	6	11	12	8	30	64	2
47%	78%	20%	9%	26%	49%	40%	31%	40%	68%	45%	41%	27%	52%	50%	45%	42%	49%	59%	20%	54%	69%	41%	56%	35%	50%	50%	





On-shore wind Base: All Respondents

		On-sho	ore wind	industrie economic	ble energy es provide benefits to UK
	Total	Support	Oppose	Agree	Disagree
Unweighted Total	154	86	62	125	22
Weighted Total	154 100%	76 100%	72 100%	122 100%	23 100%
Strongly support	33 22%	33 44%	-	33 28%	-
Tend to support	42 28%	42 56%	-	39 32%	3 14%
Tend to oppose	33 22%	-	33 46%	24 19%	3 12%
Strongly oppose	38 25%	- -	38 54%	20 17%	17 74%
Don't know	5 3%	- -	-	5 4%	-
Not stated	2 1%	- -	-	*	-
Nets					
Support	76 49%	76 100%	-	73 60%	3 14%
Oppose	72 47%	-	72 100%	44 36%	19 86%



Q1: To what extent do you support or oppose the use of the following renewable energy sources?

Biomass Base: All Respondents

Unweighted Total Weighted Total Strongly support Tend to support Tend to oppose Strongly oppose Don't know Not stated Nets Support

		P.A	RTY			COUNTR	Y		REG	ION		DA	TE OF B	IRTH		MARGI	NALITY				LENGT	H OF SE	RVICE			GEI	NDER
Total	Con	Lab	Lib Dems	Other	Eng -land	Wales	Scot land & NI	Lon- don	South	Mids	North	Pre- 1950	1950- 1959	1960+	0.1- 9.9%	10.0- 19.9%	20.0- 29.9% 3	30%+	1986 or before	1987- 1991	1992- 1996	1997- 2000	2001- 2004	2005- 2009	2010+	Male	Fe- male
154	55	81	8	10	115	15	24	20	22	27	46	24	48	82	45	52	37	20	9	6	9	26	22	22	60	123	31
154 100%	73 100%	61 100%	14 100%	7 100%	126 100%	9 100%	18 100%	17 100%	33 100%	39 100%	37 100%	25 100%	43 100%	85 100%	43 100%	58 100%	34 100%	19 100%	10 100%	5 100%	9 100%	27 100%	21 100%	22 100%	59 100%	128 100%	26 100%
37 24%	12 17%	15 25%	9 67%	1 13%	34 27%	2 23%	2 9%	5 30%	8 24%	9 23%	11 31%	8 31%	14 33%	15 18%	16 37%	13 23%	5 16%	3 13%	1 13%	3 52%	3 41%	11 39%	5 23%	5 22%	9 16%	30 23%	7 28%
89 58%	44 61%	35 57%	4 33%	6 87%	69 55%	6 63%	14 74%	7 38%	16 49%	27 70%	20 53%	11 44%	22 50%	56 66%	21 49%	39 68%	18 52%	11 58%	6 60%	1 21%	2 23%	14 51%	14 67%	10 45%	42 70%	77 60%	12 48%
15 10%	9 13%	6 10%	-	-	12 10%	1 8%	2 13%	1 8%	6 18%	3 7%	2 6%	1 6%	5 10%	10 11%	3 8%	3 5%	5 16%	4 19%	1 6%	1 15%	3 36%	2 8%	-	6 28%	3 5%	13 10%	3 11%
7 5%	4 5%	3 6%	-	-	6 4%	1 6%	1 4%	2 10%	-	-	4 10%	1 6%	2 5%	4 4%	2 6%	1 2%	1 4%	2 9%	-	1 12%	-	1 3%	1 5%	1 6%	3 5%	4 3%	3 11%
3 2%	3 3%	1 1%	-	-	3 3%	-	-	2 10%	1 4%	-	-	1 6%	1 2%	1 1%	-	1 1%	3 7%	-	1 14%	-	-	-	1 5%	-	1 1%	3 2%	1 3%
2 1%	1 2%	1 1%	-	-	2 2%	-	-	1 4%	1 4%	-	-	2 8%	-	-	-	1 1%	1 4%	-	1 6%	-	-	-	-	-	1 2%	2 2%	-
126 82%	56 77%	50 82%	14 100%	7 100%	103 82%	8 86%	15 83%	12 68%	24 73%	36 93%	31 83%	19 75%	36 83%	71 83%	37 86%	52 90%	23 68%	14 71%	7 73%	4 73%	5 64%	25 90%	19 90%	15 67%	51 86%	107 83%	20 76%
22 15%	13 17%	10 16%	-	-	18 14%	1 14%	3 17%	3 18%	6 18%	3 7%	6 17%	3 11%	7 15%	13 15%	6 14%	4 7%	7 20%	6 29%	1 6%	1 27%	3 36%	3 10%	1 5%	7 33%	6 10%	17 13%	5 21%



Biomass
Base: All Respondents

		On-sho	re wind	industrie economic	ole energy es provide benefits to UK
	Total	Support	Oppose	Agree	Disagree
Unweighted Total	154	86	62	125	22
Weighted Total	154	76	72	122	23
	100%	100%	100%	100%	100%
Strongly support	37	21	16	34	2
	24%	28%	22%	28%	11%
Tend to support	89	46	41	69	13
	58%	60%	57%	57%	57%
Tend to oppose	15	6	9	11	5
	10%	8%	13%	9%	21%
Strongly oppose	7	2	5	4	3
	5%	3%	7%	4%	11%
Don't know	3 2%	1 1%	1 2%	3 3%	-
Not stated	2 1%	-	-	1 1%	-
Nets					
Support	126	67	56	103	15
	82%	88%	79%	84%	68%
Oppose	22	8	14	15	7
	15%	11%	20%	13%	32%



Page 5



Q1: To what extent do you support or oppose the use of the following renewable energy sources?

Off-shore wind Base: All Respondents

Unweighted Total Weighted Total Strongly support Tend to support Tend to oppose Strongly oppose Don't know Not stated Nets Support

Oppose

		P.A	RTY			COUNTR	Υ		REG	ION		DAT	TE OF B	IRTH		MARGI	NALITY				LENGT	H OF SE	RVICE			GEN	NDER
Total	Con	Lab	Lib Dems	Other	Eng -land	Wales	Scot land & NI	Lon- don	South	Mids	North	Pre- 1950	1950- 1959	1960+	0.1- 9.9%	10.0- 19.9%	20.0- 29.9% 3	30%+	1986 or before	1987- 1991	1992- 1996	1997- 2000	2001- 2004	2005- 2009	2010+	Male	Fe- male
154	55	81	8	10	115	15	24	20	22	27	46	24	48	82	45	52	37	20	9	6	9	26	22	22	60	123	31
154 100%	73 100%	61 100%	14 100%	7 100%	126 100%	9 100%	18 100%	17 100%	33 100%	39 100%	37 100%	25 100%	43 100%	85 100%	43 100%	58 100%	34 100%	19 100%	10 100%	5 100%	9 100%	27 100%	21 100%	22 100%	59 100%	128 100%	26 100%
70 46%	19 26%	40 65%	9 64%	3 47%	59 46%	5 48%	7 38%	8 49%	9 27%	17 44%	24 65%	14 57%	18 42%	38 44%	27 64%	20 35%	15 43%	8 41%	5 50%	3 51%	3 39%	16 60%	10 46%	10 44%	23 39%	54 42%	16 63%
58 38%	32 45%	18 30%	5 36%	3 41%	46 37%	2 22%	10 53%	6 35%	17 50%	16 40%	8 22%	6 25%	19 43%	33 39%	11 25%	30 52%	8 24%	9 47%	3 34%	2 37%	4 51%	6 21%	9 41%	8 38%	26 43%	50 39%	9 34%
13 8%	12 16%	1 2%	-	-	11 8%	2 22%	-	1 6%	3 10%	5 12%	2 5%	2 7%	3 8%	8 9%	3 7%	6 10%	4 11%	1 3%	2 17%	-	-	5 16%	2 8%	1 3%	4 7%	13 10%	-
11 7%	8 12%	2 4%	-	1 13%	9 7%	1 8%	2 9%	2 10%	3 9%	1 4%	3 8%	1 6%	3 7%	7 8%	2 5%	1 2%	6 18%	2 9%	-	1 12%	1 9%	1 3%	1 5%	3 15%	5 8%	11 8%	1 3%
-	-	-	-	-	-	-	-	-	-	-	-	-	-	-	-	-	-	-	-	-	-	-	-	-	-	-	-
-	-	-	-	-	-	-	-	-	-	-	-	-	-	-	-	-	-	-	-	-	-	-	-	-	-	-	-
1 1%	1 2%	-	-	-	1 1%	-	-	-	1 4%	-	-	1 6%	-	-	-	-	1 4%	-	-	-	-	-	-	-	1 2%	1 1%	-
128 83%	51 70%	58 95%	14 100%	6 87%	105 83%	7 70%	17 91%	14 83%	25 77%	33 85%	33 87%	21 82%	37 86%	71 83%	38 89%	51 88%	23 67%	17 87%	8 83%	5 88%	8 91%	22 81%	19 87%	18 81%	49 82%	103 81%	25 97%
24 16%	20 28%	3 5%	-	1 13%	20 16%	3 30%	2 9%	3 17%	6 19%	6 15%	5 13%	3 12%	6 14%	15 17%	5 11%	7 12%	10 29%	2 13%	2 17%	1 12%	1 9%	5 19%	3 13%	4 19%	9 15%	24 18%	1 3%

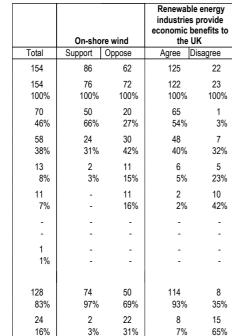




Prepared by ComRes Fieldwork: 2-29 July 2014

Off-shore wind Base: All Respondents

		On-sho	ore wind	industrie economic	ble energy es provide benefits to UK
	Total	Support	Oppose	Agree	Disagree
Unweighted Total	154	86	62	125	22
Weighted Total	154	76	72	122	23
	100%	100%	100%	100%	100%
Strongly support	70	50	20	65	1
	46%	66%	27%	54%	3%
Tend to support	58	24	30	48	7
	38%	31%	42%	40%	32%
Tend to oppose	13	2	11	6	5
	8%	3%	15%	5%	23%
Strongly oppose	11	-	11	2	10
	7%	-	16%	2%	42%
Don't know	-	-	-	-	-
	-	-	-	-	-
Not stated	1 1%	- -	-	-	-
Nets					
Support	128	74	50	114	8
	83%	97%	69%	93%	35%
Oppose	24	2	22	8	15
	16%	3%	31%	7%	65%







Q1: To what extent do you support or oppose the use of the following renewable energy sources?

Wave and tidal

Base: All Respondents

Unweighted Total
Weighted Total
Strongly support
Tend to support
Tend to oppose
Strongly oppose
Don't know
Not stated
Nets
Support

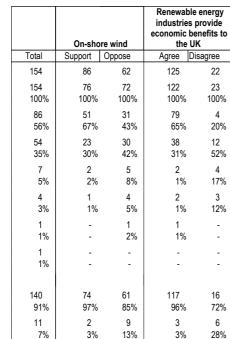
		D/	ARTY		ı	COUNTR	v		REG	ION		DAT	TE OF B	IDTU	ı	MARGII	MALITY		ı		LENCT	H OF SE	חווכר				NDER
		P/-	AKII	1		COUNTR	Scot		REG	ION	1	DA	IE UF B	IKIN		WARGII	NALIII		1986		LENGI	H OF SE	RVICE			GEI	NDEK
Total	Con	Lab	Lib Dems	Other	Eng -land	Wales	land & NI	Lon- don	South	Mids	North	Pre- 1950	1950- 1959	1960+	0.1- 9.9%	10.0- 19.9%	20.0- 29.9% 3	30%+	or before	1987- 1991	1992- 1996	1997- 2000	2001- 2004	2005- 2009	2010+	Male	Fe- male
154	55	81	8	10	115	15	24	20	22	27	46	24	48	82	45	52	37	20	9	6	9	26	22	22	60	123	31
154 100%	73 100%	61 100%	14 100%	7 5 100%	126 100%	9 100%	18 100%	17 100%	33 100%	39 100%	37 100%	25 100%	43 100%	85 100%	43 100%	58 100%	34 100%	19 100%	10 100%	5 100%	9 100%	27 100%	21 100%	22 100%	59 100%	128 100%	26 100%
86 56%	31 43%	39 64%	12 88%	4 59%	71 57%	6 62%	9 47%	12 69%	12 37%	21 55%	26 70%	14 54%	25 58%	47 55%	34 79%	26 45%	17 51%	9 45%	5 50%	4 75%	6 68%	18 67%	10 47%	12 53%	31 52%	67 52%	19 72%
54 35%	29 39%	21 34%	2 12%	3 41%	42 33%	2 24%	10 53%	4 24%	15 45%	14 37%	8 22%	8 34%	17 39%	29 33%	8 18%	26 44%	12 34%	9 46%	3 34%	1 25%	3 32%	9 33%	10 45%	8 39%	19 33%	48 38%	6 22%
7 5%	7 9%	1 1%	-	-	6 5%	1 8%	-	-	3 9%	2 4%	2 4%	2 7%	-	5 6%	-	5 8%	2 7%	-	2 17%	-	-	-	1 3%	2 8%	3 5%	7 6%	-
4 3%	4 5%	1 1%	-	-	4 3%	1 6%	-	1 6%	1 4%	-	1 3%	-	-	4 5%	1 3%	-	1 4%	2 9%		-	-	-	1 5%	-	3 5%	4 3%	-
1 1%	1 2%	-	-	-	1 1%	-	-	-	-	1 4%	-	-	1 3%	-	-	1 2%	-	-	-	-	-	-	-	-	1 2%	-	1 6%
1 1%	1 2%	-	-	-	1 1%	-	-	-	1 4%	-	-	1 6%	-	-	- -	-	1 4%	-	- -	-	-	-	-	-	1 2%	1 1%	-
140 91%	60 82%	60 98%	14 100%	7 3 100%	113 90%	8 86%	18 100%	16 94%	27 82%	36 92%	35 92%	22 88%	42 97%	76 89%	42 97%	52 89%	29 85%	17 91%	8 83%	5 100%	9 100%	27 100%	20 92%	20 92%	50 85%	115 90%	24 94%
11 7%	10 14%	1 2%	-	-	10 8%	1 14%	-	1 6%	4 14%	2 4%	3 8%	2 7%	-	10 11%	1 3%	5 8%	4 11%	2 9%	2 17%	-	-	-	2 8%	2 8%	6 11%	11 9%	-

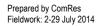




Wave and tidal Base: All Respondents

		On-sho	ore wind	industrie economic	ble energy es provide benefits to UK
	Total	Support	Oppose	Agree	Disagree
Unweighted Total	154	86	62	125	22
Weighted Total	154	76	72	122	23
	100%	100%	100%	100%	100%
Strongly support	86	51	31	79	4
	56%	67%	43%	65%	20%
Tend to support	54	23	30	38	12
	35%	30%	42%	31%	52%
Tend to oppose	7	2	5	2	4
	5%	2%	8%	1%	17%
Strongly oppose	4	1	4	2	3
	3%	1%	5%	1%	12%
Don't know	1 1%	-	1 2%	1 1%	-
Not stated	1 1%	-	-	-	-
Nets					
Support	140	74	61	117	16
	91%	97%	85%	96%	72%
Oppose	11	2	9	3	6
	7%	3%	13%	3%	28%







Q1: To what extent do you support or oppose the use of the following renewable energy sources?

Solar Base: All Respondents

Unweighted Total Weighted Total Strongly support Tend to support Tend to oppose Strongly oppose Don't know Not stated Nets Support

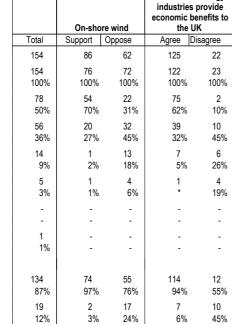
			ARTY		т—	COUNTR	v		REG	NON			TE OF B	IDTU		MARGII	NALITY		1		LENGT	TH OF SE	DVICE			GEI	NDER
Total	Con	Lab	Lib Dems	Other	Eng -land	Wales	Scot land & NI	Lon- don	South		North	Pre- 1950	1950- 1959	1960+	0.1- 9.9%	10.0- 19.9%	20.0- 29.9%	30%+	1986 or before	1987- 1991	1992- 1996	1997- 2000	2001- 2004	2005- 2009	2010+	Male	Fe- male
154	55	81	8	10	115	15	24	20	22	27	46	24	48	82	45	52	37	20	9	6	9	26	22	22	60	123	31
154 100%	73 100%	61 100%	14 100%	7 100%	126 100%	9 100%	18 100%	17 100%	33 100%	39 100%	37 100%	25 100%	43 100%	85 100%	43 100%	58 100%	34 100%	19 100%	10 100%	5 100%	9 100%	27 100%	21 100%	22 100%	59 100%	128 100%	26 5 100%
78 50%	22 30%	40 65%	12 88%	4 5 59%	64 51%	5 48%	9 51%	11 63%	9 28%	18 47%	26 69%	14 57%	24 55%	39 46%	27 63%	26 45%	19 54%	6 31%	6 60%	5 90%	4 49%	18 67%	8 36%	13 60%	24 40%	62 48%	16 6 61%
56 36%	33 45%	19 31%	2 12%	3 41%	44 35%	3 30%	9 49%	5 31%	15 45%	17 45%	7 17%	9 38%	15 35%	31 37%	14 33%	22 38%	9 26%	11 56%	4 40%	1 10%	4 51%	6 22%	12 56%	2 11%	26 44%	46 36%	10 39%
14 9%	12 17%	2 3%	-	-	13 10%	2 16%	-	1 6%	4 14%	3 8%	4 11%	-	3 6%	11 13%	1 2%	6 11%	5 15%	2 9%	- -	-	-	1 5%	2 8%	6 29%	5 8%	14 11%	, -
5 3%	4 6%	1 1%	-	-	4 3%	1 6%	-	-	3 9%	-	1 3%	-	2 4%	3 4%	1 3%	3 5%	-	1 3%	-	-	-	2 6%	-	-	3 5%	5 4%	-
-	-	-	-	-	-	-	-	-	-	-	-	-	-	-	-	-	-	-	-	-	-	-	-	-	-	-	-
1 1%	1 2%	-	-	- - -	1 1%	- - -	- - -	-	1 4%	-	-	1 6%	-	- - -	- - -	-	1 4%	-	- - -	-	-	-	-	-	- 1 2%	1 1%	- - , -
134 87%	55 75%	59 96%	14 100%	7 5 100%	108 85%	7 78%	18 100%	16 94%	24 73%	36 92%	32 86%	24 94%	39 90%	71 83%	41 95%	48 84%	28 81%	17 87%	10 100%	5 100%	9 100%	25 89%	20 92%	15 71%	50 84%	108 84%	26 5 100%
19 12%	17 23%	2 4%	-	-	17 13%	2 22%	-	1 6%	8 23%	3 8%	5 14%	-	4 10%	15 17%	2 5%	9 16%	5 15%	2 13%	- -	-	-	3 11%	2 8%	6 29%	8 14%	19 15%	-



Q1: To what extent do you support or oppose the use of the following renewable energy sources?

Solar Base: All Respondents

				industrie economic	ble energy es provide benefits to
			re wind	****	UK
	Total	Support	Oppose	Agree	Disagree
Unweighted Total	154	86	62	125	22
Weighted Total	154 100%	76 100%	72 100%	122 100%	23 100%
Strongly support	78 50%	54 70%	22 31%	75 62%	2 10%
Tend to support	56 36%	20 27%	32 45%	39 32%	10 45%
Tend to oppose	14 9%	1 2%	13 18%	7 5%	6 26%
Strongly oppose	5 3%	1 1%	4 6%	1	4 19%
Don't know	-	-	-	-	-
Not stated	1 1%	-	-	-	-
Nets					
Support	134 87%	74 97%	55 76%	114 94%	12 55%
Oppose	19 12%	2 3%	17 24%	7 6%	10 45%





Q2: To what extent do you agree or disagree with the following statements?

Summary table Base: All Respondents

Renewable energy industries provide economic benefits to the UK

I would be happy to have an onshore wind renewable development in my area

Investing in UK renewable energy is important to increase our energy independence from foreign sources of oil and gas

							N	ets
	Strongly	Tend to	Tend to	Strongly	Don't			
Total	agree	agree	disagree	disagree	know N	ot stated	Agree	Disagree
154	63	59	12	10	8	1	122	23
100%	41%	38%	8%	7%	5%	1%	79%	15%
154	29	38	30	46	8	3	67	76
100%	19%	25%	20%	30%	5%	2%	44%	50%
154	63	66	12	10	2	1	129	22
100%	41%	43%	8%	6%	1%	1%	84%	14%



Q2: To what extent do you agree or disagree with the following statements?

Renewable energy industries provide economic benefits to the UK Base: All Respondents

Unweighted Total Weighted Total Strongly agree Tend to agree Tend to disagree Strongly disagree Don't know Not stated Nets Agree

Disagree

		P.A	RTY			COUNTR	Υ		REG	ION		DA	TE OF B	IRTH		MARGI	NALITY				LENGT	H OF SE	RVICE			GEI	NDER
Total	Con	Lab	Lib Dems	Other	Eng -land	Wales	Scot land & NI	Lon- don	South	Mids	North	Pre- 1950	1950- 1959	1960+	0.1- 9.9%	10.0- 19.9%	20.0- 29.9% 3	10%+	1986 or before	1987- 1991	1992- 1996	1997- 2000	2001- 2004	2005- 2009	2010+	Male	Fe- male
154	55	81	8	10	115	15	24	20	22	27	46	24	48	82	45	52	37	20	9	6	9	26	22	22	60	123	31
154 100%	73 100%	61 100%	14 100%	7 100%	126 100%	9 100%	18 100%	17 100%	33 100%	39 100%	37 100%	25 100%	43 100%	85 100%	43 100%	58 100%	34 100%	19 100%	10 100%	5 100%	9 100%	27 100%	21 100%	22 100%	59 100%	128 100%	26 100%
63 41%	15 21%	33 54%	12 88%	3 42%	52 41%	5 49%	6 34%	7 41%	9 28%	15 38%	21 57%	11 45%	18 42%	33 39%	23 54%	20 34%	12 36%	8 41%	5 54%	2 46%	2 22%	18 66%	7 34%	9 39%	19 33%	48 37%	15 60%
59 38%	33 45%	21 35%	2 12%	3 45%	50 39%	2 19%	7 40%	8 49%	12 35%	17 44%	13 34%	9 36%	16 37%	34 39%	11 26%	30 51%	10 30%	8 41%	5 46%	2 41%	5 53%	6 23%	9 43%	9 42%	22 38%	50 39%	9 33%
12 8%	7 10%	4 7%	-	1 13%	7 6%	2 16%	4 22%	1 4%	3 10%	1 4%	2 4%	1 6%	4 9%	7 8%	2 5%	4 7%	5 16%	1 4%	-	1 12%	1 9%	1 3%	3 14%	2 9%	5 9%	12 9%	1 3%
10 7%	9 12%	1 2%	-	-	8 6%	2 16%	1 4%	-	4 14%	1 4%	2 5%	1 3%	4 9%	6 7%	2 5%	3 5%	4 11%	1 8%	-	-	-	2 9%	1 4%	2 10%	5 8%	10 8%	-
8 5%	7 10%	1 2%	-	-	8 7%	-	-	1 6%	3 9%	4 11%	-	1 4%	1 3%	6 7%	4 10%	2 3%	1 4%	1 6%	-	-	1 16%	-	1 5%	-	6 10%	7 6%	1 4%
1 1%	1 2%	-	-	-	1 1%	-	-	-	1 4%	-	-	1 6%	-	-	-	-	1 4%	-	-	-	-	-	-	-	1 2%	1 1%	-
122 79%	48 67%	54 88%	14 100%	6 87%	102 81%	6 68%	13 74%	16 90%	21 63%	32 82%	34 91%	20 81%	34 79%	67 78%	34 80%	49 85%	22 65%	16 82%	10 100%	5 88%	6 75%	24 89%	17 77%	18 81%	42 70%	98 76%	24 93%
23 15%	16 22%	6 10%	-	1 13%	15 12%	3 32%	5 26%	1 4%	8 24%	3 7%	4 9%	2 9%	8 18%	13 15%	4 10%	7 12%	9 27%	2 12%		1 12%	1 9%	3 11%	4 18%	4 19%	10 17%	22 17%	1 3%



Q2: To what extent do you agree or disagree with the following statements?

Renewable energy industries provide economic benefits to the UK Base: All Respondents

		On-sho	ore wind	industrie economic	ble energy es provide benefits to UK
	Total	Support	Oppose	Agree	Disagree
Unweighted Total	154	86	62	125	22
Weighted Total	154 100%	76 100%	72 100%	122 100%	23 100%
Strongly agree	63 41%	51 67%	12 17%	63 52%	-
Tend to agree	59 38%	22 29%	32 44%	59 48%	-
Tend to disagree	12 8%	2 3%	10 14%		12 55%
Strongly disagree	10 7%	1 1%	9 13%		10 45%
Don't know	8 5%	- -	8 12%		-
Not stated	1 1%	- -	-	-	-
Nets					
Agree	122 79%	73 96%	44 61%	122 100%	-
Disagree	23 15%	3 4%	19 27%		23 100%

	On-sho	re wind	industrie economic	ole energy s provide benefits to UK
Total	Support	Oppose	Agree	Disagree
154	86	62	125	22
154	76	72	122	23
100%	100%	100%	100%	100%
63	51	12	63	-
41%	67%	17%	52%	
59	22	32	59	-
38%	29%	44%	48%	
12	2	10	-	12
8%	3%	14%		55%
10	1	9	-	10
7%	1%	13%		45%
8 5%	-	8 12%	-	-
1 1%	-	-	-	-
122	73	44	122	-
79%	96%	61%	100%	
23	3	19	-	23



Q2: To what extent do you agree or disagree with the following statements?

I would be happy to have an onshore wind renewable development in my area Base: All Respondents

Unweighted Total Weighted Total
Strongly agree
Tend to agree
Tend to disagree
Strongly disagree
Don't know
Not stated
Nets Agree

Disagree

		PA	RTY			COUNTR	Y		REG	ION		DA	TE OF B	IRTH		MARGI	NALITY				LENGT	TH OF SE	RVICE			GENDER		
Total	Con	Lab	Lib Dems	Other	Eng -land	Wales	Scot land & NI	Lon- don	South	Mids	North	Pre- 1950	1950- 1959	1960+	0.1- 9.9%	10.0- 19.9%	20.0- 29.9%	30%+	1986 or before	1987- 1991	1992- 1996	1997- 2000	2001- 2004	2005- 2009	2010+	Male	Fe- male	
154	55	81	8	10	115	15	24	20	22	27	46	24	48	82	45	52	37	20	9	6	9	26	22	22	60	123	31	
154	73	61	14	7	126	9	18	17	33	39	37	25	43	85	43	58	34	19	10	5	9	27	21	22	59	128	26	
100%	100%	100%	100%	100%	100%	100%	100%	100%	100%	100%	100%	100%	100%	100%	100%	100%	100%	100%	100%	100%	100%	100%	100%	100%	100%	100%	100	
29	2	20	5	2	23	2	4	3	3	4	13	8	9	12	11	13	4	1	2	1	1	9	4	4	7	22	2	
19%	2%	33%	39%	29%	18%	25%	21%	15%	10%	10%	36%	33%	21%	14%	25%	23%	11%	8%	23%	21%	14%	32%	20%	20%	12%	17%		
38	7	25	3	3	27	3	8	6	5	10	6	7	10	21	10	15	7	6	2	1	1	8	6	4	15	30	3	
25%	10%	41%	26%	39%	21%	31%	44%	37%	14%	26%	15%	26%	24%	24%	23%	26%	20%	34%	20%	25%	17%	30%	26%	18%	26%	23%		
30	19	7	3	*	28	1	2	1	9	11	6	4	10	17	6	12	6	7	2	1	4	3	6	3	10	27	1	
20%	26%	12%	24%	6%	22%	12%	9%	6%	27%	29%	17%	15%	22%	20%	14%	20%	18%	35%	20%	27%	43%	12%	27%	16%	17%	21%		
46 30%	37 51%	7 12%	-	2 26%	38 30%	3 32%	5 26%	6 37%	12 35%	10 27%	10 26%	4 14%	11 25%	32 37%	16 36%	14 24%	12 36%	5 24%	1 6%	1 27%	2 26%	7 25%	6 27%	8 35%	21 36%	41 32%	1	
8 5%	5 7%	1 2%	2 12%	-	8 6%	-	-	1 4%	3 9%	2 4%	2 6%	1 6%	2 4%	5 5%	1 2%	3 6%	4 11%	-	3 31%	-	-	-	-	2 10%	2 4%	7 5%		
3 2%	3 4%	-	-	-	3 2%	-	-	-	1 4%	1 4%	-	1 6%	1 3%	-	-	1 2%	1 4%	-	-	-	-	-	-	-	3 5%	1 1%		
67	9	45	9	5	50	5	12	9	8	14	19	15	20	33	20	28	11	8	4	2	3	17	10	8	22	52	1	
44%	12%	74%	64%	68%	40%	56%	65%	53%	24%	36%	51%	59%	46%	38%	48%	48%	32%	41%	43%	46%	31%	62%	46%	39%	38%	41%		
76	57	14	3	2	66	4	6	8	21	22	16	8	20	48	22	25	18	11	3	3	6	10	12	11	32	68		
50%	78%	24%	24%	32%	52%	44%	35%	44%	62%	56%	43%	30%	47%	57%	51%	44%	53%	59%	27%	54%	69%	38%	54%	51%	53%	53%		



Q2: To what extent do you agree or disagree with the following statements?

I would be happy to have an onshore wind renewable development in my area $\mbox{\scriptsize Base: All Respondents}$

Unweighted Total Weighted Total Strongly agree Tend to agree Tend to disagree Strongly disagree Don't know Not stated Nets Agree Disagree 50% 92% 43% 79%

	On-sho	re wind	Renewable energy industries provide economic benefits to the UK						
Total	Support	Oppose	Agree	Disagree					
154	86	62	125	22					
154	76	72	122	23					
100%	100%	100%	100%	100%					
29 19%	29 38%	-	29 24%	-					
38	36	2	33	5					
25%	47%	3%	27%	21%					
30	7	21	23	4					
20%	9%	29%	19%	16%					
46	-	45	29	14					
30%	-	63%	24%	63%					
8	5	2	6	-					
5%	6%	2%	5%						
3 2%	-	1 2%	1 1%	-					
67	65	2	62	5					
44%	85%	3%	51%	21%					
76	7	66	52	18					



Q2: To what extent do you agree or disagree with the following statements?

Investing in UK renewable energy is important to increase our energy independence from foreign sources of oil and gas Base: All Respondents

Unweighted Total
Weighted Total
Strongly agree
Tend to agree
Tend to disagree
Strongly disagree
Don't know
Not stated
Nets
Agree

Disagree

		PA	RTY	-		COUNTR	Υ		REG	ION		DA	TE OF B	IRTH		MARGI	NALITY				LENGT	TH OF SE	RVICE			GENDER		
Total	Con	Lab	Lib	Other	Eng -land	Wales	Scot land & NI	Lon- don	South		North	Pre- 1950	1950-	1960+	0.1- 9.9%	10.0- 19.9%	20.0- 29.9%	30%+	1986 or before	1987- 1991	1992- 1996	1997- 2000	2001-	2005- 2009	2010+	Male	Fe- male	
154	55	81	8	10	115	15	24	20	22	27	46	24	48	82	45	52	37	20	9	6	9	26	22	22	60	123	31	
154 100%	73 100%	61 100%	14 100%	7 100%	126 100%	9 100%	18 100%	17 100%	33 100%	39 100%	37 100%	25 100%	43 100%	85 100%	43 100%	58 100%	34 100%	19 100%	10 100%	5 100%	9 100%	27 100%	21 100%	22 100%	59 100%	128 100%	26 100	
63 41%	12 16%	36 60%	12 88%	3 49%	53 42%	5 48%	6 34%	6 35%	8 23%	17 43%	22 59%	12 47%	19 43%	33 38%	24 55%	20 34%	13 37%	7 38%	5 54%	2 46%	3 30%	18 66%	7 31%	11 51%	17 29%	49 38%	15 57	
66 43%	43 59%	19 31%	2 12%	3 39%	56 44%	2 22%	8 44%	11 62%	16 49%	17 45%	12 31%	10 38%	18 41%	39 45%	16 37%	30 52%	10 30%	10 51%	5 46%	2 41%	5 61%	5 20%	12 55%	6 26%	31 52%	55 43%	1 4	
12 8%	6 9%	5 8%	-	1 13%	6 5%	2 22%	4 22%	1 4%	2 5%	3 8%	1 1%	2 9%	3 8%	7 8%	2 5%	3 5%	5 16%	1 7%		1 12%	1 9%	2 6%	3 14%	2 7%	4 7%	11 9%		
10 6%	9 12%	1 1%	-	-	9 7%	1 8%	-	-	4 14%	1 4%	3 8%	-	4 9%	6 7%	1 3%	3 5%	5 14%	1 4%		-	-	2 9%	-	3 15%	4 7%	10 8%		
2 1%	2 2%	-	-	-	2 1%	-	-	-	2 5%	-	-	-	-	2 2%	-	2 3%	-	-		-	-	-	-	-	2 3%	2 1%		
1 1%	1 2%	-	-	-	1 1%	-	-	-	1 4%	-	-	1 6%	-	-	-	-	1 4%	-		-	-	-	-	-	1 2%	1 1%		
129 84%	54 75%	55 91%	14 100%	6 87%	108 86%	7 70%	14 78%	17 96%	24 72%	34 88%	34 91%	22 86%	36 84%	71 84%	39 92%	50 86%	23 67%	17 89%	10 100%	5 88%	8 91%	23 85%	18 86%	17 78%	48 81%	104 81%	2	
22 14%	15 21%	6 9%	-	1 13%	15 12%	3 30%	4 22%	1 4%	6 19%	5 12%	4 9%	2 9%	7 16%	12 15%	3 8%	6 11%	10 29%	2 11%	-	1 12%	1 9%	4 15%	3 14%	5 22%	8 14%	21 16%		



Q2: To what extent do you agree or disagree with the following statements?

Investing in UK renewable energy is important to increase our energy independence from foreign sources of oil and gas Base: All Respondents

		On-shr	ore wind	industrie economic	ble energy es provide benefits to UK
	Total	Support	Oppose		Disagree
Unweighted Total	154	86	62	125	22
Weighted Total	154 100%	76 100%	72 100%	122 100%	23 100%
Strongly agree	63 41%	52 69%	11 15%	63 52%	-
Tend to agree	66 43%	21 28%	40 56%	55 45%	4 18%
Tend to disagree	12 8%	2 3%	10 14%	3 3%	9 40%
Strongly disagree	10 6%	-	10 13%	-	10 43%
Don't know	2 1%		2 2%		-
Not stated	1 1%	-	-		-
Nets					
Agree	129 84%	74 97%	50 70%	119 97%	4 18%
Disagree	22 14%	2 3%	20 27%	3 3%	19 82%

