

4CHILDREN Poll of Parents

METHODOLOGY NOTE

ComRes interviewed 575 parents with children aged 16 and under online from 24th to 27th August. Data were weighted to be demographically representative of all British adults. ComRes is a member of the British Polling Council and abides by its rules.

All press releases or other publications must be checked with ComRes before use. ComRes requires 48 hours to check a press release unless otherwise agreed.

Absolutes/col percents

Table 1Q.1 To your best estimate, what is your approximate alcohol intake in an average week?Base: All respondents with children aged 16 or under

		Ger	nder		Age			Social	Grade		Emplo Sec	yment			Region				Children I Househol	
	Total	Male	Female	18-34	35-44	45+	AB	C1	C2	DE	Public	Pri- vate	Scot- land	North Eng- land	Mid- lands	London & South East	Wales & South West	Aged under 5	Aged 5-10	Aged 11-16
Unweighted base	575	211	364	221	209	145	208	121	94	152	129	250	46	165	143	145	76	260	259	255
Weighted base	546	215	332	194	218	135	149	137	124	136	137	252	45	151	151	124	74	234	258	252
None	126	30	96	49	54	24	29	34	24	39	19	51	8	31	40	30	17	60	53	51
	23%	14%	29%	25%	25%	18%	19%	25%	19%	28%	14%	20%	18%	20%	27%	24%	23%	25%	21%	20%
1-5	140	44	96	53	52	35	37	38	36	30	38	56	12	28	41	34	24	68	66	56
	26%	21%	29%	27%	24%	26%	25%	27%	29%	22%	28%	22%	27%	19%	27%	28%	33%	29%	26%	22%
6-10	70	29	41	25	26	18	17	22	13	17	22	30	9	24	15	11	10	28	28	33
	13%	13%	12%	13%	12%	14%	12%	16%	10%	13%	16%	12%	20%	16%	10%	9%	13%	12%	11%	13%
11-15	29	13	16	6	12	12	16	6	3	4	9	13	3	7	11	5	3	7	13	22
	5%	6%	5%	3%	5%	9%	11%	5%	2%	3%	6%	5%	7%	5%	7%	4%	5%	3%	5%	9%
16-20	26	19	7	6	9	11	10	7	2	8	4	16	4	10	1	4	7	9	9	15
	5%	9%	2%	3%	4%	8%	7%	5%	2%	6%	3%	6%	9%	6%	1%	3%	10%	4%	4%	6%
21-30	24	14	10	6	13	6	2	8	9	6	4	18	1	11	7	2	2	4	14	16
	4%	7%	3%	3%	6%	4%	1%	6%	8%	4%	3%	7%	3%	7%	5%	2%	3%	2%	6%	7%
31-40	5 1%	5 2%	-	*	-	4 3%	1 1%	2 1%	2 1%	-	-	5 2%	-	5 3%	-	-	-	*	3 1%	4 1%
41-50	5 1%	4 2%	1 *	*	3 1%	2 2%	3 2%	2 1%	-	-	*	5 2%	* 1%	2 1%	2 1%	1 1%	-	2 1%	3 1%	3 1%
51+	9 2%	5 2%	4 1%	3 1%	2 1%	4 3%	1 1%	1 *	3 2%	5 3%	1 1%	5 2%	-	4 3%	1 1%	1 1%	2 3%	5 2%	7 3%	6 2%
Don't know	112	50	61	46	47	18	33	18	32	28	38	53	7	30	33	34	7	52	62	46
	20%	23%	18%	24%	22%	13%	22%	13%	26%	21%	28%	21%	16%	20%	22%	27%	10%	22%	24%	18%
Mean	8.74	13.11	6.08	6.90	7.89	12.31	8.86	7.29	8.56	10.36	7.15	11.27	7.22	12.51	7.20	6.59	8.39	7.10	10.36	11.15
Standard deviation	17.36	20.86	14.24	17.55	12.65	22.08	14.42	10.26	13.75	26.76	10.11	19.31	7.82	21.57	18.72	14.34	12.62	17.38	20.68	18.54
Standard error	0.81	1.60	0.83	1.35	0.97	1.97	1.12	1.00	1.61	2.45	1.03	1.36	1.25	1.86	1.74	1.38	1.55	1.21	1.45	1.28



Prepared by ComRes

Page 1

Table 2

Q.1 To your best estimate, what is your approximate alcohol intake in an average week? Base: All respondents with children aged 16 or under

			rrently Us Icohol (Q			rrently Us al Drugs			rrently Us al "Highs"			ed to Use cohol (Q3			sed to Us al Drugs			to Use - Highs" (Q	
	Total	Weekly	Ever	Never	Weekly	Ever	Never	Weekly	Ever	Never	Weekly	Ever	Never	Weekly	Ever	Never	Weekly	Ever	Never
Unweighted base	575	313	470	100	23	48	511	14	41	519	327	433	138	39	84	466	15	47	502
Weighted base	546	310	454	88	26	50	481	15	45	485	314	410	132	39	80	443	12	46	473
None	126 23%	*	68 15%	58 66%	2 6%	3 5%	121 25%	1 6%	1 2%	123 25%	25 8%	73 18%	54 41%	6 16%	13 16%	109 25%	* 3%	4 8%	118 25%
1-5	140 26%	95 31%	135 30%	2 2%	6 23%	12 24%	125 26%	3 19%	9 20%	128 26%	98 31%	117 28%	21 16%	12 32%	19 24%	117 26%	3 30%	11 25%	123 26%
6-10	70 13%	64 21%	70 15%	-	1 3%	2 5%	62 13%	1 8%	3 7%	60 12%	58 19%	63 15%	6 5%	5 12%	9 11%	59 13%	1 12%	6 13%	61 13%
11-15	29 5%	26 8%	28 6%	1 2%	1 3%	4 7%	26 5%	-	3 7%	26 5%	22 7%	24 6%	5 4%	1 2%	5 6%	24 5%	-	1 3%	27 6%
16-20	26 5%	26 8%	26 6%	-	-	6 13%	19 4%	* 1%	5 10%	21 4%	26 8%	26 6%	-	-	8 10%	15 3%	* 1%	3 5%	20 4%
21-30	24 4%	23 8%	24 5%	-	3 12%	4 8%	20 4%	2 12%	2 4%	22 5%	17 5%	23 5%	2 1%	3 7%	4 5%	19 4%	-	-	22 5%
31-40	5 1%	5 1%	5 1%	-	-	* 1%	4 1%	-	-	5 1%	5 1%	5 1%	-	* 1%	* 1%	4 1%	-	-	5 1%
41-50	5 1%	3 1%	3 1%	2 2%	-	-	5 1%	-	-	5 1%	4 1%	4 1%	1 1%	-	1 1%	5 1%	-	-	5 1%
51+	9 2%	8 3%	8 2%	1 1%	-	-	9 2%	-	1 3%	8 2%	9 3%	9 2%	-	-	1 1%	7 2%	-	1 3%	6 1%
Don't know	112 20%	59 19%	86 19%	23 27%	14 53%	19 38%	89 18%	8 54%	21 46%	87 18%	50 16%	66 16%	43 33%	11 29%	20 25%	84 19%	6 53%	19 42%	85 18%
Mean	8.74	13.48	9.78	3.06	10.00	11.02	8.65	11.43	15.10	8.44	12.41	10.23	3.09	6.43	9.15	8.50	4.90	10.29	8.33
Standard deviation Standard error	17.36 0.81	20.31 1.26	17.83 0.91	13.53 1.58	11.53 3.08	9.92 1.70	18.05 0.88	12.46 4.41	22.78 4.75	17.19 0.83	20.84 1.24	18.91 0.98	7.22 0.75	8.87 1.54	11.54 1.39	18.01 0.93	3.69 1.23	21.78 3.98	16.76 0.82



Absolutes/col percents

Page 2

Table 3

Q.1 To your best estimate, what is your approximate alcohol intake in an average week? Base: All respondents with children aged 16 or under

				Usade	e Durina F	Pregnancy	v - Alcoho	ol (Q4)					Usage	Durina Pr	reanancv	- Illegal D	rugs (Q4)		
	Total	NET: Incr- eased	Incr- eased a great deal	Incr- eased a fair <u>amount</u>	NET: Decr- eased	Decr- eased a fair <u>amount</u>	Decr- eased a great deal	NET: Made no diff- erence	Made no diff- erence - I never used it before	Made no diff- erence - I cont- inued to use just as much	NET: Incr- eased	Incr- eased a great deal	Incr- eased a fair amount	NET: Decr- eased	Decr- eased a fair amount	Decr- eased a great deal	NET: Made no diff- erence	Made no diff- erence - I never used it before	Made no diff- erence - I cont- inued to use just as much
Unweighted base	575	32	12	20	335	84	251	180	84	96	7	1	6	66	13	53	452	419	33
Weighted base	546	31	13	17	314	77	237	171	75	95	5	1	4	63	16	48	429	396	33
None	126 23%	3 9%	2 17%	* 2%	56 18%	10 13%	46 20%	64 38%	47 63%	17 18%	* 10%	-	* 11%	11 17%	1 7%	10 20%	110 26%	106 27%	5 14%
1-5	140 26%	5 16%	4 30%	1 5%	98 31%	14 19%	84 35%	34 20%	14 18%	20 21%	1 17%	1 100%	* 6%	15 24%	2 15%	13 27%	113 26%	107 27%	6 19%
6-10	70 13%	4 14%	-	4 25%	52 17%	17 22%	36 15%	12 7%	-	12 13%	* 5%	-	* 6%	9 14%	* 3%	8 18%	60 14%	58 15%	2 6%
11-15	29 5%	5 16%	-	5 28%	17 5%	1 2%	15 7%	8 4%	-	8 8%	1 13%	-	1 14%	6 9%	1 5%	5 10%	21 5%	19 5%	2 5%
16-20	26 5%	-	-	-	15 5%	8 10%	7 3%	10 6%	1 1%	8 9%	-	-	-	4 6%	1 9%	2 5%	19 5%	13 3%	6 18%
21-30	24 4%	-	-	-	19 6%	8 10%	11 5%	5 3%	-	5 6%	-	-	-	4 6%	-	4 8%	20 5%	20 5%	-
31-40	5 1%	-	-	-	2 1%	2 3%	-	2 1%	-	2 2%	-	-	-	* 1%	-	* 1%	4 1%	4 1%	-
41-50	5 1%	1 3%	1 8%	-	2 1%	1 2%	1 *	2 1%	1 1%	2 2%	-	-	-	1 1%	-	1 1%	4 1%	4 1%	-
51+	9 2%	1 4%	1 10%	-	3 1%	1 1%	2 1%	5 3%	2 2%	3 3%	-	-	-	1 2%	-	1 2%	8 2%	8 2%	-
Don't know	112 20%	12 38%	5 35%	7 40%	49 15%	14 19%	34 14%	28 16%	11 14%	17 18%	3 55%	-	3 63%	13 21%	10 62%	3 7%	69 16%	56 14%	13 38%
Mean	8.74	15.81	22.73	10.01	8.23	12.14	7.03	8.90	2.98	13.78	5.90	4.00	6.56	9.35	8.08	9.52	8.74	8.80	7.77
Standard deviation Standard error	17.36 0.81	26.42 5.63	38.90 12.97	4.77 1.32	13.90 0.82	12.89 1.53	14.00 0.95	21.51 1.77	12.00 1.47	26.04 2.91	6.18 2.77	-	-	12.15 1.61	7.68 2.56	12.68 1.83	18.36 0.94	18.81 0.99	7.76 1.65

Table 4

Q.1 To your best estimate, what is your approximate alcohol intake in an average week? Base: All respondents with children aged 16 or under

				Usage D	ouring Pre	egnancy -	Legal "H	lighs" (Q4	1)				Usage	e After P	regnancy	- Alcoho	ol (Q5)		
	Total	NET: Incr- eased	Incr- eased a great deal	Incr- eased a fair <u>amount</u>	NET: Decr- eased	Decr- eased a fair <u>amount</u>	Decr- eased a great deal	NET: Made no diff- erence	Made no diff- erence - I never used it <u>before</u>	Made no diff- erence - I cont- inued to use just as much	NET: Incr- eased	Incr- eased a great deal	Incr- eased a fair <u>amount</u>	NET: Decr- eased	Decr- eased a fair <u>amount</u>	Decr- eased a great deal	NET: Made no diff- erence	Made no diff- erence - I never used it before	Made no diff- erence - I cont- inued to use just as much
Unweighted base	575	6	2	4	39	11	28	475	442	33	93	17	76	236	106	130	212	82	130
Weighted base	546	3	1	2	37	11	27	449	414	34	94	17	77	217	99	118	196	71	125
None	126 23%	* 13%	-	* 22%	4 10%	-	4 14%	117 26%	112 27%	4 13%	9 9%	5 29%	4 5%	49 23%	9 9%	40 34%	64 33%	46 64%	18 15%
1-5	140 26%	1 40%	1 100%	-	6 15%	1 14%	4 16%	120 27%	111 27%	9 27%	20 21%	2 9%	18 23%	74 34%	27 27%	47 40%	42 21%	8 11%	34 27%
6-10	70 13%	* 7%	-	* 12%	6 16%	-	6 22%	58 13%	56 14%	2 5%	20 21%	-	20 26%	31 14%	23 24%	8 7%	19 9%	1 1%	18 14%
11-15	29 5%	-	-	-	3 9%	1 5%	3 10%	23 5%	20 5%	3 10%	10 10%	-	10 13%	11 5%	10 10%	1 1%	8 4%	-	8 7%
16-20	26 5%	-	-	-	3 8%	* 2%	3 10%	20 4%	18 4%	3 8%	4 4%	-	4 5%	12 6%	6 6%	6 5%	8 4%	1 2%	7 6%
21-30	24 4%	-	-	-	-	-	-	24 5%	24 6%	-	7 8%	1 8%	6 7%	10 5%	9 9%	1 1%	7 4%	1 1%	6 5%
31-40	5 1%	-	-	-	-	-	-	5 1%	5 1%	-	2 2%	-	2 2%	1 *	-	1 *	2 1%	-	2 2%
41-50	5 1%	-	-	-	-	-	-	5 1%	4 1%	1 3%	2 2%	1 6%	1 1%	2 1%	1 1%	*	2 1%	-	2 1%
51+	9 2%	-	-	-	1 4%	1 13%	-	8 2%	8 2%	-	3 3%	-	3 4%	1 1%	-	1 1%	5 2%	2 2%	3 2%
Don't know	112 20%	1 40%	-	1 66%	14 38%	7 66%	7 27%	69 15%	57 14%	12 34%	18 19%	8 47%	10 13%	26 12%	14 14%	12 10%	40 20%	13 19%	27 21%
Mean	8.74	3.90	4.62	2.46	12.72	42.78	7.19	8.63	8.66	8.11	14.54	10.58	15.07	6.58	9.61	4.14	8.51	3.11	11.70
Standard deviation Standard error	17.36 0.81	3.10 1.55	-	-	23.04 4.52	52.68 23.56	6.17 1.35	17.50 0.87	17.83 0.91	11.28 2.35	23.84 2.72	17.96 5.42	24.58 3.03	9.25 0.65	9.18 0.97	8.60 0.80	19.97 1.52	11.96 1.51	22.92 2.19

Prepared by ComRes

Page 4

Table 5Q.1 To your best estimate, what is your approximate alcohol intake in an average week?Base: All respondents with children aged 16 or under

				Usage	After Pre	gnancy -	Illegal Dru	ugs (Q5)					Usage	After Pre	gnancy - I	Legal "H	ighs" (Q5)	
	Total	NET: Incr- eased	Incr- eased a great deal	Incr- eased a fair <u>amount</u>	NET: Decr- eased	Decr- eased a fair <u>amount</u>	Decr- eased a great deal	NET: Made no diff- erence	Made no diff- erence - I never used it before	Made no diff- erence - I cont- inued to use just as much	NET: Incr- eased	Incr- eased a great deal	Incr- eased a fair <u>amount</u>	NET: Decr- eased	Decr- eased a fair amount	Decr- eased a great deal	NET: Made no diff- erence	Made no diff- erence - I never used it before	Made no diff- erence - I cont- inued to use just as much
Unweighted base	575	17	8	9	62	15	47	450	418	32	11	3	8	37	11	26	476	450	26
Weighted base	546	16	5	11	58	16	42	423	390	33	9	2	7	39	10	28	442	414	28
None	126 23%	2 15%	2 38%	* 4%	10 18%	-	10 25%	110 26%	104 27%	6 17%	* 5%	-	* 6%	4 10%	-	4 14%	118 27%	114 27%	4 16%
1-5	140 26%	4 27%	2 35%	2 23%	13 22%	4 24%	9 22%	114 27%	105 27%	9 27%	1 10%	1 22%	* 6%	9 23%	* 2%	9 31%	119 27%	112 27%	7 26%
6-10	70 13%	1 4%	1 14%	-	7 12%	1 8%	6 13%	59 14%	57 15%	2 6%	* 3%	-	* 3%	7 17%	1 10%	6 20%	58 13%	56 14%	1 5%
11-15	29 5%	1 9%	-	1 13%	5 8%	3 16%	2 5%	22 5%	21 5%	2 5%	1 15%	-	1 20%	4 10%	2 19%	2 7%	23 5%	22 5%	1 5%
16-20	26 5%	-	-	-	7 12%	-	7 17%	16 4%	15 4%	1 4%	* 2%	-	* 3%	4 10%	-	4 14%	18 4%	18 4%	1 3%
21-30	24 4%	1 5%	1 14%	-	3 5%	1 4%	2 6%	20 5%	20 5%	1 2%	-	-	-	-	-	-	24 5%	24 6%	1 2%
31-40	5 1%	-	-	-	* 1%	-	* 1%	4 1%	4 1%	-	-	-	-	-	-	-	5 1%	5 1%	-
41-50	5 1%	-	-	-	1 1%	-	1 1%	5 1%	4 1%	1 3%	-	-	-	-	-	-	5 1%	4 1%	1 3%
51+	9 2%	-	-	-	1 2%	-	1 3%	8 2%	8 2%	-	-	-	-	1 4%	1 13%	-	8 2%	8 2%	-
Don't know	112 20%	6 40%	-	6 60%	11 18%	8 47%	3 7%	64 15%	52 13%	12 36%	6 66%	2 78%	4 61%	10 26%	6 55%	4 15%	64 14%	53 13%	11 40%
Mean	8.74	6.46	6.36	6.58	10.04	9.92	10.06	8.77	8.87	7.22	8.70	4.00	9.62	11.38	36.89	6.47	8.68	8.73	7.82
Standard deviation Standard error	17.36 0.81	8.19 2.27	10.58 3.74	5.40 2.42	12.36 1.71	7.90 2.63	13.21 2.02	18.48 0.95	18.84 0.99	11.26 2.40	7.57 3.09	-	8.18 3.66	20.91 4.02	46.01 18.78	5.95 1.30	17.64 0.87	17.86 0.90	12.25 2.97

Prepared by ComRes

Page 5

Table 6

Q.2 The following questions refer to alcohol consumption, and usage of both illegal drugs (such as marijuana, cocaine or heroin) and legal "highs" (which are intoxicating drugs that are not restricted by law such as M-Cat or poppers). All the answers that you give will remain anonymous,

and will not be attributed to you directly. We would appreciate your honest response.

Thinking now about your current usage, approximately how often, if at all, do you use or consume each of the following? Summary

Base: All respondents with children aged 16 or under

	Alcohol	Illegal drugs	Legal "highs"
Unweighted base	575	575	575
Weighted base	546	546	546
NET: Ever	454	50	45
	83%	9%	8%
Every day	41	6	2
	7%	1%	*
A few times a week	180	9	4
	33%	2%	1%
Once a week	89	12	9
	16%	2%	2%
Once a fortnight	40	4	4
	7%	1%	1%
Once a month	36	1	5
	7%	*	1%
Every few months	41	4	2
	8%	1%	*
Once every six months	13	3	3
	2%	*	1%
Once a year	6	3	8
	1%	1%	1%
Less than once a year	8	9	9
	1%	2%	2%
Never	88	481	485
	16%	88%	89%
Refused	5	15	16
	1%	3%	3%



Absolutes/col percents

Page 6

Table 7

Q.2 The following questions refer to alcohol consumption, and usage of both illegal drugs (such as marijuana, cocaine or heroin) and legal "highs" (which are intoxicating drugs that are not restricted by law such as M-Cat or poppers). All the answers that you give will remain anonymous, and will not be attributed to you directly. We would appreciate your honest response.

Thinking now about your current usage, approximately how often, if at all, do you use or consume each of the following? Alcohol

Base: All respondents with children aged 16 or under

		Ge	nder		Age			Social (Grade		Emplo Sec				Region				hildren l lousehol	
												Pri-	Scot-	North Eng-	Mid-	London & South	& South	Aged under	Aged	Aged
	<u>Total</u>	Male	Female	18-34	35-44	45+	AB	<u>C1</u>	C2	DE	Public	vate	land	land	lands	East	West	5	5-10	<u>11-16</u>
Unweighted base	575	211	364	221	209	145	208	121	94	152	129	250	46	165	143	145	76	260	259	255
Weighted base	546	215	332	194	218	135	149	137	124	136	137	252	45	151	151	124	74	234	258	252
NET: Ever	454	188	266	158	177	119	126	118	105	105	120	215	42	128	124	98	62	187	212	210
	83%	88%	80%	81%	81%	89%	85%	86%	85%	77%	87%	86%	91%	84%	82%	79%	84%	80%	82%	83%
Every day	41	29	12	7	21	12	16	10	11	4	11	25	*	13	13	11	3	13	22	23
	7%	13%	4%	4%	10%	9%	11%	8%	9%	3%	8%	10%	1%	9%	8%	9%	4%	6%	9%	9%
A few times a week	180	86	94	52	72	56	57	41	40	43	52	94	19	55	49	34	23	71	77	97
	33%	40%	28%	27%	33%	42%	38%	30%	32%	32%	38%	37%	42%	36%	32%	27%	32%	30%	30%	38%
Once a week	89	35	54	39	28	23	26	29	21	14	30	36	16	21	20	20	12	34	41	38
	16%	16%	16%	20%	13%	17%	17%	21%	17%	10%	22%	14%	36%	14%	13%	16%	16%	15%	16%	15%
Once a fortnight	40	10	29	12	18	10	8	10	10	13	7	14	1	12	5	10	11	16	23	14
	7%	5%	9%	6%	8%	7%	5%	7%	8%	9%	5%	5%	2%	8%	4%	8%	14%	7%	9%	6%
Once a month	36	12	24	18	10	8	3	10	11	11	9	15	1	7	10	9	10	20	16	14
	7%	6%	7%	9%	5%	6%	2%	7%	9%	8%	7%	6%	1%	4%	7%	7%	13%	8%	6%	5%
Every few months	41	10	31	20	14	8	9	10	10	12	6	18	2	9	21	6	2	24	21	11
	8%	5%	9%	10%	6%	6%	6%	8%	8%	9%	4%	7%	5%	6%	14%	5%	3%	10%	8%	4%
Once every six months	13	4	9	5	6	2	4	2	2	4	4	5	2	3	2	4	1	6	6	5
	2%	2%	3%	2%	3%	1%	3%	2%	1%	3%	3%	2%	4%	2%	1%	3%	2%	2%	2%	2%
Once a year	6 1%	1 *	6 2%	5 2%	1 *	1 1%	3 2%	1 *	1 1%	1 1%	-	4 2%	-	1 *	4 2%	2 2%	-	3 1%	2 1%	3 1%
Less than once a year	8 1%	1 *	7 2%	1 *	7 3%	*	2 1%	4 3%	-	2 1%	1 *	4 1%	-	6 4%	1 *	1 1%	-	1 1%	4 2%	5 2%
Never	88	25	62	34	40	14	21	18	18	30	16	35	4	23	25	24	11	46	45	39
	16%	12%	19%	17%	18%	10%	14%	13%	14%	22%	12%	14%	9%	16%	16%	19%	15%	20%	17%	16%
Refused	5 1%	1 1%	3 1%	2 1%	*	2 1%	1 1%	2 1%	1 1%	1 1%	1 1%	2 1%	-	-	2 1%	2 2%	1 1%	1 1%	2 1%	3 1%

Prepared by ComRes

Page 7

Table 8

Q.2 The following questions refer to alcohol consumption, and usage of both illegal drugs (such as marijuana, cocaine or heroin) and legal "highs" (which are intoxicating drugs that are not restricted by law such as M-Cat or poppers). All the answers that you give will remain anonymous, and will not be attributed to you directly. We would appreciate your honest response.

Thinking now about your current usage, approximately how often, if at all, do you use or consume each of the following? Alcohol

Base: All respondents with children aged 16 or under

		Alc	ently Us ohol (Q2	2)	Illega	ently Us Drugs ((Q2)	Legal	ently Us "Highs"	(Q2)	Alc	ed to Use ohol (Q3	3)	Illega	ed to Us Drugs	(Q3)	"Hi	o Use - ighs" (Q	3)
	<u>Total</u>	Weekly		Never	Weekly	Ever	Never	Weekly	Ever	Never	Weekly	Ever	Never	Weekly	Ever	Never	Weekly	Ever	Never
Unweighted base	575	313	470	100	23	48	511	14	41	519	327	433	138	39	84	466	15	47	502
Weighted base	546	310	454	88	26	50	481	15	45	485	314	410	132	39	80	443	12	46	473
NET: Ever	454 83%	310 100%	454 100%	-	25 94%	49 97%	395 82%	14 90%	43 97%	399 82%	301 96%	388 95%	66 50%	34 88%	73 92%	362 82%	11 97%	44 95%	388 82%
Every day	41 7%	41 13%	41 9%	-	6 22%	8 16%	33 7%	2 12%	6 12%	35 7%	31 10%	38 9%	3 2%	6 14%	9 11%	30 7%	3 24%	3 7%	36 8%
A few times a week	180 33%	180 58%	180 40%	-	13 50%	20 40%	156 32%	7 49%	20 45%	155 32%	153 49%	159 39%	22 17%	15 39%	30 37%	143 32%	2 14%	19 41%	152 32%
Once a week	89 16%	89 29%	89 20%	-	2 7%	10 21%	75 16%	3 21%	11 25%	74 15%	73 23%	77 19%	12 9%	8 21%	19 24%	70 16%	4 32%	14 30%	73 15%
Once a fortnight	40 7%	-	40 9%	-	1 3%	3 7%	35 7%	1 9%	2 5%	36 7%	19 6%	33 8%	7 5%	1 3%	3 4%	32 7%	2 14%	3 7%	32 7%
Once a month	36 7%	-	36 8%	-	* 2%	3 6%	33 7%	-	2 4%	34 7%	12 4%	29 7%	6 5%	3 7%	5 6%	29 7%	-	3 6%	32 7%
Every few months	41 8%	-	41 9%	-	* 2%	* 1%	41 8%	-	-	41 8%	10 3%	34 8%	8 6%	* 1%	3 4%	37 8%	-	1 1%	39 8%
Once every six months	13 2%	-	13 3%	-	2 6%	2 5%	10 2%	-	2 5%	10 2%	1 *	9 2%	4 3%	-	2 3%	11 2%	2 13%	2 3%	11 2%
Once a year	6 1%	-	6 1%	-	-	*	5 1%	-	-	6 1%	1 *	6 1%	1 *	-	*	5 1%	-	-	6 1%
Less than once a year	8 1%	-	8 2%	-	1 3%	1 1%	7 2%	-	-	8 2%	2 1%	4 1%	4 3%	1 2%	2 3%	6 1%	-	-	8 2%
Never	88 16%	-	-	88 100%	2 6%	2 3%	85 18%	1 10%	1 3%	86 18%	12 4%	22 5%	66 50%	4 11%	6 7%	81 18%	* 3%	2 4%	85 18%
Refused	5 1%	-	-	-	-	-	-	-	-	-	-	1 *	-	1 2%	1 1%	-	-	1 1%	-



Absolutes/col percents

Page 8

Table 9

Q.2 The following questions refer to alcohol consumption, and usage of both illegal drugs (such as marijuana, cocaine or heroin) and legal "highs" (which are intoxicating drugs that are not restricted by law such as M-Cat or poppers). All the answers that you give will remain anonymous, and will not be attributed to you directly. We would appreciate your honest response.

Thinking now about your current usage, approximately how often, if at all, do you use or consume each of the following? Alcohol

Base: All respondents with children aged 16 or under

				Usage	During P	regnancy	- Alcoh	ol (Q4)				ι	Jsage Du	ring Pre	gnancy -	Illegal Di	rugs (Q4	4)	
	Total	NET: Incr- eased	Incr- eased a great deal	Incr- eased a fair amount	NET: Decr- eased	Decr- eased a fair amount	Decr- eased a great deal	NET: Made no diff- erence	Made no diff- erence - I never used it before	Made no diff- erence - I cont- inued to use just as much	NET: Incr- eased	Incr- eased a great deal	Incr- eased a fair amount	NET: Decr- eased	Decr- eased a fair amount	Decr- eased a great deal	NET: Made no diff- <u>erence</u>	Made no diff- erence - I never used it before	Made no diff- erence - I cont- inued to use just as much
Unweighted base	575	32	12	20	335	84	251	180	84	96	7	1	6	66	13	53	452	419	33
Weighted base	546	31	13	17	314	77	237	171	75	95	5	1	4	63	16	48	429	396	33
NET: Ever	454 83%	28 89%	10 75%	17 100%	295 94%	75 98%	220 93%	120 70%	31 41%	89 93%	4 90%	1 100%	4 89%	57 90%	15 93%	42 89%	364 85%	334 84%	30 91%
Every day	41 7%	3 8%	1 11%	1 6%	27 9%	11 14%	16 7%	10 6%	2 3%	8 8%	1 17%	1 100%	* 6%	6 9%	3 19%	3 6%	32 7%	28 5 7%	4 12%
A few times a week	180 33%	17 56%	6 43%	11 66%	114 36%	30 39%	84 36%	45 27%	5 6%	41 43%	1 33%	-	1 37%	24 38%	7 47%	17 35%	144 33%	133 34%	11 33%
Once a week	89 16%	4 13%	3 21%	1 7%	65 21%	15 19%	51 21%	18 11%	4 5%	14 15%	2 41%	-	2 46%	15 24%	2 11%	14 29%	66 15%	62 16%	4 13%
Once a fortnight	40 7%	1 4%	-	1 7%	28 9%	8 10%	20 8%	8 5%	4 5%	4 5%	-	-	-	2 3%	1 4%	1 3%	34 8%	32 8%	2 7%
Once a month	36 7%	2 5%	-	2 9%	20 7%	4 5%	17 7%	12 7%	6 8%	5 6%	-	-	-	5 8%	* 3%	4 9%	25 6%	24 6%	2 5%
Every few months	41 8%	-	-	-	28 9%	4 5%	24 10%	12 7%	3 4%	9 9%	-	-	-	2 4%	-	2 5%	38 9%	33 8%	5 14%
Once every six months	13 2%	1 3%	-	1 4%	8 2%	2 2%	6 3%	4 3%	2 2%	2 3%	-	-	-	1 1%	1 5%	-	12 3%	11 5 3%	1 4%
Once a year	6 1%	-	-	-	3 1%	2 3%	1 *	3 2%	1 2%	2 2%	-	-	-	-	-	-	6 2%	6 5 1%	1 2%
Less than once a year	8 1%	-	-	-	1 *	-	1 *	7 4%	4 5%	3 3%	-	-	-	2 3%	1 4%	1 2%	6 1%	6 2%	-
Never	88 16%	3 11%	3 25%	-	18 6%	1 2%	17 7%	50 29%	44 58%	7 7%	* 10%	-	* 11%	6 9%	1 7%	5 10%	64 15%	61 5 16%	3 9%

Prepared by ComRes



Page 9

Table 9

Q.2 The following questions refer to alcohol consumption, and usage of both illegal drugs (such as marijuana, cocaine or heroin) and legal "highs" (which are intoxicating drugs that are not restricted by law such as M-Cat or poppers). All the answers that you give will remain anonymous, and will not be attributed to you directly. We would appreciate your honest response.

Thinking now about your current usage, approximately how often, if at all, do you use or consume each of the following? Alcohol

Base: All respondents with children aged 16 or under

			Usage	During	Pregnan	cy - Alco	ohol (Q4)					Usage D	uring Pr	egnancy	- Illegal	Drugs (Q	4)	
									Made									Made
									no									no
								Made	diff-								Made	diff-
								no	erence								no	erence
								diff-	- 1								diff-	- 1
								erence	cont-								erence	cont-
		Incr-				Decr-	NET:	- 1	inued		Incr-				Decr-	NET:	- 1	inued
		eased	Incr-		Decr-	eased	Made	never	to use		eased	Incr-		Decr-	eased	Made	never	to use
	NET:	а	eased	NET:	eased	а	no	used	just	NET:	а	eased	NET:	eased	а	no	used	just
	Incr-	great	a fair	Decr-	a fair	great	diff-	it	as	Incr-	great	a fair	Decr-	a fair	great	diff-	it	as
	Total eased	deal	amount	eased	amount	deal	erence	before	much	eased	deal	amount	eased	amount	deal	erence	before	much
Weighted base	546 31	13	17	314	77	237	171	75	95	5	1	4	63	16	48	429	396	33
Refused	5 -	-	-	1	-	1	1	1	-	-	-	-	1	-	1	1	1	-
	1% -	-	-	*	-	*	*	1%	-	-	-	-	1%	-	1%	*	*	-

Absolutes/col percents



Prepared by ComRes

Page 10

Table 10

Q.2 The following questions refer to alcohol consumption, and usage of both illegal drugs (such as marijuana, cocaine or heroin) and legal "highs" (which are intoxicating drugs that are not restricted by law such as M-Cat or poppers). All the answers that you give will remain anonymous, and will not be attributed to you directly. We would appreciate your honest response.

Thinking now about your current usage, approximately how often, if at all, do you use or consume each of the following? Alcohol

Base: All respondents with children aged 16 or under

			ι	Jsage Dur	ing Preg	nancy - L	_egal "Hi	ghs" (Q4	1)				Usage	After Pr	egnancy	- Alcoho	ol (Q5)		
	Total	NET: Incr- eased	Incr- eased a great deal	Incr- eased a fair amount	NET: Decr- eased	Decr- eased a fair amount	Decr- eased a great deal	NET: Made no diff- erence	Made no diff- erence - I never used it <u>before</u>	Made no diff- erence - I cont- inued to use just as much	NET: Incr- eased	Incr- eased a great deal	Incr- eased a fair amount	NET: Decr- eased	Decr- eased a fair amount	Decr- eased a great deal	NET: Made no diff- <u>erence</u>	Made no diff- erence - I never used it before	inued to use just as
Unweighted base	575	6	2	4	39	11	28	475	442	33	93	17	76	236	106	130	212	82	130
Weighted base	546	3	1	2	37	11	27	449	414	34	94	17	77	217	99	118	196	71	125
NET: Ever	454 83%	3 87%	1 100%	2 78%	34 90%	10 95%	24 89%	381 85%	351 85%	30 89%	88 93%	12 74%	75 98%	202 93%	98 99%	105 89%	143 73%	24 34%	119 95%
Every day	41 7%	1 42%	1 38%	1 45%	3 8%	1 12%	2 6%	34 8%	30 7%	4 12%	13 14%	4 21%	9 12%	11 5%	10 10%	*	16 8%	3 5%	13 10%
A few times a week	180 33%	* 7%	-	* 12%	13 34%	5 50%	7 28%	153 34%	144 35%	9 25%	48 51%	5 28%	43 56%	74 34%	43 44%	31 26%	52 27%	4 6%	48 38%
Once a week	89 16%	-	-	-	11 30%	1 12%	10 37%	70 16%	64 15%	7 20%	19 20%	3 16%	16 21%	45 21%	21 21%	24 20%	25 13%	2 3%	22 18%
Once a fortnight	40 7%	1 38%	1 62%	* 22%	1 3%	1 6%	* 2%	34 8%	31 7%	3 8%	4 5%	-	4 6%	16 8%	9 9%	8 7%	12 6%	1 1%	11 9%
Once a month	36 7%	-	-	-	3 7%	-	3 10%	26 6%	25 6%	2 5%	1 1%	-	1 1%	20 9%	7 7%	13 11%	11 5%	3 4%	8 6%
Every few months	41 8%	-	-	-	1 2%	-	1 2%	39 9%	35 8%	5 14%	3 3%	2 9%	1 1%	23 11%	5 5%	18 15%	14 7%	3 4%	11 9%
Once every six months	13 2%	-	-	-	2 6%	2 14%	1 3%	11 2%	9 2%	1 4%	-	-	-	7 3%	3 3%	4 3%	6 3%	3 4%	4 3%
Once a year	6 1%	-	-	-	-	-	-	6 1%	6 1%	* 1%	-	-	-	3 1%	-	3 3%	3 2%	2 2%	2 1%
Less than once a year	8 1%	-	-	-	-	-	-	8 2%	8 2%	-	-	-	-	3 1%	-	3 3%	4 2%	3 4%	1 1%
Never	88 16%	* 13%	-	* 22%	3 8%	1 5%	2 9%	67 15%	63 15%	4 11%	6 7%	4 26%	2 2%	14 6%	1 1%	13 11%	52 27%	46 65%	6 5%

Prepared by ComRes



Page 11

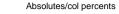
Table 10

Q.2 The following questions refer to alcohol consumption, and usage of both illegal drugs (such as marijuana, cocaine or heroin) and legal "highs" (which are intoxicating drugs that are not restricted by law such as M-Cat or poppers). All the answers that you give will remain anonymous, and will not be attributed to you directly. We would appreciate your honest response.

Thinking now about your current usage, approximately how often, if at all, do you use or consume each of the following? Alcohol

Base: All respondents with children aged 16 or under

			Usage D	uring Pre	egnancy -	Legal "	Highs" (C	Q4)				Usag	e After F	Pregnanc	y - Alcol	nol (Q5)		
									Made									Made
									no									no
								Made	diff-								Made	diff-
								no	erence								no	erence
								diff-	- 1								diff-	- 1
								erence	cont-								erence	cont-
		Incr-				Decr-	NET:	- 1	inued		Incr-				Decr-	NET:	- 1	inued
		eased	Incr-		Decr-	eased	Made	never	to use		eased	Incr-		Decr-	eased	Made	never	to use
	NET:	а	eased	NET:	eased	а	no	used	just	NET:	а	eased	NET:	eased	а	no	used	just
	Incr-	great	a fair	Decr-	a fair	great	diff-	it	as	Incr-	great	a fair	Decr-	a fair	great	diff-	it	as
	Total eased	deal	amount	eased	amount	deal	erence	before	much	eased	_deal	amount	eased	<u>amount</u>	deal	erence	before	much
Weighted base	546 3	1	2	37	11	27	449	414	34	94	17	77	217	99	118	196	71	125
Refused	5 -	-	-	1	-	1	1	1	-	-	-	-	1	-	1	1	1	-
	1% -	-	-	2%	-	2%	*	*	-	-	-	-	*	-	*	*	1%	-



Page 12



Table 11

Q.2 The following questions refer to alcohol consumption, and usage of both illegal drugs (such as marijuana, cocaine or heroin) and legal "highs" (which are intoxicating drugs that are not restricted by law such as M-Cat or poppers). All the answers that you give will remain anonymous, and will not be attributed to you directly. We would appreciate your honest response.

Thinking now about your current usage, approximately how often, if at all, do you use or consume each of the following? Alcohol

Base: All respondents with children aged 16 or under

				Usage A	fter Preg	nancy - Il	legal Dru	ugs (Q5)					Usage Af	ter Pregi	nancy - L	egal "Hig	ghs" (Q5)	
	Total	NET: Incr- eased	Incr- eased a great deal	Incr- eased a fair <u>amount</u>	NET: Decr- eased	Decr- eased a fair amount	Decr- eased a great deal	NET: Made no diff- erence	Made no diff- erence - I never used it before	Made no diff- erence - I cont- inued to use just as much	NET: Incr- eased	Incr- eased a great deal	Incr- eased a fair amount	NET: Decr- eased	Decr- eased a fair amount	Decr- eased a great deal	NET: Made no diff- <u>erence</u>	Made no diff- erence - I never used it before	Made no diff- erence - I cont- inued to use just as much
Unweighted base	575	17	8	9	62	15	47	450	418	32	11	3	8	37	11	26	476	450	26
Weighted base	546	16	5	11	58	16	42	423	390	33	9	2	7	39	10	28	442	414	28
NET: Ever	454 83%	15 95%	5 92%	10 96%	51 90%	16 100%	36 86%	355 84%	325 83%	30 90%	7 80%	2 100%	5 73%	37 94%	10 95%	27 94%	372 84%	347 84%	25 88%
Every day	41 7%	2 10%	1 24%	* 2%	7 12%	5 31%	2 5%	30 7%	26 7%	3 11%	3 35%	1 22%	3 40%	* 1%	* 2%	-	35 8%	31 8%	3 12%
A few times a week	180 33%	5 31%	* 5%	5 43%	21 37%	6 36%	16 37%	143 34%	131 34%	12 36%	* 4%	-	* 6%	19 49%	8 78%	11 38%	148 33%	139 34%	8 30%
Once a week	89 16%	5 29%	* 9%	4 39%	11 20%	2 12%	9 22%	67 16%	64 16%	4 11%	2 20%	-	2 27%	11 29%	-	11 40%	68 15%	65 16%	3 10%
Once a fortnight	40 7%	2 11%	1 25%	* 4%	2 3%	1 4%	1 2%	30 7%	28 7%	2 5%	* 4%	* 17%	-	2 5%	1 7%	1 4%	31 7%	29 7%	2 8%
Once a month	36 7%	-	-	-	5 8%	* 3%	4 11%	25 6%	25 6%	1 2%	-	-	-	3 7%	-	3 9%	26 6%	25 6%	1 3%
Every few months	41 8%	2 10%	2 30%	-	2 4%	-	2 6%	36 9%	31 8%	5 14%	-	-	-	1 2%	-	1 2%	39 9%	35 8%	5 17%
Once every six months	13 2%	1 5%	-	1 7%	2 3%	2 9%	-	11 2%	8 2%	2 7%	2 16%	2 62%	-	1 2%	1 8%	-	11 2%	8 2%	2 8%
Once a year	6 1%	-	-	-	-	-	-	6 2%	6 2%	* 1%	-	-	-	-	-	-	6 1%	6 2%	-
Less than once a year	8 1%	-	-	-	2 3%	1 4%	1 2%	6 1%	5 1%	1 3%	-	-	-	-	-	-	8 2%	8 2%	-
Never	88 16%	1 5%	* 8%	* 4%	5 9%	-	5 13%	67 16%	64 16%	3 10%	2 20%	-	2 27%	2 4%	1 5%	1 4%	69 16%	66 16%	3 12%

Prepared by ComRes



Page 13

Table 11

Q.2 The following questions refer to alcohol consumption, and usage of both illegal drugs (such as marijuana, cocaine or heroin) and legal "highs" (which are intoxicating drugs that are not restricted by law such as M-Cat or poppers). All the answers that you give will remain anonymous, and will not be attributed to you directly. We would appreciate your honest response.

Thinking now about your current usage, approximately how often, if at all, do you use or consume each of the following? Alcohol

Base: All respondents with children aged 16 or under

			Usage /	After Pre	egnancy -	Illegal D	Drugs (Q5	5)				Usage A	fter Pre	gnancy -	Legal "H	lighs" (Q	5)	
									Made									Made
									no									no
								Made	diff-								Made	diff-
								no	erence								no	erence
								diff-	- 1								diff-	- 1
						_		erence	cont-						_		erence	cont-
		Incr-			_	Decr-	NET:	- 1	inued		Incr-			_	Decr-	NET:	- 1	inued
		eased	Incr-		Decr-	eased	Made	never	to use		eased	Incr-		Decr-	eased	Made	never	to use
	NET:	а	eased	NET:	eased	а	no	used	just	NET:	а	eased	NET:	eased	а	no	used	just
	Incr-	great	a fair	Decr-	a fair	great	diff-	it	as	Incr-	great	a fair	Decr-	a fair	great	diff-	it	as
	Total eased	deal	amount	eased	amount	_deal	erence	before	much	eased	_deal_	amount	eased	amount	_deal_	erence	before	<u>much</u>
Weighted base	546 16	5	11	58	16	42	423	390	33	9	2	7	39	10	28	442	414	28
Refused	5 -	-	-	1	-	1	1	1	-	-	-	-	1	-	1	1	1	-
	1% -	-	-	1%	-	1%	*	*	-	-	-	-	1%	-	2%	*	*	-

Absolutes/col percents



Table 12

Q.2 The following questions refer to alcohol consumption, and usage of both illegal drugs (such as marijuana, cocaine or heroin) and legal "highs" (which are intoxicating drugs that are not restricted by law such as M-Cat or poppers). All the answers that you give will remain anonymous, and will not be attributed to you directly. We would appreciate your honest response.

Thinking now about your current usage, approximately how often, if at all, do you use or consume each of the following? Illegal drugs

Base: All respondents with children aged 16 or under

		Ge	nder		Age			Social (Grade		Emplo Sec				Region				hildren I ousehol	
	Total	Male	Female	<u>18-34</u>	35-44	45+	AB	<u>C1</u>	C2	DE	Public	Pri- vate	Scot- land	North Eng- land	Mid- lands	London & South East	Wales & South West	Aged under 5	Aged 5-10	Aged 11-16
Unweighted base	575	211	364	221	209	145	208	121	94	152	129	250	46	165	143	145	76	260	259	255
Weighted base	546	215	332	194	218	135	149	137	124	136	137	252	45	151	151	124	74	234	258	252
NET: Ever	50 9%	32 15%	18 6%	27 14%	16 8%	6 5%	16 11%	9 7%	16 13%	8 6%	17 13%	25 10%	6 14%	12 8%	13 8%	14 11%	5 7%	19 8%	25 10%	20 8%
Every day	6 1%	5 2%	1 *	*	5 2%	1 *	2 1%	-	3 2%	1 1%	1 *	5 2%	2 4%	1 *	*	3 2%	-	3 1%	5 2%	2 1%
A few times a week	9 2%	7 3%	2 1%	6 3%	2 1%	1 1%	3 2%	-	3 2%	3 2%	3 2%	3 1%	* 1%	4 3%	3 2%	2 1%	-	3 1%	3 1%	7 3%
Once a week	12 2%	9 4%	3 1%	6 3%	4 2%	2 1%	3 2%	4 3%	5 4%	*	4 3%	7 3%	-	3 2%	4 3%	4 3%	-	5 2%	5 2%	2 1%
Once a fortnight	4 1%	3 1%	1 *	4 2%	-	1 1%	3 2%	-	2 2%	-	4 3%	1 *	-	-	-	3 2%	1 2%	1 *	3 1%	1 *
Once a month	1 *	*	1 *	1 1%	-	-	1 1%	-	-	-	-	1 *	-	*	-	1 1%	-	1 1%	*	1 *
Every few months	4 1%	*	4 1%	2 1%	1 *	1 1%	1 1%	-	2 2%	1 1%	-	1 *	-	1 1%	1 1%	2 1%	*	-	2 1%	3 1%
Once every six months	3 *	1 1%	1 *	1 1%	1 1%	-	2 1%	1 1%	-	-	2 2%	*	-	-	3 2%	-	-	2 1%	*	-
Once a year	3 1%	2 1%	1 *	2 1%	1 *	-	-	1 *	-	2 2%	-	3 1%	2 5%	1 *	-	-	-	2 1%	-	1 *
Less than once a year	9 2%	3 2%	5 2%	4 2%	4 2%	1 1%	3 2%	4 3%	2 2%	-	4 3%	4 1%	2 4%	2 1%	2 1%	*	3 4%	1 1%	5 2%	4 2%
Never	481 88%	177 82%	304 92%	160 83%	195 89%	126 94%	129 87%	124 90%	107 86%	121 89%	115 84%	222 88%	35 78%	137 90%	133 88%	108 87%	68 92%	204 87%	225 87%	225 89%
Refused	15 3%	6 3%	9 3%	6 3%	7 3%	2 2%	3 2%	4 3%	1 1%	7 5%	4 3%	4 2%	4 8%	2 2%	6 4%	2 2%	1 2%	10 4%	9 3%	7 3%



Absolutes/col percents

Page 15

Table 13

Q.2 The following questions refer to alcohol consumption, and usage of both illegal drugs (such as marijuana, cocaine or heroin) and legal "highs" (which are intoxicating drugs that are not restricted by law such as M-Cat or poppers). All the answers that you give will remain anonymous, and will not be attributed to you directly. We would appreciate your honest response.

Thinking now about your current usage, approximately how often, if at all, do you use or consume each of the following? Illegal drugs

Base: All respondents with children aged 16 or under

			ently Us ohol (Q2			ently Us Drugs (ently Us "Highs"			ed to Use ohol (Q3			d to Use Drugs (o Use - ghs" (Q	
	Total	Weekly	Ever	Never	Weekly		Never	Weekly	Ever	Never	Weekly	Ever	Never	Weekly	Ever	Never	Weekly	Ever	Never
Unweighted base	575	313	470	100	23	48	511	14	41	519	327	433	138	39	84	466	15	47	502
Weighted base	546	310	454	88	26	50	481	15	45	485	314	410	132	39	80	443	12	46	473
NET: Ever	50 9%	39 12%	49 11%	2 2%	26 100%	50 100%	-	11 76%	30 66%	20 4%	39 13%	45 11%	5 4%	24 61%	44 55%	6 1%	9 80%	24 52%	25 5%
Every day	6 1%	5 2%	6 1%	-	6 22%	6 12%	-	1 3%	1 1%	5 1%	5 2%	5 1%	1 1%	6 15%	6 7%	-	1 4%	1 2%	5 1%
A few times a week	9 2%	6 2%	7 2%	2 2%	9 34%	9 18%	-	1 9%	7 15%	2 *	5 2%	7 2%	2 1%	7 19%	9 11%	-	3 24%	7 15%	2 *
Once a week	12 2%	10 3%	12 3%	-	12 44%	12 23%	-	6 37%	8 17%	4 1%	11 4%	12 3%	-	7 18%	10 12%	2 *	2 17%	6 13%	6 1%
Once a fortnight	4 1%	4 1%	4 1%	-	-	4 9%	-	2 12%	4 8%	1 *	3 1%	3 1%	1 1%	1 2%	3 4%	1 *	2 16%	3 6%	2 *
Once a month	1 *	*	1 *	-	-	1 2%	-	-	1 2%	*	*	1 *	-	* 1%	1 2%	-	-	-	1 *
Every few months	4 1%	2 1%	4 1%	-	-	4 8%	-	2 14%	3 7%	1 *	2 1%	3 1%	1 *	2 5%	2 3%	1 *	2 18%	2 5%	1 *
Once every six months	3 *	3 1%	3 1%	-	-	3 5%	-	-	1 2%	2 *	3 1%	3 1%	-	-	3 3%	-	-	1 2%	2 *
Once a year	3 1%	3 1%	3 1%	-	-	3 6%	-	-	3 7%	-	3 1%	3 1%	-	-	3 4%	-	-	3 6%	-
Less than once a year	9 2%	7 2%	9 2%	-	-	9 17%	-	-	3 7%	6 1%	7 2%	8 2%	1 1%	-	7 8%	2 *	-	2 3%	7 2%
Never	481 88%	264 85%	395 87%	85 98%	-	-	481 100%	4 24%	14 32%	463 95%	267 85%	356 87%	125 95%	12 30%	30 38%	436 98%	2 20%	18 39%	442 93%
Refused	15 3%	8 3%	10 2%	1 1%	-	-	-	-	1 2%	2 *	8 2%	9 2%	2 1%	3 9%	6 7%	1 *	-	4 8%	6 1%

ComRes

Absolutes/col percents

Page 16

Table 14

Q.2 The following questions refer to alcohol consumption, and usage of both illegal drugs (such as marijuana, cocaine or heroin) and legal "highs" (which are intoxicating drugs that are not restricted by law such as M-Cat or poppers). All the answers that you give will remain anonymous, and will not be attributed to you directly. We would appreciate your honest response.

Thinking now about your current usage, approximately how often, if at all, do you use or consume each of the following? Illegal drugs

Base: All respondents with children aged 16 or under

				Usage	During P	regnancy	- Alcoho	ol (Q4)				ι	Jsage Du	ring Pre	gnancy -	Illegal Di	rugs (Q4)	
	Total	NET: Incr- eased	Incr- eased a great deal	Incr- eased a fair amount	NET: Decr- eased	Decr- eased a fair amount	Decr- eased a great deal	NET: Made no diff- erence	Made no diff- erence - I never used it before	Made no diff- erence - I cont- inued to use just as much	NET: Incr- eased	Incr- eased a great deal	Incr- eased a fair amount	NET: Decr- eased	Decr- eased a fair <u>amount</u>	Decr- eased a great deal	NET: Made no diff- <u>erence</u>	Made no diff- erence - I never used it before	Made no diff- erence - I cont- inued to use just as much
Unweighted base	575	32	12	20	335	84	251	180	84	96	7	1	6	66	13	53	452	419	33
Weighted base	546	31	13	17	314	77	237	171	75	95	5	1	4	63	16	48	429	396	33
NET: Ever	50 9%	9 28%	5 35%	4 23%	32 10%	16 20%	16 7%	8 5%	3 4%	6 6%	4 90%	1 100%	4 89%	27 42%	14 87%	13 28%	17 4%	8 2%	9 27%
Every day	6 1%	1 4%	1 4%	1 3%	4 1%	2 3%	2 1%	1 *	1 1%	-	1 24%	1 100%	1 14%	2 4%	1 4%	2 4%	2 1%	-	2 7%
A few times a week	9 2%	1 4%	* 2%	1 6%	5 1%	3 4%	2 1%	3 2%	2 2%	1 2%	* 5%	-	* 6%	5 7%	3 19%	2 3%	4 1%	3 1%	1 4%
Once a week	12 2%	5 15%	4 30%	1 4%	6 2%	3 4%	3 1%	*	-	*	1 20%	-	1 22%	7 11%	7 43%	* 1%	3 1%	3 1%	* 1%
Once a fortnight	4 1%	-	-	-	3 1%	3 3%	1 *	-	-	-	2 41%	-	2 46%	1 2%	1 4%	1 2%	-	-	-
Once a month	1 *	1 3%	-	1 4%	*	* 1%	-	-	-	-	-	-	-	1 2%	1 5%	* 1%	-	-	-
Every few months	4 1%	1 3%	-	1 5%	2 1%	2 2%	1 *	1 *	1 1%	-	-	-	-	2 3%	2 10%	-	1 *	1 *	-
Once every six months	3 *	-	-	-	3 1%	* 1%	2 1%	-	-	-	-	-	-	3 4%	-	3 5%	-	-	-
Once a year	3 1%	-	-	-	1 *	-	1 *	2 1%	-	2 2%	-	-	-	1 1%	-	1 1%	2 1%	-	2 7%
Less than once a year	9 2%	-	-	-	7 2%	3 3%	5 2%	1 1%	-	1 1%	-	-	-	5 8%	-	5 11%	4 1%	1 *	2 7%
Never	481 88%	22 72%	9 65%	14 77%	273 87%	57 74%	216 91%	159 93%	71 95%	88 92%	* 10%	-	* 11%	30 47%	1 9%	28 59%	408 95%	384 97%	24 73%

Prepared by ComRes



Page 17

Table 14

Q.2 The following questions refer to alcohol consumption, and usage of both illegal drugs (such as marijuana, cocaine or heroin) and legal "highs" (which are intoxicating drugs that are not restricted by law such as M-Cat or poppers). All the answers that you give will remain anonymous, and will not be attributed to you directly. We would appreciate your honest response.

Thinking now about your current usage, approximately how often, if at all, do you use or consume each of the following? Illegal drugs

Base: All respondents with children aged 16 or under

			Usage	During	Pregnand	cy - Alco	bhol (Q4)					Usage D	uring Pr	egnancy	- Illegal	Drugs (Q	4)	
									Made									Made
									no									no
								Made	diff-								Made	diff-
								no	erence								no	erence
								diff-	- 1								diff-	- 1
								erence	cont-								erence	cont-
		Incr-				Decr-	NET:	- 1	inued		Incr-				Decr-	NET:	- 1	inued
		eased	Incr-		Decr-	eased	Made	never	to use		eased	Incr-		Decr-	eased	Made	never	to use
	NET:	а	eased	NET:	eased	а	no	used	just	NET:	а	eased	NET:	eased	а	no	used	just
	Incr-	great	a fair	Decr-	a fair	great	diff-	it	as	Incr-	great	a fair	Decr-	a fair	great	diff-	it	as
	Total eased	deal	amount	eased	amount	deal	erence	before	much	eased	_deal_	amount	eased	amount	_deal_	erence	before	much
Weighted base	546 31	13	17	314	77	237	171	75	95	5	1	4	63	16	48	429	396	33
Refused	15 -	-	-	9	4	5	3	1	2	-	-	-	7	1	6	4	4	-
	3% -	-	-	3%	6%	2%	2%	1%	2%	-	-	-	11%	4%	13%	1%	1%	-

Absolutes/col percents

Page 18



Table 15

Q.2 The following questions refer to alcohol consumption, and usage of both illegal drugs (such as marijuana, cocaine or heroin) and legal "highs" (which are intoxicating drugs that are not restricted by law such as M-Cat or poppers). All the answers that you give will remain anonymous, and will not be attributed to you directly. We would appreciate your honest response.

Thinking now about your current usage, approximately how often, if at all, do you use or consume each of the following? Illegal drugs

Base: All respondents with children aged 16 or under

			U	lsage Dur	ing Preg	nancy - L	egal "Hi	ghs" (Q₄	4)				Usage	After Pr	egnancy	- Alcoho	l (Q5)		
	Total	NET: Incr- eased	Incr- eased a great deal	Incr- eased a fair <u>amount</u>	NET: Decr- eased	Decr- eased a fair <u>amount</u>	Decr- eased a great deal	NET: Made no diff- <u>erence</u>	Made no diff- erence - I never used it before	Made no diff- erence - I cont- inued to use just as much	NET: Incr- eased	Incr- eased a great deal	Incr- eased a fair <u>amount</u>	NET: Decr- eased	Decr- eased a fair amount	Decr- eased a great deal	NET: Made no diff- <u>erence</u>	Made no diff- erence - I never used it before	Made no diff- erence - I cont- inued to use just as much
Unweighted base	575	6	2	4	39	11	28	475	442	33	93	17	76	236	106	130	212	82	130
Weighted base	546	3	1	2	37	11	27	449	414	34	94	17	77	217	99	118	196	71	125
NET: Ever	50 9%	3 87%	1 100%	2 78%	18 48%	9 80%	9 34%	27 6%	24 6%	3 8%	13 14%	8 49%	5 7%	22 10%	14 14%	8 7%	12 6%	5 8%	7 6%
Every day	6 1%	1 15%	1 38%	-	1 2%	1 5%	-	5 1%	5 1%	-	1 1%	1 3%	1 1%	4 2%	4 4%	*	1 *	1 1%	-
A few times a week	9 2%	-	-	-	5 15%	5 51%	-	3 1%	2 *	1 4%	*	* 1%	-	*	*	-	8 4%	4 6%	4 3%
Once a week	12 2%	2 47%	-	2 78%	1 2%	1 6%	-	9 2%	9 2%	-	6 6%	5 29%	1 1%	6 3%	5 5%	*	*	-	*
Once a fortnight	4 1%	-	-	-	3 7%	1 6%	2 7%	1 *	1 *	-	3 3%	3 15%	-	1 *	1 1%	-	-	-	-
Once a month	1 *	-	-	-	1 2%	-	1 3%	* *	* *	-	-	-	-	1 *	1 1%	-	*	-	*
Every few months	4 1%	1 25%	1 62%	-	1 3%	1 12%	-	1 *	1 *	* 1%	1 1%	-	1 1%	1 1%	-	1 1%	1 *	1 1%	*
Once every six months	3 *	-	-	-	1 2%	-	1 3%	2 *	2 *	-	*	-	* 1%	2 1%	1 1%	1 1%	-	-	-
Once a year	3 1%	-	-	-	3 8%	-	3 11%	-	-	-	1 1%	-	1 1%	2 1%	-	2 2%	-	-	-
Less than once a year	9 2%	-	-	-	3 7%	-	3 10%	6 1%	5 1%	1 3%	2 2%	-	2 3%	5 2%	2 2%	3 2%	2 1%	-	2 1%
Never	481 88%	* 13%	-	* 22%	17 44%	2 20%	15 54%	413 92%	382 92%	31 91%	77 82%	9 51%	68 89%	190 88%	82 82%	108 92%	181 92%	65 91%	116 93%

Prepared by ComRes



Page 19

Table 15

Q.2 The following questions refer to alcohol consumption, and usage of both illegal drugs (such as marijuana, cocaine or heroin) and legal "highs" (which are intoxicating drugs that are not restricted by law such as M-Cat or poppers). All the answers that you give will remain anonymous, and will not be attributed to you directly. We would appreciate your honest response.

Thinking now about your current usage, approximately how often, if at all, do you use or consume each of the following? Illegal drugs

Base: All respondents with children aged 16 or under

			Usage Di	uring Pre	egnancy -	Legal "	Highs" (C	Q4)				Usag	e After F	Pregnanc	y - Alcoł	nol (Q5)		
									Made									Made
									no									no
								Made	diff-								Made	diff-
								no	erence								no	erence
								diff-	- 1								diff-	- 1
							NET	erence	cont-						-	NET	erence	cont-
		Incr-			-	Decr-	NET:	- 1	inued		Incr-				Decr-	NET:	- 1	inued
		eased	Incr-	NET	Decr-	eased	Made	never	to use		eased	Incr-	NET	Decr-	eased	Made	never	to use
	NET:		eased	NET:	eased	а	no	used	just	NET:	а	eased	NET:	eased	а	no	used	just
	Incr-	great	a fair	Decr-	a fair	great	diff-	, it	as	Incr-	great	a fair	Decr-	a fair	great	diff-	it	as
	Total eased	deal	amount	eased	amount	_deal	erence	before	much	eased	_deal_	amount	eased	amount	_deal_	erence	before	much
Weighted base	546 3	1	2	37	11	27	449	414	34	94	17	77	217	99	118	196	71	125
Refused	15 -	-	-	3	-	3	8	8	*	3	-	3	5	3	2	3	1	2
	3% -	-	-	8%	-	11%	2%	2%	1%	4%	-	4%	2%	3%	1%	1%	2%	1%

Absolutes/col percents



Prepared by ComRes

Page 20

Table 16

Q.2 The following questions refer to alcohol consumption, and usage of both illegal drugs (such as marijuana, cocaine or heroin) and legal "highs" (which are intoxicating drugs that are not restricted by law such as M-Cat or poppers). All the answers that you give will remain anonymous, and will not be attributed to you directly. We would appreciate your honest response.

Thinking now about your current usage, approximately how often, if at all, do you use or consume each of the following? Illegal drugs

Base: All respondents with children aged 16 or under

				Usage Af	ter Preg	nancy - II	egal Dru	ıgs (Q5)					Usage Af	ter Pregr	nancy - Le	egal "Hig	hs" (Q5)	
	Total	NET: Incr- eased	Incr- eased a great deal	Incr- eased a fair amount	NET: Decr- eased	Decr- eased a fair amount	Decr- eased a great deal	NET: Made no diff- erence	Made no diff- erence - I never used it before	Made no diff- erence - I cont- inued to use just as much	NET: Incr- eased	Incr- eased a great deal	Incr- eased a fair amount	NET: Decr- eased	Decr- eased a fair amount	Decr- eased a great deal	NET: Made no diff- erence	Made no diff- erence - I never used it before	inued to use just as
Unweighted base	575	17	8	9	62	15	47	450	418	32	11	3	8	37	11	26	476	450	26
Weighted base	546	16	5	11	58	16	42	423	390	33	9	2	7	39	10	28	442	414	28
NET: Ever	50 9%	11 68%	3 54%	8 75%	26 45%	9 59%	16 39%	12 3%	5 1%	7 22%	6 65%	2 100%	4 52%	16 42%	6 60%	10 35%	26 6%	22 5%	4 15%
Every day	6 1%	1 7%	1 10%	1 6%	2 4%	1 4%	2 4%	2 1%	-	2 7%	1 6%	1 22%	-	1 2%	1 6%	-	5 1%	5 1%	-
A few times a week	9 2%	* 2%	-	* 2%	5 8%	3 19%	2 4%	4 1%	-	4 12%	3 28%	2 62%	1 16%	* 1%	* 2%	-	6 1%	2	4 15%
Once a week	12 2%	5 29%	* 5%	4 42%	5 8%	4 27%	* 1%	2 1%	2 *	* 1%	1 7%	* 17%	* 3%	4 10%	3 32%	1 2%	7 2%	7 2%	-
Once a fortnight	4 1%	3 17%	1 14%	2 18%	1 1%	1 4%	-	-	-	-	2 20%	-	2 27%	1 2%	1 7%	-	1 *	1 *	-
Once a month	1 *	1 5%	-	1 7%	* 1%	-	* 1%	-	-	-	-	-	-	1 2%	1 8%	-	*	*	-
Every few months	4 1%	1 5%	1 16%	-	1 2%	-	1 3%	1 *	1 *	* 1%	-	-	-	2 5%	-	2 7%	1 *	1 *	-
Once every six months	3 *	* 3%	* 9%	-	2 4%	-	2 5%	-	-	-	-	-	-	1 2%	-	1 3%	2 *	2 *	-
Once a year	3 1%	-	-	-	3 5%	1 4%	2 6%	-	-	-	-	-	-	3 8%	1 6%	2 8%	-	-	-
Less than once a year	9 2%	-	-	-	7 11%	-	7 16%	2 1%	2 1%	* 1%	* 4%	-	* 6%	4 10%	-	4 14%	4 1%	4 1%	-
Never	481 88%	5 32%	2 46%	3 25%	27 46%	5 31%	22 52%	408 96%	382 98%	26 78%	3 35%	-	3 48%	20 52%	4 40%	16 56%	409 93%	386 93%	24 85%



Page 21

Table 16

Q.2 The following questions refer to alcohol consumption, and usage of both illegal drugs (such as marijuana, cocaine or heroin) and legal "highs" (which are intoxicating drugs that are not restricted by law such as M-Cat or poppers). All the answers that you give will remain anonymous, and will not be attributed to you directly. We would appreciate your honest response.

Thinking now about your current usage, approximately how often, if at all, do you use or consume each of the following? Illegal drugs

Base: All respondents with children aged 16 or under

			Usage /	After Pre	gnancy -	Illegal D	Drugs (Q5	5)				Usage A	fter Pre	gnancy -	Legal "H	lighs" (Q	5)	
									Made									Made
									no									no
								Made	diff-								Made	diff-
								no	erence								no	erence
								diff-	- 1								diff-	- 1
						_		erence	cont-						_		erence	cont-
		Incr-			_	Decr-	NET:	- 1	inued		Incr-			_	Decr-	NET:	- 1	inued
		eased	Incr-		Decr-	eased	Made	never	to use		eased	Incr-		Decr-	eased	Made	never	to use
	NET:	а	eased	NET:	eased	а	no	used	just	NET:	а	eased	NET:	eased	а	no	used	just
	Incr-	great	a fair	Decr-	a fair	great	diff-	it	as	Incr-	great	a fair	Decr-	a fair	great	diff-	it	as
	Total eased	deal	amount	eased	<u>amount</u>	_deal	erence	before	much	eased	_deal_	amount	eased	amount	_deal_	erence	before	<u>much</u>
Weighted base	546 16	5	11	58	16	42	423	390	33	9	2	7	39	10	28	442	414	28
Refused	15 -	-	-	5	2	3	3	3	-	-	-	-	3	-	3	6	6	-
	3% -	-	-	9%	10%	8%	1%	1%	-	-	-	-	7%	-	9%	1%	2%	-

Absolutes/col percents



Table 17

Q.2 The following questions refer to alcohol consumption, and usage of both illegal drugs (such as marijuana, cocaine or heroin) and legal "highs" (which are intoxicating drugs that are not restricted by law such as M-Cat or poppers). All the answers that you give will remain anonymous, and will not be attributed to you directly. We would appreciate your honest response.

Thinking now about your current usage, approximately how often, if at all, do you use or consume each of the following? Legal "highs"

Base: All respondents with children aged 16 or under

		Ge	nder		Age			Social (Grade		Emplo Sec				Region				hildren I ousehol	
	<u>Total</u>	Male	Female	<u>18-34</u>	35-44	45+	AB	<u>C1</u>	C2	DE	Public	Pri- vate	Scot- land	North Eng- land	Mid- lands	London & South East	Wales & South West	Aged under 5	Aged 5-10	Aged 11-16
Unweighted base	575	211	364	221	209	145	208	121	94	152	129	250	46	165	143	145	76	260	259	255
Weighted base	546	215	332	194	218	135	149	137	124	136	137	252	45	151	151	124	74	234	258	252
NET: Ever	45 8%	27 12%	18 6%	28 15%	10 4%	7 5%	15 10%	11 8%	12 10%	7 5%	18 13%	22 9%	4 9%	9 6%	12 8%	19 15%	1 1%	21 9%	17 7%	19 8%
Every day	2 *	2 1%	-	-	-	2 2%	-	-	-	2 2%	2 2%	-	-	-	-	2 2%	-	1 *	-	1 *
A few times a week	4 1%	2 1%	2 1%	3 2%	1 *	-	1 1%	-	3 3%	-	2 1%	2 1%	-	-	1 1%	3 2%	-	1 *	4 2%	2 1%
Once a week	9 2%	6 3%	3 1%	5 3%	1 *	3 2%	2 2%	3 2%	3 3%	-	5 3%	3 1%	-	3 2%	4 3%	2 1%	-	6 2%	1 *	4 1%
Once a fortnight	4 1%	1 *	3 1%	4 2%	-	-	4 2%	-	-	-	1 1%	3 1%	-	1 *	-	2 2%	1 1%	2 1%	3 1%	-
Once a month	5 1%	2 1%	2 1%	3 2%	1 1%	-	5 3%	-	-	-	2 2%	2 1%	-	1 1%	1 1%	2 2%	-	3 1%	4 2%	2 1%
Every few months	2 *	1 1%	1 *	2 1%	-	-	2 1%	-	-	-	1 1%	1 *	-	-	-	2 2%	-	2 1%	-	1 *
Once every six months	3 1%	2 1%	1 *	2 1%	1 *	-	-	1 1%	-	2 2%	1 1%	-	-	-	2 2%	1 *	-	1 *	1 1%	1 *
Once a year	8 1%	6 3%	2 1%	3 1%	5 2%	-	1 1%	4 3%	3 2%	-	3 2%	5 2%	2 4%	3 2%	2 1%	1 1%	-	-	2 1%	8 3%
Less than once a year	9 2%	3 2%	5 2%	6 3%	1 *	2 1%	1 1%	3 2%	3 2%	3 2%	1 1%	7 3%	2 5%	1 1%	1 1%	4 3%	*	6 3%	2 1%	2 1%
Never	485 89%	183 85%	303 91%	157 81%	202 93%	126 94%	131 88%	122 89%	112 90%	121 89%	115 84%	223 89%	38 83%	140 93%	132 87%	103 83%	73 98%	202 87%	231 90%	225 89%
Refused	16 3%	5 3%	10 3%	8 4%	6 3%	2 1%	3 2%	4 3%	1 1%	9 6%	4 3%	6 2%	4 8%	2 1%	7 5%	3 2%	1 1%	10 4%	9 4%	8 3%

Prepared by ComRes

Page 23

Table 18

Q.2 The following questions refer to alcohol consumption, and usage of both illegal drugs (such as marijuana, cocaine or heroin) and legal "highs" (which are intoxicating drugs that are not restricted by law such as M-Cat or poppers). All the answers that you give will remain anonymous, and will not be attributed to you directly. We would appreciate your honest response.

Thinking now about your current usage, approximately how often, if at all, do you use or consume each of the following? Legal "highs"

Base: All respondents with children aged 16 or under

			ently Us ohol (Q			rently Us I Drugs (ently Us "Highs"			ed to Use ohol (Q3			ed to Us I Drugs			o Use - ghs" (Q3	
	<u>Total</u>	Weekly	Ever	Never	Weekly	Ever	Never	Weekly	Ever	Never	Weekly	Ever	Never	Weekly	Ever	Never	Weekly	Ever	Never
Unweighted base	575	313	470	100	23	48	511	14	41	519	327	433	138	39	84	466	15	47	502
Weighted base	546	310	454	88	26	50	481	15	45	485	314	410	132	39	80	443	12	46	473
NET: Ever	45 8%	37 12%	43 10%	1 2%	15 58%	30 59%	14 3%	15 100%	45 100%	-	35 11%	43 10%	2 2%	11 29%	28 35%	17 4%	11 91%	34 75%	11 2%
Every day	2 *	1 *	1 *	1 1%	-	-	2 *	2 14%	2 5%	-	2 1%	2 1%	-	-	-	2 *	1 10%	1 3%	1 *
A few times a week	4 1%	4 1%	4 1%	-	1 4%	4 8%	-	4 27%	4 9%	-	4 1%	4 1%	-	2 5%	4 5%	-	4 35%	4 9%	-
Once a week	9 2%	7 2%	8 2%	1 1%	7 25%	7 15%	2 *	9 59%	9 20%	-	6 2%	8 2%	1 *	5 14%	5 7%	3 1%	2 20%	7 15%	2 *
Once a fortnight	4 1%	3 1%	4 1%	-	1 5%	2 4%	2 *	-	4 8%	-	2 1%	4 1%	-	-	2 2%	2 *	1 6%	4 8%	-
Once a month	5 1%	3 1%	5 1%	-	2 9%	3 6%	2 *	-	5 10%	-	2 1%	5 1%	-	-	3 4%	2 *	2 21%	3 7%	1 *
Every few months	2 *	1 *	2 *	-	-	2 4%	-	-	2 4%	-	-	1 *	1 1%	-	1 1%	1 *	-	-	2 *
Once every six months	3 1%	2 1%	3 1%	-	1 6%	3 6%	-	-	3 7%	-	2 1%	2 1%	1 *	1 4%	2 3%	1 *	-	2 5%	1 *
Once a year	8 1%	8 3%	8 2%	-	3 10%	5 10%	3 1%	-	8 18%	-	8 3%	8 2%	-	3 7%	5 6%	3 1%	-	4 9%	4 1%
Less than once a year	9 2%	8 2%	9 2%	-	-	4 8%	4 1%	-	9 20%	-	9 3%	9 2%	-	-	5 7%	3 1%	-	9 19%	*
Never	485 89%	264 85%	399 88%	86 98%	11 42%	20 41%	463 96%	-	-	485 100%	270 86%	358 87%	128 97%	25 64%	47 59%	422 95%	1 9%	9 19%	458 97%
Refused	16 3%	9 3%	11 3%	-	-	-	4 1%	-	-	-	8 3%	10 2%	2 1%	3 7%	5 6%	4 1%	-	3 7%	4 1%

ComRes

Table 19

Q.2 The following questions refer to alcohol consumption, and usage of both illegal drugs (such as marijuana, cocaine or heroin) and legal "highs" (which are intoxicating drugs that are not restricted by law such as M-Cat or poppers). All the answers that you give will remain anonymous, and will not be attributed to you directly. We would appreciate your honest response.

Thinking now about your current usage, approximately how often, if at all, do you use or consume each of the following? Legal "highs"

Base: All respondents with children aged 16 or under

				Usage I	During P	regnancy	- Alcoho	ol (Q4)				ι	Jsage Du	ring Pre	gnancy -	Illegal Di	rugs (Q4	l)	
	Total	NET: Incr- eased	Incr- eased a great deal	Incr- eased a fair amount	NET: Decr- eased	Decr- eased a fair amount	Decr- eased a great deal	NET: Made no diff- <u>erence</u>	Made no diff- erence - I never used it <u>before</u>	Made no diff- erence - I cont- inued to use just as much	NET: Incr- eased	Incr- eased a great deal	Incr- eased a fair amount	NET: Decr- eased	Decr- eased a fair amount	Decr- eased a great deal	NET: Made no diff- <u>erence</u>	Made no diff- erence - I never used it <u>before</u>	Made no diff- erence - I cont- inued to use just as much
Unweighted base	575	32	12	20	335	84	251	180	84	96	7	1	6	66	13	53	452	419	33
Weighted base	546	31	13	17	314	77	237	171	75	95	5	1	4	63	16	48	429	396	33
NET: Ever	45 8%	17 55%	10 73%	7 41%	20 7%	11 14%	9 4%	6 4%	1 2%	5 5%	4 77%	1 100%	3 75%	17 28%	9 58%	8 18%	21 5%	16 4%	4 13%
Every day	2 *	2 7%	1 7%	1 7%	-	-	-	-	-	-	-	-	-	-	-	-	2 *	2 1%	-
A few times a week	4 1%	1 3%	1 4%	* 3%	3 1%	3 4%	-	-	-	-	2 52%	1 100%	2 46%	2 3%	1 8%	* 1%	-	-	-
Once a week	9 2%	5 18%	4 26%	2 11%	3 1%	3 3%	-	1 *	1 1%	* *	* 5%	-	* 6%	3 5%	3 21%	-	5 1%	5 1%	-
Once a fortnight	4 1%	2 7%	2 15%	* 1%	1 *	1 1%	-	-	-	-	1 20%	-	1 22%	1 1%	1 4%	-	1 *	1 *	-
Once a month	5 1%	1 2%	-	1 3%	4 1%	1 2%	3 1%	-	-	-	-	-	-	* 1%	-	* 1%	4 1%	4 1%	1 2%
Every few months	2 *	1 3%	-	1 4%	-	-	-	-	-	-	-	-	-	1 1%	1 5%	-	-	-	-
Once every six months	3 1%	-	-	-	1 *	-	1 *	2 1%	1 1%	1 2%	-	-	-	1 1%	-	1 2%	2 *	1 *	1 4%
Once a year	8 1%	2 6%	-	2 11%	6 2%	3 3%	3 1%	-	-	-	-	-	-	7 11%	3 17%	4 9%	1 *	1 *	-
Less than once a year	9 2%	3 9%	3 21%	-	3 1%	*	3 1%	3 2%	-	3 3%	-	-	-	3 5%	* 2%	3 5%	5 1%	3 1%	2 7%
Never	485 89%	13 43%	4 27%	10 55%	283 90%	61 79%	223 94%	163 95%	73 97%	90 94%	1 23%	-	1 25%	41 64%	7 42%	34 72%	401 93%	372 94%	29 87%

Prepared by ComRes



Page 25

Table 19

Q.2 The following questions refer to alcohol consumption, and usage of both illegal drugs (such as marijuana, cocaine or heroin) and legal "highs" (which are intoxicating drugs that are not restricted by law such as M-Cat or poppers). All the answers that you give will remain anonymous, and will not be attributed to you directly. We would appreciate your honest response.

Thinking now about your current usage, approximately how often, if at all, do you use or consume each of the following? Legal "highs"

Base: All respondents with children aged 16 or under

			Usage	During	Pregnand	cy - Alco	hol (Q4)					Usage D	uring Pr	egnancy	- Illegal	Drugs (Q	4)	
									Made									Made
									no									no
								Made	diff-								Made	diff-
								no	erence								no	erence
								diff-	- 1								diff-	- 1
								erence	cont-								erence	cont-
		Incr-			_	Decr-	NET:	- 1	inued		Incr-			_	Decr-	NET:	- 1	inued
		eased			Decr-	eased	Made	never	to use		eased	Incr-		Decr-	eased	Made	never	to use
	NET:		eased	NET:	eased	а	no	used	just	NET:	а	eased	NET:	eased	а	no	used	just
	Incr-	great	a fair	Decr-	a fair	great	diff-	it	as	Incr-	great	a fair	Decr-	a fair	great	diff-	it	as
	Total eased	l deal	<u>amount</u>	eased	amount	deal	erence	before	much	eased	_deal	amount	eased	amount	_deal	erence	before	much
Weighted base	546 31	13	17	314	77	237	171	75	95	5	1	4	63	16	48	429	396	33
Refused	16 1	-	1	10	5	5	2	1	1	-	-	-	5	-	5	8	8	-
	3% 2%	6 -	4%	3%	7%	2%	1%	1%	1%	-	-	-	8%	-	10%	2%	2%	-

Absolutes/col percents

Page 26



Table 20

Q.2 The following questions refer to alcohol consumption, and usage of both illegal drugs (such as marijuana, cocaine or heroin) and legal "highs" (which are intoxicating drugs that are not restricted by law such as M-Cat or poppers). All the answers that you give will remain anonymous, and will not be attributed to you directly. We would appreciate your honest response.

Thinking now about your current usage, approximately how often, if at all, do you use or consume each of the following? Legal "highs"

Base: All respondents with children aged 16 or under

			ι	Isage Du	ring Preg	nancy - L	egal "Hi	ghs" (Q₄	1)				Usage	After Pr	egnancy	- Alcoho	l (Q5)		
	Total	NET: Incr- eased	Incr- eased a great deal	Incr- eased a fair amount	NET: Decr- eased	Decr- eased a fair amount	Decr- eased a great deal	NET: Made no diff- erence	Made no diff- erence - I never used it before	Made no diff- erence - I cont- inued to use just as much	NET: Incr- eased	Incr- eased a great deal	Incr- eased a fair amount	NET: Decr- eased	Decr- eased a fair amount	Decr- eased a great deal	NET: Made no diff- erence	Made no diff- erence - I never used it before	Made no diff- erence - I cont- inued to use just as much
Unweighted base	575	6	2	4	39	11	28	475	442	33	93	17	76	236	106	130	212	82	130
Weighted base	546	3	1	2	37	11	27	449	414	34	94	17	77	217	99	118	196	71	125
NET: Ever	45 8%	3 87%	1 100%	2 78%	22 60%	10 95%	12 46%	17 4%	10 2%	7 19%	17 18%	8 50%	9 12%	16 7%	6 6%	10 9%	11 5%	4 5%	7 6%
Every day	2 *	-	-	-	-	-	-	1 *	1 *	-	1 1%	1 5%	-	1 1%	-	1 1%	-	-	-
A few times a week	4 1%	1 28%	1 38%	* 22%	3 8%	1 12%	2 7%	-	-	-	2 3%	2 14%	-	2 1%	*	1 1%	-	-	-
Once a week	9 2%	1 25%	1 62%	-	2 6%	2 19%	-	6 1%	6 1%	-	5 6%	4 21%	2 2%	2 1%	2 2%	-	2 1%	2 2%	*
Once a fortnight	4 1%	* 7%	-	* 12%	3 7%	3 25%	-	-	-	-	3 3%	1 4%	2 3%	1 *	1 1%	*	-	-	-
Once a month	5 1%	1 27%	-	1 45%	4 10%	2 14%	2 8%	-	-	-	3 3%	1 5%	2 2%	-	-	-	2 1%	2 2%	*
Every few months	2 *	-	-	-	1 2%	-	1 3%	-	-	-	-	-	-	1 *	1 1%	-	-	-	-
Once every six months	3 1%	-	-	-	1 2%	-	1 3%	2 *	1 *	1 4%	-	-	-	1 *	-	1 1%	2 1%	1 1%	1 1%
Once a year	8 1%	-	-	-	4 11%	3 24%	2 6%	4 1%	2 *	2 6%	1 1%	-	1 1%	4 2%	2 2%	2 1%	4 2%	-	4 3%
Less than once a year	9 2%	-	-	-	5 13%	-	5 18%	4 1%	1 *	3 9%	3 3%	-	3 4%	5 2%	-	5 4%	1 1%	-	1 1%
Never	485 89%	* 13%	-	* 22%	12 31%	1 5%	11 41%	425 95%	397 96%	28 81%	73 77%	9 50%	64 83%	196 90%	91 92%	105 89%	183 93%	66 93%	116 93%

Prepared by ComRes



Page 27

Table 20

Q.2 The following questions refer to alcohol consumption, and usage of both illegal drugs (such as marijuana, cocaine or heroin) and legal "highs" (which are intoxicating drugs that are not restricted by law such as M-Cat or poppers). All the answers that you give will remain anonymous, and will not be attributed to you directly. We would appreciate your honest response.

Thinking now about your current usage, approximately how often, if at all, do you use or consume each of the following? Legal "highs"

Base: All respondents with children aged 16 or under

			Usage D	uring Pre	egnancy -	Legal "	Highs" (C	24)				Usag	e After F	Pregnanc	y - Alcoł	nol (Q5)		
									Made									Made
									no									no
								Made	diff-								Made	diff-
								no	erence								no	erence
								diff-	- 1								diff-	- 1
						_		erence	cont-						_		erence	cont-
		Incr-			_	Decr-	NET:	- 1	inued		Incr-			_	Decr-	NET:	- 1	inued
		eased			Decr-	eased	Made	never	to use		eased	Incr-		Decr-	eased	Made	never	to use
	NET		eased	NET:	eased	а	no	used	just	NET:	а	eased	NET:	eased	а	no	used	just
	Incr		a fair	Decr-	a fair	great	diff-	it	as	Incr-	great	a fair	Decr-	a fair	great	diff-	it	as
	Total ease	d deal	amount	eased	<u>amount</u>	deal	erence	before	much	eased	_deal_	amount	eased	amount	_deal_	erence	before	much
Weighted base	546 3	1	2	37	11	27	449	414	34	94	17	77	217	99	118	196	71	125
Refused	16 -	-	-	3	-	3	7	7	-	4	-	4	5	2	2	3	1	2
	3% -	-	-	9%	-	13%	2%	2%	-	4%	-	5%	2%	2%	2%	1%	2%	1%

Absolutes/col percents



Table 21

Q.2 The following questions refer to alcohol consumption, and usage of both illegal drugs (such as marijuana, cocaine or heroin) and legal "highs" (which are intoxicating drugs that are not restricted by law such as M-Cat or poppers). All the answers that you give will remain anonymous, and will not be attributed to you directly. We would appreciate your honest response.

Thinking now about your current usage, approximately how often, if at all, do you use or consume each of the following? Legal "highs"

Base: All respondents with children aged 16 or under

				Usage Af	ter Preg	nancy - II	legal Dru	gs (Q5)					Jsage Af	ter Pregi	nancy - Le	egal "Hig	hs" (Q5)	
	Total	NET: Incr- eased	Incr- eased a great deal	Incr- eased a fair <u>amount</u>	NET: Decr- eased	Decr- eased a fair amount	Decr- eased a great deal	NET: Made no diff- <u>erence</u>	Made no diff- erence - I never used it <u>before</u>	Made no diff- erence - I cont- inued to use just as much	NET: Incr- eased	Incr- eased a great deal	Incr- eased a fair amount	NET: Decr- eased	Decr- eased a fair amount	Decr- eased a great deal	NET: Made no diff- erence	Made no diff- erence - I never used it before	Made no diff- erence - I cont- inued to use just as much
Unweighted base	575	17	8	9	62	15	47	450	418	32	11	3	8	37	11	26	476	450	26
Weighted base	546	16	5	11	58	16	42	423	390	33	9	2	7	39	10	28	442	414	28
NET: Ever	45 8%	9 57%	2 31%	7 69%	16 28%	7 43%	10 23%	18 4%	13 3%	5 15%	7 80%	2 100%	5 73%	26 67%	9 91%	17 59%	10 2%	6 1%	4 15%
Every day	2 *	-	-	-	-	-	-	2 1%	2 1%	-	-	-	-	1 3%	-	1 4%	1 *	1 *	-
A few times a week	4 1%	2 15%	1 10%	2 18%	2 3%	-	2 4%	-	-	-	2 26%	1 22%	2 27%	1 3%	-	1 4%	*	*	-
Once a week	9 2%	4 28%	1 16%	4 34%	1 2%	1 7%	-	3 1%	3 1%	-	1 14%	-	1 18%	6 15%	5 47%	1 3%	2 *	2 *	-
Once a fortnight	4 1%	1 8%	* 5%	1 10%	1 1%	1 4%	-	1 *	1 *	-	1 7%	* 17%	* 3%	3 7%	2 20%	1 2%	-	-	-
Once a month	5 1%	-	-	-	3 5%	2 15%	* 1%	2 *	1 *	1 2%	3 34%	2 62%	2 24%	1 1%	-	1 2%	1 *	1 *	-
Every few months	2 *	1 5%	-	1 7%	-	-	-	-	-	-	-	-	-	1 2%	1 8%	-	-	-	-
Once every six months	3 1%	-	-	-	1 1%	-	1 2%	2 *	1 *	1 5%	-	-	-	1 2%	-	1 3%	2 *	1 *	1 5%
Once a year	8 1%	-	-	-	4 7%	3 16%	2 4%	4 1%	1 *	3 8%	-	-	-	5 14%	2 16%	4 13%	3 1%	-	3 9%
Less than once a year	9 2%	-	-	-	5 9%	-	5 12%	3 1%	3 1%	* 1%	-	-	-	8 20%	-	8 27%	1 *	1 *	-
Never	485 89%	7 43%	4 69%	3 31%	38 66%	8 52%	30 71%	398 94%	370 95%	28 85%	2 20%	-	2 27%	10 26%	1 9%	9 32%	426 97%	403 97%	24 85%

Prepared by ComRes



Page 29

Table 21

Q.2 The following questions refer to alcohol consumption, and usage of both illegal drugs (such as marijuana, cocaine or heroin) and legal "highs" (which are intoxicating drugs that are not restricted by law such as M-Cat or poppers). All the answers that you give will remain anonymous, and will not be attributed to you directly. We would appreciate your honest response.

Thinking now about your current usage, approximately how often, if at all, do you use or consume each of the following? Legal "highs"

Base: All respondents with children aged 16 or under

			Usage /	After Pre	gnancy -	Illegal D	Drugs (Q5	i)				Usage A	fter Pre	gnancy -	Legal "⊦	lighs" (Q	5)	
									Made									Made
									no									no
								Made	diff-								Made	diff-
								no	erence								no	erence
								diff-	- 1								diff-	- 1
						_		erence	cont-						_		erence	cont-
		Incr-			-	Decr-	NET:	- 1	inued		Incr-			-	Decr-	NET:	- 1	inued
		eased	Incr-		Decr-	eased	Made	never	to use		eased	Incr-		Decr-	eased	Made	never	to use
	NET:		eased	NET:	eased	а	no	used	just	NET:	а	eased	NET:	eased	а	no	used	just
	Incr-	great	a fair	Decr-	a fair	great	diff-	it	as	Incr-	great	a fair	Decr-	a fair	great	diff-	it i	as
	Total eased	deal	amount	eased	<u>amount</u>	_deal_	erence	before	much	eased	_deal_	amount	eased	amount	_deal_	erence	before	<u>much</u>
Weighted base	546 16	5	11	58	16	42	423	390	33	9	2	7	39	10	28	442	414	28
Refused	16 -	-	-	3	1	3	7	7	-	-	-	-	3	-	3	5	5	-
	3% -	-	-	6%	5%	6%	2%	2%	-	-	-	-	7%	-	9%	1%	1%	-

ComRes

Page 30

Absolutes/col percents

Absolutes/col percents

Page 31

Table 22

Q.3 Before you were expecting your first child, approximately how often, if at all, did you use or consume each of the following?

Summary

Base: All respondents with children aged 16 or under

	Alcohol	Illegal drugs	Legal "highs"
Unweighted base	575	575	575
Weighted base	546	546	546
NET: Ever	410	80	46
	75%	15%	8%
Every day	51	17	5
	9%	3%	1%
A few times a week	186	12	1
	34%	2%	*
Once a week	77	10	6
	14%	2%	1%
Once a fortnight	30	2	2
	5%	*	*
Once a month	22	10	10
	4%	2%	2%
Every few months	23	14	6
	4%	3%	1%
Once every six months	10	5	5
	2%	1%	1%
Once a year	7	1	1
	1%	*	*
Less than once a year	6	10	10
	1%	2%	2%
Never	132	443	473
	24%	81%	87%
Refused	4	24	27
	1%	4%	5%



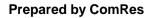
Absolutes/col percents

Table 23

Q.3 Before you were expecting your first child, approximately how often, if at all, did you use or consume each of the following? Alcohol

Base: All respondents with children aged 16 or under

		Ge	nder		Age			Social (Grade		Emplo Sec				Region				hildren l ousehol	
	<u>Total</u>	Male	Female	18-34	35-44	45+	AB	C1	C2	DE	Public	Pri- vate	Scot- land	North Eng- land	Mid- lands	London & South East	Wales & South West	Aged under 5	Aged 5-10	Aged 11-16
Unweighted base	575	211	364	221	209	145	208	121	94	152	129	250	46	165	143	145	76	260	259	255
Weighted base	546	215	332	194	218	135	149	137	124	136	137	252	45	151	151	124	74	234	258	252
NET: Ever	410 75%	175 82%	235 71%	142 73%	160 74%	107 80%	113 76%	108 79%	92 74%	97 71%	109 79%	189 75%	41 91%	119 79%	116 77%	86 69%	48 65%	180 77%	189 73%	189 75%
Every day	51 9%	33 15%	18 5%	14 7%	21 10%	16 12%	13 8%	9 7%	20 16%	9 7%	12 8%	32 13%	5 12%	13 9%	16 10%	13 10%	3 4%	20 8%	25 10%	27 11%
A few times a week	186 34%	86 40%	100 30%	53 27%	82 38%	51 38%	53 36%	51 37%	39 31%	43 32%	52 38%	94 37%	21 47%	62 41%	42 27%	35 28%	26 35%	82 35%	85 33%	93 37%
Once a week	77 14%	33 16%	44 13%	32 16%	24 11%	21 15%	22 14%	21 15%	13 10%	22 16%	28 20%	20 8%	8 18%	19 13%	23 15%	20 16%	6 8%	28 12%	38 15%	34 13%
Once a fortnight	30 5%	8 4%	22 7%	11 6%	15 7%	4 3%	7 5%	11 8%	9 7%	3 2%	6 4%	13 5%	-	7 5%	11 7%	6 5%	6 8%	17 7%	16 6%	13 5%
Once a month	22 4%	5 2%	17 5%	10 5%	7 3%	5 4%	7 4%	4 3%	7 6%	5 3%	5 4%	12 5%	2 4%	7 5%	5 3%	2 2%	6 8%	8 4%	10 4%	6 2%
Every few months	23 4%	6 3%	17 5%	11 6%	7 3%	5 3%	7 5%	3 2%	4 3%	8 6%	2 2%	9 4%	2 4%	6 4%	11 7%	3 2%	1 2%	12 5%	8 3%	10 4%
Once every six months	10 2%	2 1%	7 2%	6 3%	2 1%	2 2%	2 1%	4 3%	-	3 3%	2 2%	5 2%	2 3%	2 2%	4 3%	1 1%	-	6 3%	2 1%	3 1%
Once a year	7 1%	1 1%	5 2%	3 2%	3 1%	1 1%	1 1%	4 3%	1 1%	1 1%	-	3 1%	-	2 1%	3 2%	2 2%	-	4 2%	3 1%	2 1%
Less than once a year	6 1%	*	5 2%	2 1%	-	3 3%	2 1%	2 2%	-	2 1%	2 1%	2 1%	1 2%	1 *	2 1%	3 2%	-	2 1%	3 1%	2 1%
Never	132 24%	38 18%	94 28%	50 26%	57 26%	26 19%	35 23%	27 20%	31 25%	39 29%	27 20%	61 24%	4 9%	32 21%	33 22%	36 29%	26 35%	53 23%	67 26%	60 24%
Refused	4 1%	1 1%	3 1%	2 1%	*	2 1%	1 1%	2 1%	1 1%	*	1 1%	2 1%	-	-	2 1%	2 2%	-	1 *	2 1%	3 1%





Page 32

Table 24

Q.3 Before you were expecting your first child, approximately how often, if at all, did you use or consume each of the following? Alcohol

Base: All respondents with children aged 16 or under

			rently Us ohol (Q2			rently Us I Drugs (Q2)		rently Us "Highs"	(Q2)		ed to Us ohol (Q			ed to Use I Drugs ((Q3)		o Use - ighs" (Q	
	<u>Total</u>	Weekly	Ever	Never	Weekly	Ever	Never	Weekly	Ever	Never	Weekly	Ever	Never	Weekly	Ever	Never	Weekly	Ever	Never
Unweighted base	575	313	470	100	23	48	511	14	41	519	327	433	138	39	84	466	15	47	502
Weighted base	546	310	454	88	26	50	481	15	45	485	314	410	132	39	80	443	12	46	473
NET: Ever	410 75%	274 88%	388 85%	22 25%	24 91%	45 90%	356 74%	15 96%	43 95%	358 74%	314 100%	410 100%	-	34 88%	75 94%	315 71%	12 100%	45 99%	341 72%
Every day	51 9%	45 15%	47 10%	4 4%	8 30%	14 27%	36 8%	6 38%	9 21%	41 8%	51 16%	51 12%	-	10 27%	18 23%	30 7%	2 20%	10 21%	38 8%
A few times a week	186 34%	166 53%	181 40%	5 6%	9 33%	16 32%	165 34%	1 5%	17 39%	163 34%	186 59%	186 45%	-	16 40%	37 47%	143 32%	2 14%	21 46%	156 33%
Once a week	77 14%	45 15%	74 16%	3 4%	4 16%	10 19%	65 14%	5 36%	8 19%	66 14%	77 25%	77 19%	-	4 9%	12 15%	58 13%	4 34%	7 15%	64 13%
Once a fortnight	30 5%	4 1%	29 6%	1 1%	2 7%	2 3%	28 6%	1 5%	3 6%	27 6%	-	30 7%	-	2 4%	3 4%	25 6%	2 15%	4 9%	24 5%
Once a month	22 4%	7 2%	22 5%	-	2 6%	2 4%	19 4%	1 7%	3 7%	18 4%	-	22 5%	-	2 4%	2 3%	17 4%	1 9%	2 4%	17 4%
Every few months	23 4%	2 1%	20 4%	2 3%	-	1 2%	21 4%	1 6%	1 2%	21 4%	-	23 6%	-	1 4%	1 2%	21 5%	1 7%	1 3%	21 4%
Once every six months	10 2%	2 1%	8 2%	2 2%	-	1 2%	9 2%	-	1 2%	9 2%	-	10 2%	-	-	1 1%	9 2%	-	-	10 2%
Once a year	7 1%	2 1%	5 1%	2 2%	-	*	7 1%	-	-	7 1%	-	7 2%	-	-	*	7 1%	-	-	7 1%
Less than once a year	6 1%	*	3 1%	3 3%	-	-	6 1%	-	-	6 1%	-	6 1%	-	-	-	6 1%	-	-	6 1%
Never	132 24%	37 12%	66 15%	66 75%	2 9%	5 10%	125 26%	1 4%	2 5%	128 26%	-	-	132 100%	5 12%	5 6%	127 29%	-	1 1%	132 28%
Refused	4 1%	-	-	-	-	-	-	-	-	-	-	-	-	-	-	-	-	-	-



Table 25

Q.3 Before you were expecting your first child, approximately how often, if at all, did you use or consume each of the following? Alcohol

Base: All respondents with children aged 16 or under

				Usage	During P	regnancy	- Alcoho	ol (Q4)		<u> </u>		ι	Jsage Du	ring Pre	gnancy -	Illegal Dr	ugs (Q4)	
	Total	NET: Incr- eased	Incr- eased a great deal	Incr- eased a fair <u>amount</u>	NET: Decr- eased	Decr- eased a fair amount	Decr- eased a great deal	NET: Made no diff- <u>erence</u>	Made no diff- erence - I never used it <u>before</u>	Made no diff- erence - I cont- inued to use just as much	NET: Incr- eased	Incr- eased a great deal	Incr- eased a fair <u>amount</u>	NET: Decr- eased	Decr- eased a fair <u>amount</u>	Decr- eased a great deal	NET: Made no diff- <u>erence</u>	Made no diff- erence - I never used it <u>before</u>	inued to use just as
Unweighted base	575	32	12	20	335	84	251	180	84	96	7	1	6	66	13	53	452	419	33
Weighted base	546	31	13	17	314	77	237	171	75	95	5	1	4	63	16	48	429	396	33
NET: Ever	410 75%	30 99%	13 97%	17 100%	277 88%	73 96%	204 86%	95 56%	19 25%	76 80%	4 90%	1 100%	4 89%	59 93%	15 96%	44 92%	322 75%	301 76%	21 62%
Every day	51 9%	7 22%	6 46%	1 3%	31 10%	13 17%	19 8%	12 7%	2 2%	11 11%	1 18%	-	1 20%	15 23%	9 58%	6 12%	33 8%	28 7%	5 16%
A few times a week	186 34%	12 38%	6 43%	6 35%	136 43%	32 42%	104 44%	37 22%	5 6%	33 34%	1 26%	1 100%	1 16%	32 51%	4 28%	28 59%	144 34%	136 34%	8 24%
Once a week	77 14%	6 20%	-	6 35%	47 15%	13 17%	33 14%	23 13%	2 3%	20 21%	2 41%	-	2 46%	7 12%	-	7 16%	61 14%	58 15%	3 9%
Once a fortnight	30 5%	* 1%	-	* 1%	21 7%	4 5%	17 7%	4 3%	4 5%	1 1%	* 5%	-	* 6%	2 2%	-	2 3%	23 5%	23 6%	-
Once a month	22 4%	3 9%	-	3 16%	13 4%	4 5%	9 4%	6 3%	2 3%	3 4%	-	-	-	1 2%	1 4%	* 1%	18 4%	15 4%	3 9%
Every few months	23 4%	2 6%	1 7%	1 5%	13 4%	5 7%	8 3%	8 5%	2 3%	6 6%	-	-	-	1 1%	-	1 1%	22 5%	21 5%	1 2%
Once every six months	10 2%	1 3%	-	1 4%	7 2%	1 1%	7 3%	2 1%	1 1%	1 1%	-	-	-	1 1%	1 5%	-	9 2%	9 2%	-
Once a year	7 1%	-	-	-	4 1%	2 2%	2 1%	1 1%	1 2%	* *	-	-	-	-	-	-	5 1%	5 1%	* 1%
Less than once a year	6 1%	-	-	-	4 1%	-	4 2%	2 1%	-	2 2%	-	-	-	-	-	-	6 1%	5 1%	* 1%
Never	132 24%	* 1%	* 3%	-	37 12%	3 4%	34 14%	75 44%	56 74%	19 20%	* 10%	-	* 11%	5 7%	1 4%	4 8%	107 25%	94 24%	12 38%
Refused	4 1%	-	-	-	-	-	-	1 *	1 1%	-	-	-	-	-	-	-	1 *	1 *	-

ComRes

Prepared by ComRes

Table 26

Q.3 Before you were expecting your first child, approximately how often, if at all, did you use or consume each of the following? Alcohol

Base: All respondents with children aged 16 or under

			U	sage Du	ring Preg	nancy - L	.egal "Hi	ghs" (Q4	4)	Mada			Usage	After Pr	egnancy	- Alcoho	l (Q5)		Mart
	Total	NET: Incr- eased	Incr- eased a great deal	Incr- eased a fair <u>amount</u>	NET: Decr- eased	Decr- eased a fair amount	Decr- eased a great deal	NET: Made no diff- erence	Made no diff- erence - I never used it before	Made no diff- erence - I cont- inued to use just as much	NET: Incr- eased	Incr- eased a great deal	Incr- eased a fair <u>amount</u>	NET: Decr- eased	Decr- eased a fair amount	Decr- eased a great deal	NET: Made no diff- erence	Made no diff- erence - I never used it before	Made no diff- erenc - I cont inue to us just as muc
Unweighted base	575	6	2	4	39	11	28	475	442	33	93	17	76	236	106	130	212	82	130
Weighted base	546	3	1	2	37	11	27	449	414	34	94	17	77	217	99	118	196	71	125
NET: Ever	410 75%	3 87%	1 100%	2 78%	35 95%	10 95%	25 95%	340 76%	319 77%	21 61%	79 84%	14 84%	65 85%	191 88%	88 89%	103 88%	125 64%	18 26%	107 85
Every day	51 9%	1 27%	-	1 45%	6 15%	2 19%	3 13%	42 9%	39 9%	3 8%	13 14%	8 49%	5 6%	26 12%	14 15%	12 10%	12 6%	2 3%	9 7
A few times a week	186 34%	1 15%	1 38%	-	17 47%	5 45%	13 47%	155 35%	144 35%	11 32%	45 48%	3 17%	43 55%	89 41%	43 44%	46 39%	51 26%	4 5%	47 38
Once a week	77 14%	* 13%	-	* 22%	5 13%	-	5 19%	64 14%	61 15%	3 8%	9 10%	2 14%	7 9%	36 16%	16 16%	20 17%	28 14%	3 4%	25 20
Once a fortnight	30 5%	* 7%	-	* 12%	3 8%	2 14%	2 6%	22 5%	22 5%	-	2 2%	-	2 3%	13 6%	5 5%	8 6%	9 4%	3 4%	6
Once a month	22 4%	-	-	-	3 8%	2 17%	1 5%	16 4%	13 3%	3 9%	4 4%	-	4 5%	8 4%	3 4%	5 4%	7 4%	1 2%	6
Every few months	23 4%	1 25%	1 62%	-	1 2%	-	1 2%	21 5%	21 5%	1 2%	3 3%	-	3 4%	10 5%	2 2%	8 7%	9 5%	2 3%	e e
Once every six months	10 2%	-	-	-	1 2%	-	1 3%	9 2%	9 2%	-	2 2%	-	2 3%	5 3%	2 2%	4 3%	2 1%	1 1%	
Once a year	7 1%	-	-	-	-	-	-	5 1%	5 1%	-	1 1%	1 4%	-	2 1%	2 2%	-	3 1%	1 2%	
Less than once a year	6 1%	-	-	-	-	-	-	6 1%	5 1%	* 1%	-	-	-	2 1%	*	1 1%	4 2%	2 2%	
Never	132 24%	* 13%	-	* 22%	2 5%	1 5%	1 5%	108 24%	95 23%	13 39%	15 16%	3 16%	12 15%	25 12%	11 11%	14 12%	71 36%	52 73%	18 18
Refused	4 1%	-	-	-	-	-	-	1 *	1 *	-	-	-	-	-	-	-	1 *	1 1%	

Absolutes/col percents

Page 35



Table 27

Q.3 Before you were expecting your first child, approximately how often, if at all, did you use or consume each of the following? Alcohol

Base: All respondents with children aged 16 or under

				Usage At	fter Preg	nancy - II	legal Dru	ıgs (Q5)		<u> </u>			Usage Aft	ter Pregr	nancy - Le	egal "Hig	hs" (Q5))	<u> </u>
	Total	NET: Incr- eased	Incr- eased a great deal	Incr- eased a fair <u>amount</u>	NET: Decr- eased	Decr- eased a fair <u>amount</u>	Decr- eased a great deal	NET: Made no diff- <u>erence</u>	Made no diff- erence - I never used it <u>before</u>	Made no diff- erence - I cont- inued to use just as much	NET: Incr- eased	Incr- eased a great deal	Incr- eased a fair <u>amount</u>	NET: Decr- eased	Decr- eased a fair <u>amount</u>	Decr- eased a great deal	NET: Made no diff- erence	Made no diff- erence - I never used it <u>before</u>	Made no diff- erence - I cont- inued to use just as much
Unweighted base	575	17	8	9	62	15	47	450	418	32	11	3	8	37	11	26	476	450	26
Weighted base	546	16	5	11	58	16	42	423	390	33	9	2	7	39	10	28	442	414	28
NET: Ever	410 75%	14 87%	4 70%	10 96%	53 92%	15 96%	38 90%	319 76%	297 76%	22 68%	7 80%	2 100%	5 73%	36 93%	10 95%	26 93%	338 76%	319 77%	18 66%
Every day	51 9%	5 34%	1 22%	4 39%	14 24%	5 29%	9 21%	29 7%	27 7%	2 6%	* 4%	-	* 6%	8 22%	4 40%	4 15%	39 9%	37 9%	2 8%
A few times a week	186 34%	3 21%	1 10%	3 27%	26 45%	6 40%	20 47%	148 35%	139 36%	9 27%	1 7%	1 22%	* 3%	18 47%	3 33%	15 52%	154 35%	149 36%	5 19%
Once a week	77 14%	3 20%	1 17%	2 22%	7 11%	-	7 16%	63 15%	57 15%	6 18%	2 24%	* 17%	2 27%	4 11%	-	4 15%	66 15%	60 15%	5 20%
Once a fortnight	30 5%	* 2%	* 5%	-	3 5%	2 9%	2 4%	22 5%	20 5%	2 7%	2 19%	2 62%	* 3%	2 6%	1 8%	2 5%	21 5%	19 5%	2 8%
Once a month	22 4%	-	-	-	3 5%	3 17%	* 1%	16 4%	14 4%	2 6%	2 25%	-	2 34%	1 2%	1 7%	-	16 4%	14 3%	2 7%
Every few months	23 4%	1 5%	1 16%	-	1 1%	-	1 1%	21 5%	21 5%	1 2%	-	-	-	1 4%	-	1 5%	21 5%	21 5%	1 2%
Once every six months	10 2%	1 5%	-	1 7%	-	-	-	9 2%	9 2%	-	-	-	-	1 2%	1 8%	-	9 2%	9 2%	-
Once a year	7 1%	-	-	-	-	-	-	5 1%	5 1%	1 3%	-	-	-	-	-	-	5 1%	5 1%	1 2%
Less than once a year	6 1%	-	-	-	-	-	-	6 1%	6 1%	-	-	-	-	-	-	-	6 1%	6 1%	-
Never	132 24%	2 13%	2 30%	* 4%	5 8%	1 4%	4 10%	103 24%	92 24%	11 32%	2 20%	-	2 27%	3 7%	1 5%	2 7%	103 23%	94 23%	10 34%
Refused	4 1%	-	-	-	-	-	-	1 *	1 *	-	-	-	-	-	-	-	1 *	1 *	-

ComRes

Absolutes/col percents

Page 36

Absolutes/col percents

Page 37

Table 28

Q.3 Before you were expecting your first child, approximately how often, if at all, did you use or consume each of the following? Illegal drugs Base: All respondents with children aged 16 or under

		Ge	nder		Age			Social (Grade		Emplo Sec				Region				hildren l ousehol	
	Total	Male	Female	<u>18-34</u>	35-44	45+	AB	<u>C1</u>	C2	DE	Public	Pri- vate	Scot- land	North Eng- land	Mid- lands	London & South East	Wales & South West	Aged under 5	Aged 5-10	Aged 11-16
Unweighted base	575	211	364	221	209	145	208	121	94	152	129	250	46	165	143	145	76	260	259	255
Weighted base	546	215	332	194	218	135	149	137	124	136	137	252	45	151	151	124	74	234	258	252
NET: Ever	80 15%	42 19%	38 12%	42 21%	32 15%	7 5%	18 12%	18 13%	23 18%	21 15%	21 15%	38 15%	12 26%	16 10%	21 14%	20 16%	11 15%	39 17%	42 16%	29 12%
Every day	17 3%	9 4%	8 2%	5 2%	11 5%	1 *	2 1%	*	9 7%	5 4%	1 1%	12 5%	5 10%	1 1%	4 2%	6 5%	1 1%	7 3%	12 5%	7 3%
A few times a week	12 2%	5 2%	7 2%	9 5%	2 1%	1 1%	2 1%	-	5 4%	5 4%	*	6 2%	* 1%	6 4%	4 2%	1 1%	1 1%	5 2%	5 2%	5 2%
Once a week	10 2%	7 3%	3 1%	7 3%	1 1%	2 1%	3 2%	5 4%	-	2 1%	6 4%	1 *	-	1 1%	6 4%	2 2%	* 1%	6 3%	3 1%	4 1%
Once a fortnight	2 *	2 1%	*	2 1%	-	-	1 1%	1 1%	-	-	1 1%	1 1%	-	1 *	1 1%	1 1%	-	1 1%	1 *	-
Once a month	10 2%	7 3%	3 1%	6 3%	3 1%	1 1%	4 3%	2 1%	3 2%	1 1%	6 4%	3 1%	1 1%	2 1%	2 1%	4 3%	2 3%	3 1%	7 3%	4 2%
Every few months	14 3%	6 3%	8 2%	7 3%	7 3%	-	2 1%	7 5%	1 1%	4 3%	7 5%	5 2%	6 14%	4 2%	2 1%	-	2 3%	10 4%	7 3%	2 1%
Once every six months	5 1%	*	4 1%	1 1%	2 1%	1 1%	*	1 1%	1 1%	2 1%	-	3 1%	-	-	1 1%	2 2%	1 1%	1 *	3 1%	3 1%
Once a year	1 *	-	1 *	*	1 *	-	*	-	-	1 1%	-	*	-	*	1 *	-	-	*	1 *	1 *
Less than once a year	10 2%	6 3%	4 1%	6 3%	4 2%	1 *	3 2%	2 1%	3 3%	2 1%	1 1%	7 3%	-	1 1%	2 1%	4 3%	4 5%	6 2%	3 1%	4 2%
Never	443 81%	166 77%	277 84%	146 75%	178 82%	118 88%	122 82%	114 83%	98 79%	109 80%	110 80%	203 81%	30 66%	131 87%	122 80%	101 81%	59 79%	188 80%	202 78%	211 84%
Refused	24 4%	7 3%	17 5%	6 3%	8 4%	10 7%	9 6%	5 4%	3 3%	7 5%	6 4%	10 4%	4 8%	4 3%	8 6%	3 3%	4 6%	7 3%	14 6%	12 5%



Table 29

Q.3 Before you were expecting your first child, approximately how often, if at all, did you use or consume each of the following? Illegal drugs Base: All respondents with children aged 16 or under

	<u>Total</u>		rently Us ohol (Q2 Ever			rently Us I Drugs (Ever			ently Us "Highs" Ever			ed to Us ohol (Q: Ever			ed to Use Drugs Ever			o Use - I ghs" (Q3 Ever	
Unweighted base	575	313	470	100	23	48	511	14	41	519	327	433	138	39	84	466	15	47	502
Weighted base	546	310	454	88	26	50	481	15	45	485	314	410	132	39	80	443	12	46	473
NET: Ever	80 15%	57 18%	73 16%	6 7%	24 93%	44 87%	30 6%	10 63%	28 62%	47 10%	67 21%	75 18%	5 4%	39 100%	80 100%	-	10 88%	34 75%	41 9%
Every day	17 3%	14 4%	16 3%	*	10 37%	11 22%	3 1%	2 12%	2 4%	12 3%	13 4%	14 3%	3 2%	17 43%	17 21%	-	2 15%	3 7%	11 2%
A few times a week	12 2%	6 2%	9 2%	3 3%	6 22%	8 16%	3 1%	1 7%	5 12%	7 1%	8 3%	10 3%	2 2%	12 32%	12 15%	-	1 12%	7 15%	5 1%
Once a week	10 2%	9 3%	9 2%	1 1%	5 18%	5 9%	5 1%	4 29%	4 10%	5 1%	9 3%	10 2%	-	10 25%	10 12%	-	2 15%	6 13%	4 1%
Once a fortnight	2 *	2 1%	2 *	-	1 5%	2 4%	-	-	2 5%	-	2 1%	2 1%	-	-	2 3%	-	1 6%	2 5%	-
Once a month	10 2%	5 2%	10 2%	-	3 11%	6 13%	3 1%	2 15%	6 14%	3 1%	7 2%	10 2%	-	-	10 12%	-	5 40%	6 13%	4 1%
Every few months	14 3%	11 4%	13 3%	1 1%	-	7 14%	5 1%	-	6 12%	6 1%	14 4%	14 3%	-	-	14 17%	-	-	7 16%	7 1%
Once every six months	5 1%	3 1%	5 1%	-	-	* 1%	4 1%	-	1 3%	3 1%	5 1%	5 1%	-	-	5 6%	-	-	2 5%	1 *
Once a year	1 *	*	1 *	-	-	-	1 *	-	-	1 *	1 *	1 *	-	-	1 1%	-	-	-	1 *
Less than once a year	10 2%	7 2%	10 2%	* 1%	-	4 9%	6 1%	-	1 2%	9 2%	9 3%	10 2%	-	-	10 13%	-	-	* 1%	8 2%
Never	443 81%	243 78%	362 80%	81 93%	2 7%	6 11%	436 91%	6 37%	17 37%	422 87%	231 74%	315 77%	127 96%	-	-	443 100%	1 12%	10 22%	430 91%
Refused	24 4%	11 3%	19 4%	1 1%	-	1 2%	15 3%	-	1 2%	16 3%	15 5%	20 5%	-	-	-	-	-	1 3%	2 *

Absolutes/col percents



Prepared by ComRes

Page 38

Table 30

Q.3 Before you were expecting your first child, approximately how often, if at all, did you use or consume each of the following? Illegal drugs Base: All respondents with children aged 16 or under

				Usage	During P	regnancy	- Alcoho	ol (Q4)				ι	Jsage Du	ring Preg	gnancy - I	Illegal Dr	ugs (Q4)	
	Total	NET: Incr- eased	Incr- eased a great deal	Incr- eased a fair <u>amount</u>	NET: Decr- eased	Decr- eased a fair amount	Decr- eased a great deal	NET: Made no diff- <u>erence</u>	Made no diff- erence - I never used it before	Made no diff- erence - I cont- inued to use just as much	NET: Incr- eased	Incr- eased a great deal	Incr- eased a fair amount	NET: Decr- eased	Decr- eased a fair amount	Decr- eased a great deal	NET: Made no diff- <u>erence</u>	Made no diff- erence - I never used it <u>before</u>	inued to use just as
Unweighted base	575	32	12	20	335	84	251	180	84	96	7	1	6	66	13	53	452	419	33
Weighted base	546	31	13	17	314	77	237	171	75	95	5	1	4	63	16	48	429	396	33
NET: Ever	80 15%	9 28%	5 35%	4 23%	56 18%	18 23%	39 16%	14 8%	5 7%	9 9%	4 90%	1 100%	4 89%	59 94%	16 100%	44 92%	16 4%	6 2%	10 29%
Every day	17 3%	1 4%	1 4%	1 3%	15 5%	4 6%	10 4%	1 *	1 1%	-	1 24%	1 100%	1 14%	13 21%	6 37%	7 15%	2 1%	-	2 7%
A few times a week	12 2%	1 4%	* 2%	1 5%	8 2%	4 5%	4 2%	4 2%	2 3%	1 2%	* 5%	-	* 6%	10 15%	3 20%	7 14%	2 1%	1 *	1 4%
Once a week	10 2%	4 14%	3 25%	1 6%	3 1%	-	3 1%	3 1%	-	3 3%	-	-	-	7 12%	3 21%	4 9%	2 1%	1 *	1 4%
Once a fortnight	2 *	1 3%	1 5%	* 1%	1 *	-	1 *	-	-	-	1 20%	-	1 22%	1 1%	-	1 2%	-	-	-
Once a month	10 2%	* 1%	-	* 3%	7 2%	4 5%	4 2%	2 1%	1 1%	1 1%	2 41%	-	2 46%	5 7%	2 13%	3 5%	3 1%	3 1%	-
Every few months	14 3%	-	-	-	11 4%	3 4%	9 4%	2 1%	-	2 2%	-	-	-	11 18%	-	11 24%	2 1%	-	2 7%
Once every six months	5 1%	-	-	-	5 1%	* 1%	4 2%	-	-	-	-	-	-	5 7%	-	5 10%	-	-	-
Once a year	1 *	-	-	-	1 *	-	1 *	-	-	-	-	-	-	1 1%	-	1 2%	*	*	-
Less than once a year	10 2%	1 3%	-	1 4%	6 2%	2 3%	4 2%	4 2%	2 3%	2 2%	-	-	-	7 11%	1 8%	5 11%	4 1%	1 *	2 7%
Never	443 81%	21 68%	9 65%	12 71%	244 78%	57 74%	187 79%	152 89%	68 91%	84 88%	* 10%	-	* 11%	3 4%	-	3 6%	397 93%	373 94%	24 71%
Refused	24 4%	1 4%	-	1 6%	13 4%	2 3%	11 5%	4 2%	2 2%	2 3%	-	-	-	1 2%	-	1 2%	16 4%	16 4%	-

ComRes

Absolutes/col percents

Page 39

Table 31

Q.3 Before you were expecting your first child, approximately how often, if at all, did you use or consume each of the following? Illegal drugs Base: All respondents with children aged 16 or under

			U	Isage Du	ing Preg	nancy - L	egal "Hi	ghs" (Q4	l)				Usage	After Pr	egnancy	- Alcoho	l (Q5)		
	Total	NET: Incr- eased	Incr- eased a great deal	Incr- eased a fair amount	NET: Decr- eased	Decr- eased a fair amount	Decr- eased a great deal	NET: Made no diff- erence	Made no diff- erence - I never used it before	Made no diff- erence - I cont- inued to use just as much	NET: Incr- eased	Incr- eased a great deal	Incr- eased a fair amount	NET: Decr- eased	Decr- eased a fair amount	Decr- eased a great deal	NET: Made no diff- <u>erence</u>	Made no diff- erence - I never used it before	inueo to us just as
Unweighted base	575	6	2	4	39	11	28	475	442	33	93	17	76	236	106	130	212	82	130
Weighted base	546	3	1	2	37	11	27	449	414	34	94	17	77	217	99	118	196	71	125
NET: Ever	80 15%	3 87%	1 100%	2 78%	28 74%	9 80%	19 72%	44 10%	39 9%	5 16%	20 21%	9 51%	11 15%	44 20%	18 19%	26 22%	16 8%	6 8%	10 8
Every day	17 3%	1 15%	1 38%	-	2 6%	2 17%	1 2%	11 2%	11 3%	* 1%	6 6%	1 6%	5 6%	10 5%	7 7%	3 3%	1 *	1 1%	- , -
A few times a week	12 2%	1 25%	1 62%	-	5 13%	3 27%	2 7%	7 2%	5 1%	2 6%	2 2%	1 6%	1 1%	4 2%	* *	4 3%	7 3%	2 3%	5
Once a week	10 2%	-	-	-	3 8%	1 10%	2 7%	6 1%	6 1%	-	5 5%	3 20%	2 2%	2 1%	1 1%	1 1%	3 2%	1 2%	
Once a fortnight	2 *	* 7%	-	* 12%	1 4%	1 6%	1 3%	-	-	-	1 1%	1 4%	1 1%	1 *	-	1 1%	-	-	
Once a month	10 2%	1 40%	-	1 66%	5 12%	2 20%	2 9%	4 1%	3 1%	* 1%	3 4%	3 16%	1 1%	4 2%	3 3%	1 *	3 1%	2 3%	*
Every few months	14 3%	-	-	-	7 19%	-	7 27%	6 1%	6 1%	-	-	-	-	12 6%	4 4%	8 7%	1 1%	-	1 1
Once every six months	5 1%	-	-	-	2 6%	-	2 8%	3 1%	3 1%	-	*	-	* 1%	4 2%	-	4 4%	-	-	
Once a year	1 *	-	-	-	-	-	-	1 *	1 *	-	-	-	-	1 *	*	1 1%	-	-	
Less than once a year	10 2%	-	-	-	2 6%	-	2 9%	8 2%	5 1%	3 8%	2 2%	-	2 3%	6 3%	3 3%	3 3%	2 1%	-	:
Never	443 81%	* 13%	-	* 22%	9 23%	2 20%	7 25%	387 86%	359 87%	29 84%	70 75%	8 49%	62 80%	165 76%	76 77%	89 75%	176 90%	63 89%	11: 90
Refused	24 4%	-	-	-	1 3%	-	1 4%	17 4%	17 4%	-	4 4%	-	4 5%	8 4%	5 5%	3 3%	4 2%	2 3%	



Absolutes/col percents

Table 32

Q.3 Before you were expecting your first child, approximately how often, if at all, did you use or consume each of the following? Illegal drugs Base: All respondents with children aged 16 or under

				Usage Af	fter Preg	nancy - II	legal Dru	ıgs (Q5)				I	Jsage Aft	er Pregr	nancy - Le	egal "Hig	hs" (Q5)		
	Total	NET: Incr- eased	Incr- eased a great deal	Incr- eased a fair amount	NET: Decr- eased	Decr- eased a fair amount	Decr- eased a great deal	NET: Made no diff- <u>erence</u>	Made no diff- erence - I never used it before	Made no diff- erence - I cont- inued to use just as much	NET: Incr- eased	Incr- eased a great deal	Incr- eased a fair amount	NET: Decr- eased	Decr- eased a fair amount	Decr- eased a great deal	NET: Made no diff- <u>erence</u>	Made no diff- erence - I never used it before	inued to use just as
Unweighted base	575	17	8	9	62	15	47	450	418	32	11	3	8	37	11	26	476	450	26
Weighted base	546	16	5	11	58	16	42	423	390	33	9	2	7	39	10	28	442	414	28
NET: Ever	80 15%	14 87%	4 70%	10 96%	53 92%	12 75%	41 98%	11 3%	2 1%	9 27%	6 65%	2 100%	4 52%	26 66%	6 60%	19 68%	43 10%	37 9%	5 19%
Every day	17 3%	4 26%	1 26%	3 26%	10 18%	5 29%	6 13%	2 1%	-	2 7%	1 6%	1 22%	-	4 11%	1 6%	4 13%	9 2%	9 2%	* 2%
A few times a week	12 2%	2 12%	2 30%	* 2%	6 11%	-	6 15%	4 1%	-	4 12%	-	-	-	3 8%	* 2%	3 10%	9 2%	5 1%	4 15%
Once a week	10 2%	3 21%	-	3 32%	5 9%	2 11%	4 8%	1 *	-	1 4%	1 12%	-	1 16%	5 13%	3 32%	2 6%	4 1%	4 1%	-
Once a fortnight	2 *	1 8%	* 5%	1 10%	1 1%	-	1 2%	-	-	-	1 7%	* 17%	* 3%	1 4%	-	1 5%	-	-	-
Once a month	10 2%	2 12%	-	2 18%	7 12%	4 23%	3 7%	1 *	1 *	* 1%	3 36%	2 62%	2 27%	1 3%	1 12%	-	5 1%	5 1%	-
Every few months	14 3%	-	-	-	11 20%	-	11 27%	-	-	-	* 4%	-	* 6%	6 15%	-	6 21%	5 1%	5 1%	-
Once every six months	5 1%	* 3%	* 9%	-	4 7%	-	4 10%	-	-	-	-	-	-	2 5%	-	2 7%	3 1%	3 1%	-
Once a year	1 *	-	-	-	1 1%	-	1 2%	* *	* *	-	-	-	-	-	-	-	1 *	1 *	-
Less than once a year	10 2%	1 5%	-	1 7%	7 13%	2 12%	5 13%	2 1%	1 *	1 3%	-	-	-	2 6%	1 8%	2 6%	8 2%	7 2%	1 3%
Never	443 81%	2 13%	2 30%	* 4%	4 6%	3 18%	1 2%	396 94%	372 95%	24 73%	3 35%	-	3 48%	12 31%	4 37%	8 29%	382 87%	360 87%	23 81%
Refused	24 4%	-	-	-	1 2%	1 7%	-	16 4%	16 4%	-	-	-	-	1 3%	* 4%	1 2%	17 4%	17 4%	-

ComRes

Absolutes/col percents

Table 33

Q.3 Before you were expecting your first child, approximately how often, if at all, did you use or consume each of the following? Legal "highs"

Base: All respondents with children aged 16 or under

		Ge	nder		Age			Social	Grade		Emplo Sec				Region				hildren ouseho	
	Total	Male	Female	<u>18-34</u>	35-44	45+	AB	<u>C1</u>	C2	DE	Public	Pri- vate	Scot- land	North Eng- land	Mid- lands	London & South East	Wales & South West	Aged under 5	Aged 5-10	Aged 11-16
Unweighted base	575	211	364	221	209	145	208	121	94	152	129	250	46	165	143	145	76	260	259	255
Weighted base	546	215	332	194	218	135	149	137	124	136	137	252	45	151	151	124	74	234	258	252
NET: Ever	46 8%	26 12%	20 6%	33 17%	8 4%	5 4%	14 9%	11 8%	12 10%	10 7%	19 14%	20 8%	6 12%	6 4%	13 9%	17 14%	3 4%	28 12%	18 7%	15 6%
Every day	5 1%	3 1%	2 1%	4 2%	1 *	1 1%	3 2%	-	2 2%	-	3 2%	2 1%	-	1 1%	2 2%	2 2%	-	3 1%	4 2%	4 2%
A few times a week	1 *	*	1 *	*	*	*	1 1%	-	-	-	-	1 *	-	*	-	1 1%	-	*	1 *	*
Once a week	6 1%	4 2%	1 *	4 2%	-	1 1%	2 1%	-	2 2%	2 2%	4 3%	*	-	-	1 1%	5 4%	-	2 1%	4 1%	1 *
Once a fortnight	2 *	1 1%	1 *	2 1%	-	1 *	*	1 1%	1 1%	-	2 1%	1 *	1 1%	*	1 1%	1 *	-	2 1%	-	2 1%
Once a month	10 2%	7 3%	3 1%	8 4%	2 1%	-	3 2%	4 3%	3 2%	-	5 4%	5 2%	-	3 2%	3 2%	2 2%	1 1%	5 2%	2 1%	4 2%
Every few months	6 1%	1 1%	4 1%	4 2%	1 *	1 *	3 2%	1 1%	-	2 1%	1 1%	3 1%	-	1 *	2 1%	1 1%	2 3%	5 2%	1 1%	1 *
Once every six months	5 1%	2 1%	3 1%	3 1%	2 1%	-	-	2 2%	3 2%	-	2 2%	3 1%	2 5%	-	-	3 2%	-	5 2%	2 1%	-
Once a year	1 *	1 *	*	*	1 *	-	*	-	-	1 1%	-	*	-	-	*	1 1%	-	*	1 *	1 *
Less than once a year	10 2%	5 2%	5 2%	7 4%	1 1%	1 1%	1 1%	3 2%	2 1%	5 3%	1 1%	6 2%	3 6%	1 1%	4 3%	2 2%	* 1%	6 2%	3 1%	2 1%
Never	473 87%	182 85%	291 88%	154 79%	198 91%	121 90%	128 86%	121 88%	106 85%	118 87%	114 83%	220 88%	35 77%	140 92%	128 84%	104 84%	67 90%	199 85%	222 86%	221 88%
Refused	27 5%	7 3%	21 6%	7 4%	11 5%	8 6%	7 5%	5 4%	6 5%	8 6%	5 4%	11 4%	5 11%	5 3%	10 7%	3 2%	4 6%	7 3%	17 7%	16 6%



Prepared by ComRes

Page 42

Table 34

Q.3 Before you were expecting your first child, approximately how often, if at all, did you use or consume each of the following? Legal "highs"

Base: All respondents with children aged 16 or under

	Tatal	Alc	ently Us	2)	Illega	rently Us I Drugs (Q2)	Legal	rently Us "Highs"		Alc	ed to Use	3)	Illega	d to Us Drugs		<u>"Hi</u>	o Use - I ghs" (Q3	3)
Unweighted base	<u>Total</u> 575	Weekly 313	<u>Ever</u> 470	Never 100	Weekly 23	Ever 48	Never 511	Weekly 14	Ever 41	<u>1Never</u> 519	Weekly 327	<u>Ever</u> 433	Never 138	Weekly 39	Ever 84	466	Weekly 15	Ever 47	Never 502
Weighted base	546	310	454	88	26	50	481	15	45	485	314	410	132	39	80	443	12	46	473
NET: Ever	46 8%	36 11%	44 10%	2 2%	14 53%	24 48%	18 4%	12 82%	34 77%	9 2%	38 12%	45 11%	1 *	17 43%	34 43%	10 2%	12 100%	46 100%	-
Every day	5 1%	3 1%	5 1%	-	3 12%	5 10%	-	4 24%	5 12%	-	2 1%	5 1%	-	4 10%	5 7%	-	5 44%	5 11%	-
A few times a week	1 *	*	1 *	-	1 3%	1 1%	*	1 4%	1 2%	-	1 *	1 *	-	-	1 1%	*	1 7%	1 2%	-
Once a week	6 1%	5 2%	5 1%	*	2 6%	3 7%	2 *	3 22%	5 10%	1 *	6 2%	6 1%	-	1 3%	4 6%	1 *	6 48%	6 12%	-
Once a fortnight	2 *	2 1%	2 *	1 1%	1 2%	1 3%	1 *	1 4%	1 3%	1 *	2 1%	2 *	1 *	1 2%	2 2%	1 *	-	2 5%	-
Once a month	10 2%	9 3%	10 2%	-	6 23%	7 14%	2 1%	3 22%	10 21%	-	9 3%	10 2%	-	6 15%	7 9%	2 1%	-	10 21%	-
Every few months	6 1%	5 1%	5 1%	-	1 3%	1 1%	5 1%	1 5%	2 4%	3 1%	4 1%	6 1%	-	1 2%	3 3%	2 1%	-	6 13%	-
Once every six months	5 1%	5 2%	5 1%	-	-	-	3 1%	-	3 6%	-	5 2%	5 1%	-	-	2 3%	3 1%	-	5 11%	-
Once a year	1 *	*	*	1 1%	-	* 1%	1 *	-	* 1%	1 *	1 *	1 *	-	1 2%	1 1%	-	-	1 2%	-
Less than once a year	10 2%	7 2%	10 2%	-	1 6%	5 10%	4 1%	-	7 17%	3 1%	8 3%	10 2%	-	3 9%	9 11%	*	-	10 22%	-
Never	473 87%	260 84%	388 85%	85 97%	12 47%	25 50%	442 92%	3 18%	11 23%	458 94%	257 82%	341 83%	132 100%	20 51%	41 51%	430 97%	-	-	473 100%
Refused	27 5%	14 5%	22 5%	1 1%	-	1 2%	21 4%	-	-	18 4%	19 6%	23 6%	-	2 6%	5 6%	2 1%	-	-	-

ComRes

Page 43

Table 35

Q.3 Before you were expecting your first child, approximately how often, if at all, did you use or consume each of the following? Legal "highs"

Base: All respondents with children aged 16 or under

				Usage I	During P	regnancy	- Alcoho	ol (Q4)				ι	Jsage Du	ring Preo	gnancy -	llegal Dr	ugs (Q4	.)	
	Total	NET: Incr- eased	Incr- eased a great deal	Incr- eased a fair amount	NET: Decr- eased	Decr- eased a fair amount	Decr- eased a great deal	NET: Made no diff- erence	Made no diff- erence - I never used it <u>before</u>	Made no diff- erence - I cont- inued to use just as much	NET: Incr- eased	Incr- eased a great deal	Incr- eased a fair amount	NET: Decr- eased	Decr- eased a fair amount	Decr- eased a great deal	NET: Made no diff- <u>erence</u>	Made no diff- erence - I never used it before	Made no diff- erence - I cont- inued to use just as much
Unweighted base	575	32	12	20	335	84	251	180	84	96	7	1	6	66	13	53	452	419	33
Weighted base	546	31	13	17	314	77	237	171	75	95	5	1	4	63	16	48	429	396	33
NET: Ever	46 8%	14 45%	9 66%	5 28%	25 8%	12 16%	13 5%	6 4%	1 1%	6 6%	4 90%	1 100%	4 89%	22 34%	8 50%	14 29%	18 4%	13 3%	4 13%
Every day	5 1%	2 8%	1 4%	2 11%	3 1%	1 2%	2 1%	-	-	-	1 11%	1 100%	-	1 2%	1 8%	-	3 1%	3 1%	-
A few times a week	1 *	1 2%	-	1 4%	-	-	-	* *	-	* *	* 5%	-	* 6%	* 1%	-	* 1%	*	* *	-
Once a week	6 1%	1 5%	* 2%	1 7%	4 1%	3 4%	1 *	-	-	-	2 46%	-	2 52%	1 2%	-	1 2%	2 *	2 1%	-
Once a fortnight	2 *	1 2%	-	1 3%	1 *	-	1 1%	1 *	1 1%	-	1 13%	-	1 14%	1 2%	-	1 3%	1 *	1 *	-
Once a month	10 2%	5 15%	5 35%	-	5 2%	3 4%	2 1%	-	-	-	-	-	-	7 11%	7 43%	1 1%	2 1%	2 1%	-
Every few months	6 1%	1 4%	1 5%	1 3%	5 1%	1 2%	3 1%	-	-	-	1 14%	-	1 16%	2 3%	-	2 4%	2 1%	2 *	1 2%
Once every six months	5 1%	3 9%	3 21%	-	2 1%	2 3%	-	-	-	-	-	-	-	2 4%	-	2 5%	3 1%	3 1%	-
Once a year	1 *	-	-	-	*	* 1%	-	1 *	-	1 1%	-	-	-	1 2%	-	1 2%	-	-	-
Less than once a year	10 2%	-	-	-	5 2%	1 1%	5 2%	5 3%	-	5 5%	-	-	-	5 8%	-	5 10%	4 1%	-	4 12%
Never	473 87%	16 53%	5 34%	12 67%	271 86%	62 80%	209 88%	160 94%	73 97%	87 91%	* 10%	-	* 11%	37 59%	7 46%	30 63%	393 92%	365 92%	28 84%
Refused	27 5%	1 2%	-	1 4%	17 6%	3 3%	15 6%	4 2%	2 2%	2 3%	-	-	-	4 7%	* 3%	4 8%	18 4%	17 4%	1 3%

ComRes

Page 44

Absolutes/col percents

Table 36

Q.3 Before you were expecting your first child, approximately how often, if at all, did you use or consume each of the following? Legal "highs"

Base: All respondents with children aged 16 or under

			U	lsage Dur	ing Preg	inancy - L	egal "Hig	ghs" (Q4	4)				Usage	After Pr	egnancy	- Alcoho	(Q5)		
	Total	NET: Incr- eased	Incr- eased a great deal	Incr- eased a fair amount	NET: Decr- eased	Decr- eased a fair amount	Decr- eased a great deal	NET: Made no diff- <u>erence</u>	Made no diff- erence - I never used it before	Made no diff- erence - I cont- inued to use just as much	NET: Incr- eased	Incr- eased a great deal	Incr- eased a fair amount	NET: Decr- eased	Decr- eased a fair amount	Decr- eased a great deal	NET: Made no diff- <u>erence</u>	Made no diff- erence - I never used it before	Made no diff- erenc - I cont- inued to use just as much
Unweighted base	575	6	2	4	39	11	28	475	442	33	93	17	76	236	106	130	212	82	130
Weighted base	546	3	1	2	37	11	27	449	414	34	94	17	77	217	99	118	196	71	125
NET: Ever	46 8%	3 87%	1 100%	2 78%	31 83%	11 100%	21 77%	10 2%	5 1%	5 14%	16 17%	8 44%	9 12%	19 9%	5 5%	14 12%	10 5%	3 4%	7 6
Every day	5 1%	1 40%	1 100%	-	4 10%	4 36%	-	-	-	-	1 1%	1 3%	1 1%	1 1%	-	1 1%	3 1%	3 4%	-
A few times a week	1 *	1 20%	-	1 34%	*	* 2%	-	-	-	-	*	-	*	*	*	-	*	-	*
Once a week	6 1%	1 27%	-	1 45%	3 8%	* 2%	3 11%	-	-	-	3 4%	3 18%	* 1%	2 1%	-	2 2%	-	-	
Once a fortnight	2 *	-	-	-	2 6%	1 11%	1 4%	-	-	-	1 1%	-	1 1%	1 1%	-	1 1%	1 *	1 1%	-
Once a month	10 2%	-	-	-	6 17%	5 43%	2 6%	3 1%	3 1%	-	5 6%	3 20%	2 3%	1 *	1 1%	-	4 2%	-	4
Every few months	6 1%	-	-	-	5 13%	1 6%	4 16%	1 *	1 *	-	3 3%	1 4%	2 3%	3 1%	1 1%	2 2%	-	-	
Once every six months	5 1%	-	-	-	2 7%	-	2 9%	3 1%	-	3 8%	3 3%	-	3 4%	2 1%	2 2%	-	-	-	
Once a year	1 *	-	-	-	1 3%	-	1 4%	-	-	-	-	-	-	-	-	-	1 1%	-	
_ess than once a year	10 2%	-	-	-	7 18%	-	7 26%	3 1%	1 *	2 6%	-	-	-	8 3%	-	8 6%	2 1%	-	
Never	473 87%	* 13%	-	* 22%	5 14%	:	5 20%	422 94%	393 95%	29 84%	72 76%	9 56%	62 81%	188 87%	91 92%	97 83%	182 92%	66 93%	115 92
Refused	27 5%	-	-	-	1 2%	-	1 3%	17 4%	16 4%	1 2%	6 6%	-	6 7%	10 4%	3 4%	6 5%	4 2%	2 3%	3

Absolutes/col percents

Page 45



Table 37

Q.3 Before you were expecting your first child, approximately how often, if at all, did you use or consume each of the following? Legal "highs"

Base: All respondents with children aged 16 or under

				Usage Af	fter Preg	nancy - II	legal Dru	gs (Q5)		Maria			Usage Aft	er Pregr	nancy - Le	egal "Hig	hs" (Q5)		Mada
	Total	NET: Incr- eased	Incr- eased a great deal	Incr- eased a fair amount	NET: Decr- eased	Decr- eased a fair amount	Decr- eased a great deal	NET: Made no diff- <u>erence</u>	Made no diff- erence - I never used it before	Made no diff- erence - I cont- inued to use just as much	NET: Incr- eased	Incr- eased a great deal	Incr- eased a fair amount	NET: Decr- eased	Decr- eased a fair amount	Decr- eased a great deal	NET: Made no diff- erence	Made no diff- erence - I never used it before	inued to use just as
Unweighted base	575	17	8	9	62	15	47	450	418	32	11	3	8	37	11	26	476	450	26
Weighted base	546	16	5	11	58	16	42	423	390	33	9	2	7	39	10	28	442	414	28
NET: Ever	46 8%	9 58%	2 39%	7 67%	19 33%	5 30%	14 33%	14 3%	10 3%	5 14%	6 67%	2 100%	4 55%	30 78%	9 89%	21 73%	7 2%	2 1%	5 16%
Every day	5 1%	1 9%	1 26%	-	4 7%	3 16%	1 3%	-	-	-	3 33%	2 83%	1 16%	2 5%	-	2 7%	-	-	-
A few times a week	1 *	* 2%	* 5%	-	* 1%	-	* 1%	*	* *	-	* 4%	-	* 6%	-	-	-	*	*	-
Once a week	6 1%	3 16%	-	3 24%	2 3%	1 6%	1 2%	1 *	1 *	-	2 24%	* 17%	2 27%	2 6%	* 2%	2 8%	1 *	1 *	-
Once a fortnight	2 *	1 4%	-	1 6%	1 2%	-	1 3%	1 *	1 *	-	-	-	-	2 6%	1 11%	1 4%	-	-	-
Once a month	10 2%	3 21%	-	3 32%	1 2%	1 8%	-	5 1%	2 1%	3 8%	-	-	-	7 18%	7 68%	-	3 1%	-	3 9%
Every few months	6 1%	1 4%	-	1 6%	2 4%	-	2 5%	3 1%	3 1%	1 2%	-	-	-	6 15%	1 8%	5 17%	-	-	-
Once every six months	5 1%	-	-	-	-	-	-	3 1%	3 1%	-	-	-	-	3 7%	-	3 10%	-	-	-
Once a year	1 *	-	-	-	1 2%	-	1 3%	-	-	-	* 4%	-	* 6%	1 2%	-	1 3%	-	-	-
Less than once a year	10 2%	* 3%	* 9%	-	7 12%	-	7 17%	1 *	-	1 5%	-	-	-	7 18%	-	7 24%	3 1%	1 *	2 7%
Never	473 87%	4 28%	3 61%	1 12%	37 64%	11 67%	26 63%	390 92%	363 93%	28 83%	3 33%	-	3 45%	8 21%	1 8%	8 27%	418 95%	395 96%	23 81%
Refused	27 5%	2 14%	-	2 21%	2 3%	* 2%	2 4%	18 4%	17 4%	1 3%	-	-	-	* 1%	* 4%	-	17 4%	16 4%	1 3%

ComRes

Prepared by ComRes

Page 46

Table 38

Q.4 When you or your partner became pregnant with your first child, did your consumption or use of each of the following increase or decrease? Summary

Base: All respondents with children aged 16 or under

	Alcohol	Illegal drugs	Legal "highs"
Unweighted base	575	575	575
Weighted base	546	546	546
NET: Increased	31	5	3
	6%	1%	1%
Increased a great deal	13	1	1
	2%	*	*
Increased a fair amount	17	4	2
	3%	1%	*
NET: Decreased	314	63	37
	57%	12%	7%
Decreased a fair amount	77	16	11
	14%	3%	2%
Decreased a great deal	237	48	27
	43%	9%	5%
NET: Made no difference	171	429	449
	31%	79%	82%
Made no difference - I	75	396	414
never used it before	14%	72%	76%
Made no difference - I continued to use just as much	95 17%	33 6%	34 6%
Don't know	31	50	57
	6%	9%	10%



Page 47

Absolutes/col percents

Table 39

Q.4 When you or your partner became pregnant with your first child, did your consumption or use of each of the following increase or decrease? Alcohol

Base: All respondents with children aged 16 or under

		Ge	nder		Age			Social	Grade		Emplo Sec				Region				hildren I ousehol	
	<u>Total</u>	Male	<u>Female</u>	<u>18-34</u>	35-44	45+	AB_	<u>C1</u>	C2	DE	Public	Pri- vate	Scot- land	North Eng- land	Mid- lands	London & South East	Wales & South West	Aged under 5	Aged 5-10	Aged 11-16
Unweighted base	575	211	364	221	209	145	208	121	94	152	129	250	46	165	143	145	76	260	259	255
Weighted base	546	215	332	194	218	135	149	137	124	136	137	252	45	151	151	124	74	234	258	252
NET: Increased	31 6%	14 7%	16 5%	18 9%	7 3%	5 4%	10 6%	10 8%	6 5%	5 4%	11 8%	16 7%	2 4%	8 5%	11 8%	10 8%	-	16 7%	14 6%	13 5%
Increased a great deal	13 2%	7 3%	6 2%	8 4%	4 2%	1 1%	5 3%	4 3%	3 2%	2 1%	5 4%	8 3%	-	1 1%	6 4%	6 5%	-	12 5%	4 2%	1 *
Increased a fair amount	17 3%	7 3%	10 3%	10 5%	3 2%	5 3%	5 3%	6 5%	3 2%	3 2%	6 5%	8 3%	2 4%	6 4%	5 4%	4 3%	-	4 2%	10 4%	12 5%
NET: Decreased	314 57%	92 43%	222 67%	114 59%	131 60%	69 51%	82 55%	74 54%	76 61%	82 60%	87 63%	122 49%	29 63%	87 57%	83 55%	67 54%	49 66%	141 60%	138 53%	138 55%
Decreased a fair amount	77 14%	53 25%	23 7%	25 13%	27 12%	25 18%	27 18%	8 6%	24 19%	19 14%	14 10%	49 20%	4 10%	25 16%	15 10%	22 18%	10 14%	30 13%	33 13%	38 15%
Decreased a great deal	237 43%	39 18%	198 60%	89 46%	104 48%	44 33%	56 37%	66 48%	52 42%	63 46%	72 53%	73 29%	24 53%	62 41%	68 45%	45 36%	38 52%	111 48%	105 41%	100 40%
NET: Made no difference	171 31%	93 43%	78 23%	51 26%	65 30%	54 40%	52 35%	44 32%	35 28%	41 30%	31 22%	97 39%	15 33%	50 33%	45 30%	39 31%	22 30%	64 27%	86 33%	87 34%
Made no difference - I never used it before	75 14%	23 11%	53 16%	32 16%	31 14%	13 10%	19 13%	20 15%	21 17%	15 11%	14 10%	35 14%	3 7%	17 11%	17 12%	24 19%	14 19%	42 18%	37 14%	27 11%
Made no difference - I continued to use just as much	95 17%	70 33%	25 8%	19 10%	35 16%	41 31%	32 22%	24 17%	14 11%	26 19%	17 12%	62 25%	12 26%	33 22%	27 18%	15 12%	8 11%	22 9%	49 19%	60 24%
Don't know	31 6%	15 7%	16 5%	11 6%	14 6%	6 4%	5 4%	9 7%	8 6%	9 6%	9 6%	16 6%	-	8 5%	12 8%	9 7%	3 4%	12 5%	20 8%	14 6%

Prepared by ComRes

Page 48

Table 40

Q.4 When you or your partner became pregnant with your first child, did your consumption or use of each of the following increase or decrease? Alcohol

Base: All respondents with children aged 16 or under

	<u>Total</u>		rently Us cohol (Q: 			ently Us Drugs Ever			ently Us <u>"Highs"</u> Ever			ed to Us ohol (Q Ever			ed to Us Drugs Ever			o Use - ighs" (Q _ <u>Ever</u>	
Unweighted base	575	313	470	100	23	48	511	14	41	519	327	433	138	39	84	466	15	47	502
Weighted base	546	310	454	88	26	50	481	15	45	485	314	410	132	39	80	443	12	46	473
NET: Increased	31 6%	24 8%	28 6%	3 4%	7 27%	9 17%	22 5%	9 57%	17 38%	13 3%	25 8%	30 7%	*	7 17%	9 11%	21 5%	5 39%	14 30%	16 3%
Increased a great deal	13 2%	10 3%	10 2%	3 4%	5 18%	5 9%	9 2%	5 33%	10 22%	4 1%	12 4%	13 3%	*	4 11%	5 6%	9 2%	1 7%	9 19%	5 1%
Increased a fair amount	17 3%	14 4%	17 4%	-	2 9%	4 8%	14 3%	4 24%	7 16%	10 2%	13 4%	17 4%	-	3 7%	4 5%	12 3%	4 33%	5 11%	12 2%
NET: Decreased	314 57%	206 66%	295 65%	18 21%	15 56%	32 63%	273 57%	6 38%	20 46%	283 58%	214 68%	277 67%	37 28%	25 65%	56 71%	244 55%	7 56%	25 55%	271 57%
Decreased a fair amount	77 14%	56 18%	75 17%	1 1%	8 31%	16 31%	57 12%	6 38%	11 24%	61 12%	58 19%	73 18%	3 3%	8 22%	18 22%	57 13%	4 34%	12 27%	62 13%
Decreased a great deal	237 43%	151 49%	220 48%	17 19%	7 25%	16 32%	216 45%	-	9 21%	223 46%	156 50%	204 50%	34 25%	17 44%	39 49%	187 42%	3 21%	13 28%	209 44%
NET: Made no difference	171 31%	74 24%	120 26%	50 57%	4 15%	8 17%	159 33%	1 5%	6 13%	163 33%	72 23%	95 23%	75 57%	7 18%	14 18%	152 34%	* 1%	6 14%	160 34%
Made no difference - I never used it before	75 14%	11 3%	31 7%	44 50%	2 9%	3 6%	71 15%	1 4%	1 3%	73 15%	9 3%	19 5%	56 42%	3 7%	5 7%	68 15%	-	1 1%	73 15%
Made no difference - I continued to use just as much	95 17%	63 20%	89 19%	7 8%	2 7%	6 11%	88 18%	* 1%	5 11%	90 18%	63 20%	76 19%	19 14%	4 10%	9 11%	84 19%	* 1%	6 13%	87 18%
Don't know	31 6%	6 2%	12 3%	16 18%	* 2%	2 3%	26 5%	-	2 3%	26 5%	3 1%	8 2%	20 15%	-	* 1%	26 6%	* 3%	* 1%	26 5%

Absolutes/col percents





Table 41

Q.4 When you or your partner became pregnant with your first child, did your consumption or use of each of the following increase or decrease? Alcohol

Base: All respondents with children aged 16 or under

				Usage	e During	Pregnan	cy - Alco	ohol (Q4)					Usage D	uring Pr	egnancy	- Illegal	Drugs (Q	4)	
	Total	NET: Incr- eased	Incr- eased a great deal	Incr- eased a fair <u>amount</u>	NET: Decr- eased	Decr- eased a fair amount	Decr- eased a great deal	NET: Made no diff- erence	Made no diff- erence - I never used it before	Made no diff- erence - I cont- inued to use just as much	NET: Incr- eased	Incr- eased a great deal	Incr- eased a fair amount	NET: Decr- eased	Decr- eased a fair amount	Decr- eased a great deal	NET: Made no diff- erence	Made no diff- erence - I never used it before	Made no diff- erence - I cont- inued to use just as much
Unweighted base	575	32	12	20	335	84	251	180	84	96	7	1	6	66	13	53	452	419	33
Weighted base	546	31	13	17	314	77	237	171	75	95	5	1	4	63	16	48	429	396	33
NET: Increased	31 6%	31 100%	13 100%	17 100%	-	-	-	-	-	-	3 59%	1 100%	2 54%	7 10%	4 26%	2 5%	17 4%	16 4%	1 4%
Increased a great deal	13 2%	13 43%	13 100%	-	-	-	-	-	-	-	2 41%	1 100%	1 33%	3 5%	3 21%	-	8 2%	8 2%	1 2%
Increased a fair amount	17 3%	17 57%	-	17 100%	-	-	-	-	-	-	1 18%	-	1 20%	3 5%	1 5%	2 5%	9 2%	8 2%	1 2%
NET: Decreased	314 57%	-	-	-	314 100%	77 100%	237 100%	-	-	-	2 41%	-	2 46%	49 78%	10 63%	39 83%	256 60%	247 62%	9 27%
Decreased a fair amount	77 14%	-	-	-	77 24%	77 100%	-	-	-	-	2 41%	-	2 46%	11 18%	6 38%	5 11%	62 14%	57 14%	5 15%
Decreased a great deal	237 43%	-	-	-	237 76%	-	237 100%	-	-	-	-	-	-	38 60%	4 25%	34 71%	194 45%	190 48%	4 12%
NET: Made no difference	171 31%	-	-	-	-	-	-	171 100%	75 100%	95 100%	-	-	-	8 12%	2 11%	6 12%	154 36%	131 33%	23 69%
Made no difference - I never used it before	75 14%	-	-	-	-	-	-	75 44%	75 100%	-	-	-	-	5 7%	1 4%	4 8%	65 15%	65 16%	-
Made no difference - I continued to use just as much	95 17%	-	-	-	-	-	-	95 56%	-	95 100%	-	-	-	3 5%	1 6%	2 4%	88 21%	65 17%	23 69%
Don't know	31 6%	-	-	-	-	-	-	-	-	-	-	-	-	-	-	-	3 1%	3 1%	-

Prepared by ComRes

Page 50

Table 42

Q.4 When you or your partner became pregnant with your first child, did your consumption or use of each of the following increase or decrease? Alcohol

Base: All respondents with children aged 16 or under

				Usage Du	uring Pre	egnancy ·	- Legal "I	Highs" (C	Q4)				Usag	e After I	Pregnanc	y - Alco	hol (Q5)		
	Total	NET: Incr- eased	Incr- eased a great deal	Incr- eased a fair amount	NET: Decr- eased	Decr- eased a fair amount	Decr- eased a great deal	NET: Made no diff- erence	Made no diff- erence - I never used it before	Made no diff- erence - I cont- inued to use just as much	NET: Incr- eased	Incr- eased a great deal	Incr- eased a fair amount	NET: Decr- eased	Decr- eased a fair amount	Decr- eased a great deal	NET: Made no diff- erence	Made no diff- erence - I never used it before	Made no diff- erence - I cont- inued to use just as much
Unweighted base	575	6	2	4	39	11	28	475	442	33	93	17	76	236	106	130	212	82	130
Weighted base	546	3	1	2	37	11	27	449	414	34	94	17	77	217	99	118	196	71	125
NET: Increased	31 6%	2 73%	1 100%	1 55%	5 14%	4 37%	1 5%	17 4%	12 3%	6 16%	18 19%	8 47%	10 14%	8 4%	5 5%	3 3%	4 2%	1 2%	3 2%
Increased a great deal	13 2%	1 28%	1 38%	* 22%	2 6%	2 21%	-	10 2%	7 2%	4 10%	12 13%	8 47%	4 5%	1 1%	-	1 1%	-	-	-
Increased a fair amount	17 3%	2 45%	1 62%	1 34%	3 8%	2 16%	1 5%	7 2%	5 1%	2 6%	6 7%	-	6 8%	6 3%	5 5%	2 1%	4 2%	1 2%	3 2%
NET: Decreased	314 57%	1 27%	-	1 45%	28 76%	6 56%	22 84%	271 60%	264 64%	7 19%	71 75%	8 44%	63 82%	193 89%	87 88%	106 90%	45 23%	6 8%	39 31%
Decreased a fair amount	77 14%	1 27%	-	1 45%	10 26%	5 42%	5 20%	63 14%	61 15%	2 7%	12 13%	3 16%	10 12%	51 23%	38 38%	13 11%	14 7%	-	14 11%
Decreased a great deal	237 43%	-	-	-	18 49%	2 14%	17 63%	207 46%	203 49%	4 13%	58 62%	5 28%	53 69%	142 66%	50 50%	93 79%	32 16%	6 8%	26 20%
NET: Made no difference	171 31%	-	-	-	4 10%	1 7%	3 12%	158 35%	136 33%	22 65%	5 5%	2 9%	3 4%	16 7%	7 7%	9 8%	145 74%	62 87%	83 66%
Made no difference - I never used it before	75 14%	-	-	-	1 2%	1 5%	-	69 15%	67 16%	2 6%	5 5%	2 9%	3 4%	4 2%	1 1%	3 3%	63 32%	60 85%	2 2%
Made no difference - I continued to use just as much	95 17%	-	-	-	3 9%	* 2%	3 12%	89 20%	68 17%	20 59%	-	-	-	12 6%	6 6%	6 5%	82 42%	2 3%	80 64%
Don't know	31 6%	-	-	-	-	-	-	3 1%	3 1%	-	*	-	* 1%	-	-	-	2 1%	2 3%	1 *



Prepared by ComRes

Page 51

Table 43

Q.4 When you or your partner became pregnant with your first child, did your consumption or use of each of the following increase or decrease? Alcohol

Base: All respondents with children aged 16 or under

				Usage /	After Pre	egnancy -	Illegal D	rugs (Q5	5)				Usage A	After Pre	gnancy -	Legal "H	lighs" (Q	5)	
	Total	NET: Incr- eased	Incr- eased a great deal	Incr- eased a fair amount	NET: Decr- eased	Decr- eased a fair amount	Decr- eased a great deal	NET: Made no diff- erence	Made no diff- erence - I never used it before	Made no diff- erence - I cont- inued to use just as much	NET: Incr- eased	Incr- eased a great deal	Incr- eased a fair amount	NET: Decr- eased	Decr- eased a fair amount	Decr- eased a great deal	NET: Made no diff- erence	Made no diff- erence - I never used it before	Made no diff- erence - I cont- inued to use just as much
Unweighted base	575	17	8	9	62	15	47	450	418	32	11	3	8	37	11	26	476	450	26
Weighted base	546	16	5	11	58	16	42	423	390	33	9	2	7	39	10	28	442	414	28
NET: Increased	31 6%	8 49%	2 31%	6 57%	4 6%	3 19%	* 1%	16 4%	15 4%	1 2%	2 25%	1 22%	2 26%	14 37%	6 61%	8 28%	11 2%	11 3%	-
Increased a great deal	13 2%	5 33%	1 10%	5 44%	-	-	-	8 2%	8 2%	-	1 10%	1 22%	* 6%	8 22%	5 47%	3 12%	3 1%	3 1%	-
Increased a fair amount	17 3%	2 16%	1 21%	1 13%	4 6%	3 19%	* 1%	8 2%	8 2%	1 2%	1 14%	-	1 19%	6 15%	1 13%	5 16%	7 2%	7 2%	-
NET: Decreased	314 57%	6 39%	2 40%	4 39%	44 77%	10 60%	35 83%	252 60%	237 61%	15 45%	6 69%	2 62%	5 72%	21 54%	4 34%	17 61%	268 61%	256 62%	13 45%
Decreased a fair amount	77 14%	3 18%	1 17%	2 18%	8 14%	3 18%	5 12%	63 15%	53 14%	9 28%	2 24%	-	2 33%	3 9%	1 14%	2 7%	66 15%	59 14%	7 26%
Decreased a great deal	237 43%	3 21%	1 22%	2 21%	36 63%	7 42%	29 71%	190 45%	184 47%	6 17%	4 45%	2 62%	3 39%	17 45%	2 20%	15 54%	203 46%	197 48%	6 20%
NET: Made no difference	171 31%	2 10%	2 30%	-	10 17%	3 20%	7 16%	150 36%	133 34%	17 52%	* 2%	-	* 3%	4 9%	1 5%	3 11%	159 36%	144 35%	15 53%
Made no difference - I never used it before	75 14%	2 10%	2 30%	-	5 8%	3 17%	2 5%	64 15%	63 16%	1 3%	-	-	-	1 1%	1 5%	-	70 16%	70 17%	-
Made no difference - I continued to use just as much	95 17%	-	-	-	5 9%	1 4%	5 11%	86 20%	70 18%	16 49%	* 2%	-	* 3%	3 8%	-	3 11%	89 20%	74 18%	15 53%
Don't know	31 6%	* 3%	-	* 4%	-	-	-	4 1%	4 1%	1 2%	* 4%	* 17%	-	-	-	-	4 1%	4 1%	1 2%

Prepared by ComRes

Page 52

Table 44

Q.4 When you or your partner became pregnant with your first child, did your consumption or use of each of the following increase or decrease? Illegal drugs

Base: All respondents with children aged 16 or under

		Ge	nder		Age			Social (Grade		Emplo Sec				Region				hildren I ousehol	
	Total	Male	Female	<u>18-34</u>	35-44	45+	AB	<u>C1</u>	C2	DE	Public	Pri- vate	Scot- land	North Eng- land	Mid- lands	London & South East	Wales & South West	Aged under 5	Aged 5-10	Aged 11-16
Unweighted base	575	211	364	221	209	145	208	121	94	152	129	250	46	165	143	145	76	260	259	255
Weighted base	546	215	332	194	218	135	149	137	124	136	137	252	45	151	151	124	74	234	258	252
NET: Increased	5 1%	3 1%	2 *	3 2%	1 *	1 *	2 1%	-	2 2%	-	3 2%	1 1%	1 1%	1 *	-	3 3%	-	2 1%	3 1%	1 *
Increased a great deal	1 *	1 *	-	-	1 *	-	1 *	-	-	-	-	1 *	-	-	-	1 *	-	1 *	1 *	1 *
Increased a fair amount	4 1%	3 1%	2 *	3 2%	*	1 *	2 1%	-	2 2%	-	3 2%	1 *	1 1%	1 *	-	3 2%	-	1 *	3 1%	1 *
NET: Decreased	63 12%	28 13%	36 11%	29 15%	30 14%	4 3%	12 8%	19 14%	16 13%	17 12%	15 11%	30 12%	11 23%	13 9%	18 12%	12 9%	10 13%	30 13%	33 13%	25 10%
Decreased a fair amount	16 3%	12 5%	4 1%	10 5%	5 2%	1 1%	3 2%	4 3%	7 6%	2 1%	4 3%	9 4%	* 1%	5 3%	5 3%	4 3%	1 1%	5 2%	7 3%	7 3%
Decreased a great deal	48 9%	16 7%	32 10%	19 10%	25 12%	3 2%	9 6%	15 11%	9 7%	15 11%	10 8%	21 8%	10 22%	8 5%	13 8%	8 6%	9 12%	25 11%	26 10%	18 7%
NET: Made no difference	429 79%	157 73%	272 82%	144 74%	168 77%	116 86%	122 82%	104 76%	94 76%	108 79%	108 79%	193 77%	34 75%	122 81%	117 77%	98 79%	58 78%	181 78%	197 76%	202 80%
Made no difference - I never used it before	396 72%	140 65%	256 77%	133 69%	153 70%	109 81%	112 75%	102 74%	83 67%	99 72%	105 76%	170 68%	30 66%	114 75%	108 71%	91 74%	53 71%	171 73%	177 69%	187 74%
Made no difference - I continued to use just as much	33 6%	17 8%	17 5%	11 5%	15 7%	8 6%	10 7%	3 2%	11 9%	9 7%	4 3%	23 9%	4 9%	8 5%	9 6%	6 5%	5 7%	11 5%	20 8%	15 6%
Don't know	50 9%	27 13%	22 7%	18 9%	18 8%	13 10%	12 8%	14 10%	12 10%	11 8%	12 8%	27 11%	* 1%	15 10%	16 11%	11 9%	6 9%	21 9%	25 10%	24 10%

Prepared by ComRes

Page 53

Table 45

Q.4 When you or your partner became pregnant with your first child, did your consumption or use of each of the following increase or decrease? Illegal drugs

Base: All respondents with children aged 16 or under

	<u>Total</u>		rently Us cohol (Q: _Ever_			ently Us Drugs Ever			ently Us "Highs" Ever			ed to Us ohol (Q: Ever			d to Us Drugs Ever			o Use - ghs" (Q 	
Unweighted base	575	313	470	100	23	48	511	14	41	519	327	433	138	39	84	466	15	47	502
Weighted base	546	310	454	88	26	50	481	15	45	485	314	410	132	39	80	443	12	46	473
NET: Increased	5 1%	4 1%	4 1%	* 1%	2 9%	4 8%	* *	3 17%	4 8%	1 *	4 1%	4 1%	*	1 4%	4 5%	*	3 25%	4 9%	*
Increased a great deal	1 *	1 *	1 *	-	1 2%	1 1%	-	1 3%	1 1%	-	1 *	1 *	-	1 1%	1 1%	-	1 4%	1 1%	-
Increased a fair amount	4 1%	4 1%	4 1%	* 1%	2 7%	4 7%	*	2 14%	3 7%	1 *	3 1%	4 1%	*	1 2%	4 5%	*	2 20%	4 8%	*
NET: Decreased	63 12%	45 15%	57 13%	6 7%	14 54%	27 53%	30 6%	5 33%	17 39%	41 8%	55 17%	59 14%	5 4%	30 79%	59 74%	3 1%	3 23%	22 47%	37 8%
Decreased a fair amount	16 3%	12 4%	15 3%	1 1%	10 40%	14 27%	1 *	5 30%	9 20%	7 1%	13 4%	15 4%	1 1%	12 32%	16 19%	-	1 11%	8 17%	7 2%
Decreased a great deal	48 9%	33 11%	42 9%	5 6%	4 14%	13 26%	28 6%	* 3%	8 19%	34 7%	41 13%	44 11%	4 3%	18 47%	44 55%	3 1%	1 12%	14 30%	30 6%
NET: Made no difference	429 79%	242 78%	364 80%	64 73%	9 36%	17 34%	408 85%	7 44%	21 46%	401 83%	239 76%	322 78%	107 81%	7 18%	16 20%	397 90%	6 49%	18 38%	393 83%
Made no difference - I never used it before	396 72%	222 72%	334 73%	61 70%	5 20%	8 16%	384 80%	7 44%	16 36%	372 77%	222 71%	301 73%	94 71%	2 5%	6 8%	373 84%	6 49%	13 29%	365 77%
Made no difference - I continued to use just as much	33 6%	20 6%	30 7%	3 3%	4 16%	9 18%	24 5%	-	4 10%	29 6%	16 5%	21 5%	12 9%	5 13%	10 12%	24 5%	-	4 10%	28 6%
Don't know	50 9%	19 6%	29 6%	17 19%	* 2%	2 5%	43 9%	1 5%	3 7%	43 9%	16 5%	26 6%	20 15%	-	* 1%	43 10%	* 3%	2 5%	42 9%

ComRes

Page 54

Table 46

Q.4 When you or your partner became pregnant with your first child, did your consumption or use of each of the following increase or decrease? Illegal drugs

Base: All respondents with children aged 16 or under

				Usage	During	Pregnan	cy - Alco	bhol (Q4)					Usage D	ouring Pr	regnancy	- Illegal	Drugs (Q	(4)	
	Total	NET: Incr- eased	Incr- eased a great deal	Incr- eased a fair amount	NET: Decr- eased	Decr- eased a fair amount	Decr- eased a great deal	NET: Made no diff- erence	Made no diff- erence - I never used it before	Made no diff- erence - I cont- inued to use just as much	NET: Incr- eased	Incr- eased a great deal	Incr- eased a fair amount	NET: Decr- eased	Decr- eased a fair amount	Decr- eased a great deal	NET: Made no diff- erence	Made no diff- erence - I never used it before	Made no diff- erence - I cont- inued to use just as much
Unweighted base	575	32	12	20	335	84	251	180	84	96	7	1	6	66	13	53	452	419	33
Weighted base	546	31	13	17	314	77	237	171	75	95	5	1	4	63	16	48	429	396	33
NET: Increased	5 1%	3 9%	2 14%	1 5%	2 1%	2 2%	-	-	-	-	5 100%	1 100%	4 100%	-	-	-	-	-	-
Increased a great deal	1 *	1 2%	1 4%	-	-	-	-	-	-	-	1 11%	1 100%	-	-	-	-	-	-	-
Increased a fair amount	4 1%	2 7%	1 10%	1 5%	2 1%	2 2%	-	-	-	-	4 89%	-	4 100%	-	-	-	-	-	-
NET: Decreased	63 12%	7 21%	3 25%	3 18%	49 16%	11 15%	38 16%	8 4%	5 6%	3 3%	-	-	-	63 100%	16 100%	48 100%	-	-	-
Decreased a fair amount	16 3%	4 13%	3 25%	1 4%	10 3%	6 8%	4 2%	2 1%	1 1%	1 1%	-	-	-	16 25%	16 100%	-	-	-	-
Decreased a great deal	48 9%	2 8%	-	2 14%	39 13%	5 7%	34 14%	6 3%	4 5%	2 2%	-	-	-	48 75%	-	48 100%	-	-	-
NET: Made no difference	429 79%	17 55%	8 61%	9 51%	256 81%	62 81%	194 82%	154 90%	65 87%	88 93%	-	-	-	-	-	-	429 100%	396 100%	33 100%
Made no difference - I never used it before	396 72%	16 51%	8 56%	8 48%	247 79%	57 74%	190 80%	131 77%	65 87%	65 69%	-	-	-	-	-	-	396 92%	396 100%	-
Made no difference - I continued to use just as much	33 6%	1 4%	1 5%	1 3%	9 3%	5 7%	4 2%	23 13%	-	23 24%	-	-	-	-	-	-	33 8%	-	33 100%
Don't know	50 9%	5 15%	-	5 26%	7 2%	2 2%	6 2%	9 6%	5 7%	4 4%	-	-	-	-	-	-	-	-	-



Absolutes/col percents

Table 47

Q.4 When you or your partner became pregnant with your first child, did your consumption or use of each of the following increase or decrease? Illegal drugs

Base: All respondents with children aged 16 or under

				Usage D	uring Pre	egnancy ·	- Legal "	Highs" (C	Q4)				Usag	e After I	Pregnand	y - Alcol	nol (Q5)		
	Total	NET: Incr- eased	Incr- eased a great deal	Incr- eased a fair <u>amount</u>	NET: Decr- eased	Decr- eased a fair amount	Decr- eased a great deal	NET: Made no diff- erence	Made no diff- erence - I never used it before	Made no diff- erence - I cont- inued to use just as much	NET: Incr- eased	Incr- eased a great deal	Incr- eased a fair <u>amount</u>	NET: Decr- eased	Decr- eased a fair <u>amount</u>	Decr- eased a great deal	NET: Made no diff- erence	Made no diff- erence - I never used it before	Made no diff- erence - I cont- inued to use just as much
Unweighted base	575	6	2	4	39	11	28	475	442	33	93	17	76	236	106	130	212	82	130
Weighted base	546	3	1	2	37	11	27	449	414	34	94	17	77	217	99	118	196	71	125
NET: Increased	5 1%	1 36%	1 38%	1 34%	3 9%	1 14%	2 7%	-	-	-	5 5%	4 22%	1 1%	-	-	-	-	-	-
Increased a great deal	1 *	1 15%	1 38%	-	-	-	-	-	-	-	1 1%	1 3%	-	-	-	-	-	-	-
Increased a fair amount	4 1%	1 20%	-	1 34%	3 9%	1 14%	2 7%	-	-	-	4 4%	3 19%	1 1%	-	-	-	-	-	-
NET: Decreased	63 12%	* 13%	-	* 22%	21 55%	5 42%	16 60%	38 8%	33 8%	5 15%	14 15%	4 26%	9 12%	41 19%	18 18%	23 19%	9 5%	3 4%	6 5%
Decreased a fair amount	16 3%	-	-	-	5 14%	5 42%	1 3%	10 2%	10 2%	* 1%	4 4%	3 20%	* 1%	8 4%	6 6%	2 2%	4 2%	1 1%	3 2%
Decreased a great deal	48 9%	* 13%	-	* 22%	15 41%	-	15 57%	28 6%	23 6%	5 14%	10 11%	1 7%	9 11%	33 15%	12 12%	21 18%	5 3%	2 3%	3 3%
NET: Made no difference	429 79%	2 51%	1 62%	1 45%	14 36%	5 44%	9 33%	409 91%	380 92%	29 85%	70 75%	8 49%	62 80%	170 78%	78 79%	92 78%	181 92%	67 93%	115 92%
Made no difference - I never used it before	396 72%	2 51%	1 62%	1 45%	11 28%	5 44%	6 22%	379 84%	375 91%	4 11%	68 72%	8 44%	61 79%	162 75%	74 75%	88 74%	158 81%	65 91%	93 75%
Made no difference - I continued to use just as much	33 6%	-	-	-	3 8%	-	3 11%	30 7%	5 1%	25 74%	2 2%	1 4%	1 2%	8 4%	4 4%	4 3%	23 12%	2 3%	21 17%
Don't know	50 9%	-	-	-	-	-	-	2 *	2 *	-	5 6%	* 3%	5 6%	6 3%	3 3%	3 3%	6 3%	2 3%	4 3%

Prepared by ComRes

Page 56

Table 48

Q.4 When you or your partner became pregnant with your first child, did your consumption or use of each of the following increase or decrease? Illegal drugs

Base: All respondents with children aged 16 or under

				Usage /	After Pre	egnancy -	Illegal D	Drugs (Q5	5)				Usage A	After Pre	gnancy -	Legal "H	lighs" (Q	5)	
	Total	NET: Incr- eased	Incr- eased a great deal	Incr- eased a fair <u>amount</u>	NET: Decr- eased	Decr- eased a fair amount	Decr- eased a great deal	NET: Made no diff- erence	Made no diff- erence - I never used it before	Made no diff- erence - I cont- inued to use just as much	NET: Incr- eased	Incr- eased a great deal	Incr- eased a fair <u>amount</u>	NET: Decr- eased	Decr- eased a fair amount	Decr- eased a great deal	NET: Made no diff- erence	Made no diff- erence - I never used it before	Made no diff- erence - I cont- inued to use just as much
Unweighted base	575	17	8	9	62	15	47	450	418	32	11	3	8	37	11	26	476	450	26
Weighted base	546	16	5	11	58	16	42	423	390	33	9	2	7	39	10	28	442	414	28
NET: Increased	5 1%	5 29%	1 15%	4 36%	-	-	-	-	-	-	3 33%	1 22%	3 37%	1 4%	1 8%	1 2%	-	-	-
Increased a great deal	1 *	1 3%	1 10%	-	-	-	-	-	-	-	1 6%	1 22%	-	-	-	-	-	-	-
Increased a fair amount	4 1%	4 26%	* 5%	4 36%	-	-	-	-	-	-	3 27%	-	3 37%	1 4%	1 8%	1 2%	-	-	-
NET: Decreased	63 12%	8 53%	2 40%	6 60%	49 86%	12 72%	38 91%	3 1%	-	3 9%	* 4%	-	* 6%	24 62%	6 56%	18 64%	33 8%	30 7%	3 11%
Decreased a fair amount	16 3%	4 26%	-	4 39%	8 15%	5 33%	3 8%	3 1%	-	3 9%	-	-	-	6 16%	5 46%	1 4%	10 2%	7 2%	3 9%
Decreased a great deal	48 9%	4 27%	2 40%	2 21%	41 71%	6 40%	35 83%	-	-	-	* 4%	-	* 6%	18 46%	1 9%	17 60%	24 5%	23 6%	* 2%
NET: Made no difference	429 79%	2 15%	2 46%	-	8 14%	4 28%	4 9%	412 98%	383 98%	30 89%	5 58%	2 62%	4 57%	13 32%	3 29%	10 33%	401 91%	377 91%	24 87%
Made no difference - I never used it before	396 72%	2 15%	2 46%	-	4 8%	4 28%	-	386 91%	376 96%	10 31%	5 58%	2 62%	4 57%	10 25%	3 29%	7 23%	374 85%	365 88%	9 33%
Made no difference - I continued to use just as much	33 6%	-	-	-	4 6%	-	4 9%	26 6%	7 2%	19 59%	-	-	-	3 7%	-	3 10%	27 6%	12 3%	15 54%
Don't know	50 9%	* 3%	-	* 4%	-	-	-	7 2%	7 2%	1 2%	* 4%	* 17%	-	1 2%	1 8%	-	7 2%	7 2%	1 2%

ComRes

Page 57

Table 49

Q.4 When you or your partner became pregnant with your first child, did your consumption or use of each of the following increase or decrease? Legal "highs"

Base: All respondents with children aged 16 or under

		Ge	nder		Age			Social	Grade		Emplo Sec				Region				hildren I ousehol	
	Total	Male	Female	<u>18-34</u>	35-44	45+	AB	<u>C1</u>	C2	DE	Public	Pri- vate	Scot- land	North Eng- land	Mid- lands	London & South East	Wales & South West	Aged under 5	Aged 5-10	Aged 11-16
Unweighted base	575	211	364	221	209	145	208	121	94	152	129	250	46	165	143	145	76	260	259	255
Weighted base	546	215	332	194	218	135	149	137	124	136	137	252	45	151	151	124	74	234	258	252
NET: Increased	3 1%	1 1%	2 1%	2 1%	1 1%	-	3 2%	-	1 1%	-	1 1%	1 *	-	1 1%	1 1%	2 1%	-	2 1%	3 1%	1 *
Increased a great deal	1 *	1 *	1 *	1 *	1 *	-	1 *	-	1 1%	-	-	1 *	-	1 1%	-	1 *	-	1 *	1 1%	1 *
Increased a fair amount	2 *	1 *	1 *	1 1%	1 *	-	2 1%	-	-	-	1 1%	1 *	-	-	1 1%	1 1%	-	2 1%	2 1%	-
NET: Decreased	37 7%	16 7%	22 6%	25 13%	8 4%	4 3%	13 9%	8 6%	8 7%	8 6%	16 12%	16 6%	6 14%	9 6%	7 5%	11 9%	4 6%	20 8%	18 7%	15 6%
Decreased a fair amount	11 2%	7 3%	4 1%	9 5%	-	2 1%	6 4%	-	5 4%	-	4 3%	7 3%	1 1%	3 2%	2 2%	4 3%	1 1%	5 2%	5 2%	8 3%
Decreased a great deal	27 5%	9 4%	17 5%	16 8%	8 4%	2 2%	7 5%	8 6%	3 3%	8 6%	12 9%	10 4%	6 12%	5 3%	5 3%	7 6%	4 5%	14 6%	13 5%	7 3%
NET: Made no difference	449 82%	168 78%	281 85%	146 75%	189 87%	115 85%	122 82%	113 82%	101 81%	113 83%	107 78%	206 82%	37 81%	126 83%	124 82%	98 79%	63 85%	190 81%	209 81%	207 82%
Made no difference - I never used it before	414 76%	155 72%	260 78%	137 71%	170 78%	108 80%	112 75%	109 79%	89 71%	105 77%	104 76%	181 72%	35 77%	118 78%	113 75%	89 72%	59 79%	178 76%	187 72%	191 76%
Made no difference - I continued to use just as much	34 6%	13 6%	21 6%	9 5%	18 8%	7 5%	10 7%	4 3%	12 10%	8 6%	3 2%	25 10%	2 4%	8 5%	11 7%	9 7%	4 6%	12 5%	22 9%	16 6%
Don't know	57 10%	29 14%	27 8%	21 11%	20 9%	16 12%	11 8%	16 11%	14 11%	16 12%	13 10%	28 11%	2 5%	16 10%	19 12%	13 11%	7 9%	22 9%	28 11%	29 12%

Table 50

Q.4 When you or your partner became pregnant with your first child, did your consumption or use of each of the following increase or decrease? Legal "highs"

Base: All respondents with children aged 16 or under

	Total		rently Us ohol (Q Ever			ently Us Drugs Ever			ently Us "Highs" Ever			ed to Us ohol (Q: Ever			ed to Us Drugs Ever			o Use - ghs" (Q 	
Unweighted base	575	313	470	100	23	48	511	14	41	519	327	433	138	39	84	466	15	47	502
Weighted base	546	310	454	88	26	50	481	15	45	485	314	410	132	39	80	443	12	46	473
NET: Increased	3 1%	2 1%	3 1%	* 1%	2 8%	3 6%	*	2 12%	3 7%	*	2 1%	3 1%	*	1 4%	3 4%	* *	3 25%	3 6%	*
Increased a great deal	1 *	1 *	1 *	-	1 2%	1 3%	-	1 9%	1 3%	-	1 *	1 *	-	1 4%	1 2%	-	1 12%	1 3%	-
Increased a fair amount	2 *	1 *	2 *	* 1%	2 6%	2 3%	*	* 3%	2 4%	*	1 *	2 *	*	-	2 2%	*	2 14%	2 3%	*
NET: Decreased	37 7%	27 9%	34 7%	3 3%	7 25%	18 35%	17 3%	5 34%	22 50%	12 2%	28 9%	35 9%	2 1%	10 26%	28 35%	9 2%	7 61%	31 68%	5 1%
Decreased a fair amount	11 2%	8 3%	10 2%	1 1%	7 25%	9 17%	2 *	3 22%	10 23%	1 *	7 2%	10 2%	1 *	6 15%	9 11%	2 *	4 36%	11 23%	-
Decreased a great deal	27 5%	19 6%	24 5%	2 3%	-	9 18%	15 3%	2 12%	12 27%	11 2%	21 7%	25 6%	1 1%	4 11%	19 24%	7 1%	3 24%	21 45%	5 1%
NET: Made no difference	449 82%	257 83%	381 84%	67 76%	17 65%	27 54%	413 86%	7 46%	17 37%	425 87%	261 83%	340 83%	108 82%	23 60%	44 56%	387 88%	-	10 21%	422 89%
Made no difference - I never used it before	414 76%	238 77%	351 77%	63 72%	16 59%	24 48%	382 79%	7 46%	10 22%	397 82%	244 78%	319 78%	95 72%	21 54%	39 49%	359 81%	-	5 11%	393 83%
Made no difference - I continued to use just as much	34 6%	19 6%	30 7%	4 4%	1 6%	3 5%	31 6%	-	7 15%	28 6%	17 5%	21 5%	13 10%	2 6%	5 7%	29 6%	-	5 10%	29 6%
Don't know	57 10%	25 8%	36 8%	17 20%	* 2%	2 5%	50 10%	1 8%	3 7%	49 10%	23 7%	32 8%	22 16%	4 10%	5 6%	46 10%	2 14%	2 5%	45 10%

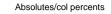




Table 51

Q.4 When you or your partner became pregnant with your first child, did your consumption or use of each of the following increase or decrease? Legal "highs"

Base: All respondents with children aged 16 or under

				Usage	e During	Pregnan	cy - Alco	bhol (Q4)					Usage D	uring Pr	egnancy	- Illegal	Drugs (C	(4)	
	Total	NET: Incr- eased	Incr- eased a great deal	Incr- eased a fair amount	NET: Decr- eased	Decr- eased a fair amount	Decr- eased a great deal	NET: Made no diff- erence	Made no diff- erence - I never used it before	Made no diff- erence - I cont- inued to use just as much	NET: Incr- eased	Incr- eased a great deal	Incr- eased a fair amount	NET: Decr- eased	Decr- eased a fair amount	Decr- eased a great deal	NET: Made no diff- erence	Made no diff- erence - I never used it before	Made no diff- erence - I cont- inued to use just as much
Unweighted base	575	32	12	20	335	84	251	180	84	96	7	1	6	66	13	53	452	419	33
Weighted base	546	31	13	17	314	77	237	171	75	95	5	1	4	63	16	48	429	396	33
NET: Increased	3 1%	2 8%	1 7%	2 9%	1 *	1 1%	-	-	-	-	1 26%	1 100%	1 17%	* 1%	-	* 1%	2 *	2 *	-
Increased a great deal	1 *	1 4%	1 4%	1 5%	-	-	-	-	-	-	1 11%	1 100%	-	-	-	-	1 *	1 *	-
Increased a fair amount	2 *	1 4%	* 3%	1 4%	1 *	1 1%	-	-	-	-	1 15%	-	1 17%	* 1%	-	* 1%	1 *	1 *	-
NET: Decreased	37 7%	5 17%	2 17%	3 17%	28 9%	10 13%	18 8%	4 2%	1 1%	3 3%	3 74%	-	3 83%	21 33%	5 34%	15 32%	14 3%	11 3%	3 9%
Decreased a fair amount	11 2%	4 13%	2 17%	2 10%	6 2%	5 6%	2 1%	1 *	1 1%	*	1 33%	-	1 37%	5 7%	5 29%	-	5 1%	5 1%	-
Decreased a great deal	27 5%	1 4%	-	1 8%	22 7%	5 7%	17 7%	3 2%	-	3 3%	2 41%	-	2 46%	16 25%	1 5%	15 32%	9 2%	6 1%	3 9%
NET: Made no difference	449 82%	17 56%	10 76%	7 41%	271 86%	63 82%	207 87%	158 93%	69 92%	89 93%	-	-	-	38 60%	10 66%	28 58%	409 95%	379 96%	30 91%
Made no difference - I never used it before	414 76%	12 38%	7 50%	5 30%	264 84%	61 79%	203 86%	136 80%	67 90%	68 72%	-	-	-	33 52%	10 64%	23 48%	380 89%	375 95%	5 15%
Made no difference - I continued to use just as much	34 6%	6 18%	4 26%	2 11%	7 2%	2 3%	4 2%	22 13%	2 3%	20 21%	-	-	-	5 8%	* 2%	5 10%	29 7%	4 1%	25 76%
Don't know	57 10%	6 19%	-	6 33%	14 4%	3 4%	11 5%	9 5%	5 7%	3 3%	-	-	-	4 7%	-	4 9%	4 1%	4 1%	-



Prepared by ComRes

Page 60

Table 52

Q.4 When you or your partner became pregnant with your first child, did your consumption or use of each of the following increase or decrease? Legal "highs"

Base: All respondents with children aged 16 or under

			I	Jsage Di	uring Pre	egnancy	- Legal "	Highs" (C	Q4)				Usag	e After I	Pregnanc	y - Alcol	nol (Q5)		
	Total	NET: Incr- eased	Incr- eased a great deal	Incr- eased a fair amount	NET: Decr- eased	Decr- eased a fair amount	Decr- eased a great deal	NET: Made no diff- erence	Made no diff- erence - I never used it before	Made no diff- erence - I cont- inued to use just as much	NET: Incr- eased	Incr- eased a great deal	Incr- eased a fair amount	NET: Decr- eased	Decr- eased a fair amount	Decr- eased a great deal	NET: Made no diff- erence	Made no diff- erence - I never used it before	Made no diff- erence - I cont- inued to use just as much
Unweighted base	575	6	2	4	39	11	28	475	442	33	93	17	76	236	106	130	212	82	130
Weighted base	546	3	1	2	37	11	27	449	414	34	94	17	77	217	99	118	196	71	125
NET: Increased	3 1%	3 100%	1 100%	2 100%	-	-	-	-	-	-	3 3%	2 11%	1 1%	*	*	-	-	-	-
Increased a great deal	1 *	1 40%	1 100%	-	-	-	-	-	-	-	1 1%	1 3%	1 1%	-	-	-	-	-	-
Increased a fair amount	2 *	2 60%	-	2 100%	-	-	-	-	-	-	2 2%	1 8%	*	*	*	-	-	-	-
NET: Decreased	37 7%	-	-	-	37 100%	11 100%	27 100%	-	-	-	11 12%	3 16%	8 10%	18 9%	5 5%	13 11%	8 4%	3 4%	5 4%
Decreased a fair amount	11 2%	-	-	-	11 29%	11 100%	-	-	-	-	3 3%	1 5%	2 3%	2 1%	1 1%	1 1%	6 3%	3 4%	3 2%
Decreased a great deal	27 5%	-	-	-	27 71%	-	27 100%	-	-	-	8 8%	2 11%	6 8%	17 8%	5 5%	12 10%	2 1%	-	2 2%
NET: Made no difference	449 82%	-	-	-	-	-	-	449 100%	414 100%	34 100%	72 76%	11 67%	60 78%	187 86%	88 89%	98 83%	183 93%	66 93%	117 93%
Made no difference - I never used it before	414 76%	-	-	-	-	-	-	414 92%	414 100%	-	67 72%	11 63%	57 73%	180 83%	86 87%	94 80%	160 81%	64 90%	95 76%
Made no difference - I continued to use just as much	34 6%	-	-	-	-	-	-	34 8%	-	34 100%	4 5%	1 4%	4 5%	7 3%	2 2%	4 4%	23 12%	2 3%	21 17%
Don't know	57 10%	-	-	-	-	-	-	-	-	-	9 9%	1 5%	8 10%	11 5%	5 5%	6 5%	5 3%	2 3%	3 3%

Page 61

Table 53

Q.4 When you or your partner became pregnant with your first child, did your consumption or use of each of the following increase or decrease? Legal "highs"

Base: All respondents with children aged 16 or under

				Usage A	After Pre	egnancy -	Illegal D	rugs (Q5	5)				Usage A	fter Pre	gnancy -	Legal "H	lighs" (Q	5)	
	Total	NET: Incr- eased	Incr- eased a great deal	Incr- eased a fair amount	NET: Decr- eased	Decr- eased a fair amount	Decr- eased a great deal	NET: Made no diff- erence	Made no diff- erence - I never used it before	Made no diff- erence - I cont- inued to use just as much	NET: Incr- eased	Incr- eased a great deal	Incr- eased a fair amount	NET: Decr- eased	Decr- eased a fair amount	Decr- eased a great deal	NET: Made no diff- erence	Made no diff- erence - I never used it before	Made no diff- erence - I cont- inued to use just as much
Unweighted base	575	17	8	9	62	15	47	450	418	32	11	3	8	37	11	26	476	450	26
Weighted base	546	16	5	11	58	16	42	423	390	33	9	2	7	39	10	28	442	414	28
NET: Increased	3 1%	2 13%	2 31%	* 4%	1 2%	1 6%	* 1%	-	-	-	1 13%	1 22%	1 10%	1 2%	-	1 3%	1 *	1 *	-
Increased a great deal	1 *	1 9%	1 26%	-	-	-	-	-	-	-	1 6%	1 22%	-	1 2%	-	1 3%	-	-	-
Increased a fair amount	2 *	1 4%	* 5%	* 4%	1 2%	1 6%	* 1%	-	-	-	1 7%	-	1 10%	-	-	-	1 *	1 *	-
NET: Decreased	37 7%	4 26%	-	4 39%	20 34%	4 27%	15 37%	11 3%	8 2%	3 9%	8 83%	2 62%	6 90%	24 62%	6 60%	18 63%	3 1%	-	3 9%
Decreased a fair amount	11 2%	1 9%	-	1 14%	5 8%	3 21%	1 3%	5 1%	2 1%	3 8%	3 30%	2 62%	1 18%	5 14%	3 33%	2 7%	3 1%	-	3 9%
Decreased a great deal	27 5%	3 17%	-	3 25%	15 26%	1 6%	14 34%	6 2%	6 2%	1 2%	5 53%	-	5 72%	19 49%	3 27%	16 57%	-	-	-
NET: Made no difference	449 82%	7 41%	3 61%	3 32%	35 60%	11 67%	24 58%	401 95%	371 95%	29 89%	-	-	-	13 32%	4 40%	8 30%	430 97%	405 98%	25 89%
Made no difference - I never used it before	414 76%	6 39%	3 53%	3 32%	30 53%	7 43%	24 57%	374 89%	361 93%	13 39%	-	-	-	8 20%	4 40%	4 13%	404 91%	396 96%	8 29%
Made no difference - I continued to use just as much	34 6%	* 3%	* 9%	-	4 7%	4 25%	* 1%	26 6%	10 3%	17 50%	-	-	-	5 12%	-	5 17%	26 6%	10 2%	17 59%
Don't know	57 10%	3 19%	* 8%	3 25%	2 3%	-	2 4%	11 3%	10 3%	1 2%	* 4%	* 17%	-	1 3%	-	1 4%	8 2%	7 2%	1 2%

Prepared by ComRes

Page 62

Absolutes/col percents

Page 63

Table 54

Q.5 After you had your first child, did your use or consumption of the each of the following increase or decrease? Summary

Base: All respondents with children aged 16 or under

	Alcohol	Illegal drugs	Legal "highs"
Unweighted base	575	575	575
Weighted base	546	546	546
NET: Increased	94	16	9
	17%	3%	2%
Increased a great deal	17	5	2
	3%	1%	*
Increased a fair amount	77	11	7
	14%	2%	1%
NET: Decreased	217	58	39
	40%	11%	7%
Decreased a fair amount	99	16	10
	18%	3%	2%
Decreased a great deal	118	42	28
	22%	8%	5%
NET: Made no difference	196	423	442
	36%	77%	81%
Made no difference - I	71	390	414
never used it before	13%	71%	76%
Made no difference - I continued to use just as much	125 23%	33 6%	28 5%
Don't know	39	50	56
	7%	9%	10%



Absolutes/col percents

Page 64

Table 55

Q.5 After you had your first child, did your use or consumption of the each of the following increase or decrease? Alcohol

Base: All respondents with children aged 16 or under

		Ge	nder		Age			Social (Grade		Emplo Sec				Region				hildren I ousehol	
	Total	Male	Female	18-34	35-44	45+	AB	C1	C2	DE	Public	Pri- vate	Scot- land	North Eng- land	Mid- lands	London & South East	Wales & South West	Aged under 5	Aged 5-10	Aged 11-16
Unweighted base	575	211	364	221	209	145	208	121	94	152	129	250	46	165	143	145	76	260	259	255
Weighted base	546	215	332	194	218	135	149	137	124	136	137	252	45	151	151	124	74	234	258	252
NET: Increased	94	22	72	40	38	17	21	25	26	22	32	37	5	22	32	20	15	45	49	33
	17%	10%	22%	21%	17%	12%	14%	18%	21%	16%	23%	15%	11%	15%	21%	16%	21%	19%	19%	13%
Increased a great deal	17 3%	10 5%	7 2%	9 5%	6 3%	2 2%	5 3%	6 4%	4 3%	2 1%	11 8%	6 2%	-	2 2%	8 5%	5 4%	1 2%	11 5%	9 3%	3 1%
Increased a fair amount	77	12	65	31	32	14	16	19	21	20	21	31	5	20	24	14	14	34	40	30
	14%	6%	19%	16%	15%	11%	11%	14%	17%	15%	16%	12%	11%	13%	16%	11%	19%	14%	15%	12%
NET: Decreased	217	75	142	78	90	49	55	53	47	61	51	95	24	62	53	51	27	92	89	100
	40%	35%	43%	40%	41%	36%	37%	39%	38%	45%	37%	38%	53%	41%	35%	41%	37%	39%	35%	40%
Decreased a fair amount	99	46	53	27	45	27	30	28	24	17	26	51	10	25	20	32	12	37	42	54
	18%	21%	16%	14%	21%	20%	20%	20%	19%	13%	19%	20%	23%	16%	13%	25%	16%	16%	16%	21%
Decreased a great deal	118	29	89	50	45	22	25	25	23	44	26	44	14	37	33	19	15	55	47	47
	22%	13%	27%	26%	21%	17%	17%	18%	19%	32%	19%	18%	30%	24%	22%	15%	20%	24%	18%	18%
NET: Made no difference	196	100	96	62	71	63	67	50	38	41	42	104	16	53	52	46	29	82	96	100
	36%	47%	29%	32%	33%	47%	45%	37%	31%	30%	30%	41%	36%	35%	35%	37%	39%	35%	37%	40%
Made no difference - I	71	24	47	29	27	15	26	17	15	13	17	28	3	14	17	26	11	39	32	30
never used it before	13%	11%	14%	15%	13%	11%	17%	12%	12%	10%	12%	11%	7%	9%	11%	21%	15%	16%	12%	12%
Made no difference - I continued to use just as much	125 23%	76 36%	49 15%	33 17%	44 20%	48 35%	41 28%	33 24%	23 19%	28 20%	25 18%	75 30%	13 29%	39 26%	36 24%	20 16%	17 23%	43 19%	64 25%	70 28%
Don't know	39	17	22	15	19	6	5	9	13	12	12	15	*	14	14	8	3	15	25	19
	7%	8%	7%	8%	9%	5%	4%	7%	10%	9%	9%	6%	1%	9%	9%	7%	4%	6%	10%	8%



Table 56

Q.5 After you had your first child, did your use or consumption of the each of the following increase or decrease? Alcohol

Base: All respondents with children aged 16 or under

	<u>Total</u>		rently Us cohol (Q Ever			rently Us I Drugs Ever			ently Us "Highs" Ever			ed to Us cohol (Q Ever			d to Us Drugs Ever			io Use - ighs" (Q Ever	
Unweighted base	575	313	470	100	23	48	511	14	41	519	327	433	138	39	84	466	15	47	502
Weighted base	546	310	454	88	26	50	481	15	45	485	314	410	132	39	80	443	12	46	473
NET: Increased	94	80	88	6	7	13	77	9	17	73	67	79	15	13	20	70	5	16	72
	17%	26%	19%	7%	26%	27%	16%	56%	39%	15%	22%	19%	11%	33%	25%	16%	43%	36%	15%
Increased a great deal	17	11	12	4	6	8	9	7	8	9	13	14	3	5	9	8	4	8	9
	3%	4%	3%	5%	21%	16%	2%	46%	19%	2%	4%	3%	2%	14%	11%	2%	30%	16%	2%
Increased a fair amount	77	69	75	2	1	5	68	2	9	64	54	65	12	7	11	62	1	9	62
	14%	22%	17%	2%	5%	10%	14%	11%	20%	13%	17%	16%	9%	19%	14%	14%	13%	19%	13%
NET: Decreased	217	130	202	14	10	22	190	5	16	196	151	191	25	16	44	165	4	19	188
	40%	42%	45%	16%	39%	44%	39%	31%	35%	40%	48%	47%	19%	41%	55%	37%	33%	41%	40%
Decreased a fair amount	99	74	98	1	9	14	82	2	6	91	73	88	11	8	18	76	*	5	91
	18%	24%	22%	1%	35%	28%	17%	15%	13%	19%	23%	21%	8%	21%	23%	17%	4%	10%	19%
Decreased a great deal	118	55	105	13	1	8	108	2	10	105	77	103	14	8	26	89	3	14	97
	22%	18%	23%	14%	3%	16%	23%	16%	23%	22%	25%	25%	11%	20%	32%	20%	30%	31%	21%
NET: Made no difference	196	93	143	52	9	12	181	2	11	183	90	125	71	10	16	176	3	10	182
	36%	30%	32%	60%	35%	25%	38%	12%	24%	38%	29%	30%	53%	27%	20%	40%	24%	23%	38%
Made no difference - I	71	10	24	46	5	5	65	2	4	66	9	18	52	4	6	63	3	3	66
never used it before	13%	3%	5%	53%	18%	11%	13%	11%	8%	14%	3%	4%	40%	10%	8%	14%	22%	7%	14%
Made no difference - I continued to use just as much	125 23%	83 27%	119 26%	6 7%	4 17%	7 14%	116 24%	* 1%	7 15%	116 24%	82 26%	107 26%	18 14%	6 17%	10 12%	113 25%	* 1%	7 16%	115 24%
Don't know	39 7%	8 3%	21 5%	15 17%	-	2 4%	33 7%	-	1 2%	34 7%	5 2%	14 4%	22 16%	-	-	32 7%	-	* 1%	31 7%

ComRes

Page 65

Absolutes/col percents

Absolutes/col percents

Page 66

Table 57

Q.5 After you had your first child, did your use or consumption of the each of the following increase or decrease? Alcohol

Base: All respondents with children aged 16 or under

				Usage	During	Pregnan	cy - Alco	hol (Q4)					Usage D	uring Pr	egnancy	- Illegal	Drugs (Q	4)	
	Total	NET: Incr- eased	Incr- eased a great deal	Incr- eased a fair amount	NET: Decr- eased	Decr- eased a fair amount	Decr- eased a great deal	NET: Made no diff- erence	Made no diff- erence - I never used it before	Made no diff- erence - I cont- inued to use just as much	NET: Incr- eased	Incr- eased a great deal	Incr- eased a fair amount	NET: Decr- eased	Decr- eased a fair amount	Decr- eased a great deal	NET: Made no diff- erence	Made no diff- erence - I never used it before	Made no diff- erence - I cont- inued to use just as much
Unweighted base	575	32	12	20	335	84	251	180	84	96	7	1	6	66	13	53	452	419	33
Weighted base	546	31	13	17	314	77	237	171	75	95	5	1	4	63	16	48	429	396	33
NET: Increased	94 17%	18 59%	12 90%	6 36%	71 22%	12 16%	58 25%	5 3%	5 6%	-	5 100%	1 100%	4 100%	14 22%	4 25%	10 21%	70 16%	68 17%	2 6%
Increased a great deal	17 3%	8 25%	8 59%	-	8 2%	3 4%	5 2%	2 1%	2 2%	-	4 82%	1 100%	3 80%	4 7%	3 21%	1 2%	8 2%	8 2%	1 2%
Increased a fair amount	77 14%	10 34%	4 31%	6 36%	63 20%	10 12%	53 23%	3 2%	3 4%	-	1 18%	-	1 20%	9 15%	* 3%	9 18%	62 14%	61 15%	1 4%
NET: Decreased	217 40%	8 25%	1 10%	6 37%	193 62%	51 66%	142 60%	16 9%	4 5%	12 13%	-	-	-	41 64%	8 52%	33 68%	170 40%	162 41%	8 24%
Decreased a fair amount	99 18%	5 16%	-	5 28%	87 28%	38 49%	50 21%	7 4%	1 1%	6 7%	-	-	-	18 28%	6 38%	12 25%	78 18%	74 19%	4 12%
Decreased a great deal	118 22%	3 10%	1 10%	2 9%	106 34%	13 17%	93 39%	9 5%	3 4%	6 6%	-	-	-	23 36%	2 14%	21 43%	92 21%	88 22%	4 12%
NET: Made no difference	196 36%	4 12%	-	4 21%	45 14%	14 18%	32 13%	145 85%	63 83%	82 86%	-	-	-	9 14%	4 24%	5 11%	181 42%	158 40%	23 70%
Made no difference - I never used it before	71 13%	1 4%	-	1 6%	6 2%	-	6 3%	62 37%	60 80%	2 2%	-	-	-	3 4%	1 4%	2 4%	67 16%	65 16%	2 6%
Made no difference - I continued to use just as much	125 23%	3 8%	-	3 14%	39 13%	14 18%	26 11%	83 48%	2 3%	80 84%	-	-	-	6 10%	3 19%	3 7%	115 27%	93 24%	21 64%
Don't know	39 7%	1 4%	-	1 7%	5 2%	-	5 2%	5 3%	4 5%	1 1%	-	-	-	-	-	-	7 2%	7 2%	-



Absolutes/col percents

Page 67

Table 58Q.5 After you had your first child, did your use or consumption of the each of the following increase or decrease?Alcohol

Base: All respondents with children aged 16 or under

			I	Jsage Du	uring Pre	egnancy -	- Legal "I	Highs" (C	Q4)				Usag	e After I	Pregnanc	y - Alcol	nol (Q5)		
	Total	NET: Incr- eased	Incr- eased a great deal	Incr- eased a fair amount	NET: Decr- eased	Decr- eased a fair amount	Decr- eased a great deal	NET: Made no diff- erence	Made no diff- erence - I never used it before	Made no diff- erence - I cont- inued to use just as much	NET: Incr- eased	Incr- eased a great deal	Incr- eased a fair amount	NET: Decr- eased	Decr- eased a fair amount	Decr- eased a great deal	NET: Made no diff- erence	Made no diff- erence - I never used it before	Made no diff- erence - I cont- inued to use just as much
Unweighted base	575	6	2	4	39	11	28	475	442	33	93	17	76	236	106	130	212	82	130
Weighted base	546	3	1	2	37	11	27	449	414	34	94	17	77	217	99	118	196	71	125
NET: Increased	94 17%	3 87%	1 100%	2 78%	11 29%	3 27%	8 30%	72 16%	67 16%	4 13%	94 100%	17 100%	77 100%	-	-	-	-	-	-
Increased a great deal	17 3%	2 55%	1 38%	1 66%	3 7%	1 8%	2 7%	11 3%	11 3%	1 2%	17 18%	17 100%	-	-	-	-	-	-	-
Increased a fair amount	77 14%	1 32%	1 62%	* 12%	8 21%	2 18%	6 23%	60 13%	57 14%	4 11%	77 82%	-	77 100%	-	-	-	-	-	-
NET: Decreased	217 40%	* 13%	-	* 22%	18 49%	2 18%	17 62%	187 42%	180 43%	7 19%	-	-	-	217 100%	99 100%	118 100%	-	-	-
Decreased a fair amount	99 18%	* 13%	-	* 22%	5 14%	1 6%	5 18%	88 20%	86 21%	2 7%	-	-	-	99 46%	99 100%	-	-	-	-
Decreased a great deal	118 22%	-	-	-	13 35%	1 12%	12 44%	98 22%	94 23%	4 13%	-	-	-	118 54%	-	118 100%	-	-	-
NET: Made no difference	196 36%	-	-	-	8 22%	6 56%	2 8%	183 41%	160 39%	23 68%	-	-	-	-	-	-	196 100%	71 100%	125 100%
Made no difference - I never used it before	71 13%	-	-	-	3 8%	3 30%	-	66 15%	64 16%	2 6%	-	-	-	-	-	-	71 36%	71 100%	-
Made no difference - I continued to use just as much	125 23%	-	-	-	5 13%	3 26%	2 8%	117 26%	95 23%	21 62%	-	-	-	-	-	-	125 64%	-	125 100%
Don't know	39 7%	-	-	-	-	-	-	7 2%	7 2%	-	-	-	-	-	-	-	-	-	-

Absolutes/col percents

Page 68

Table 59

Q.5 After you had your first child, did your use or consumption of the each of the following increase or decrease? Alcohol

Base: All respondents with children aged 16 or under

				Usage A	After Pre	gnancy -	Illegal D	rugs (Q5	5)				Usage A	fter Pre	gnancy -	Legal "H	lighs" (Q	5)	
	Total	NET: Incr- eased	Incr- eased a great deal	Incr- eased a fair amount	NET: Decr- eased	Decr- eased a fair amount	Decr- eased a great deal	NET: Made no diff- erence	Made no diff- erence - I never used it before	Made no diff- erence - I cont- inued to use just as much	NET: Incr- eased	Incr- eased a great deal	Incr- eased a fair amount	NET: Decr- eased	Decr- eased a fair amount	Decr- eased a great deal	NET: Made no diff- erence	Made no diff- erence - I never used it before	Made no diff- erence - I cont- inued to use just as much
Unweighted base	575	17	8	9	62	15	47	450	418	32	11	3	8	37	11	26	476	450	26
Weighted base	546	16	5	11	58	16	42	423	390	33	9	2	7	39	10	28	442	414	28
NET: Increased	94 17%	15 92%	5 91%	10 93%	8 15%	2 15%	6 14%	68 16%	67 17%	1 4%	6 66%	1 38%	5 76%	16 40%	7 67%	9 30%	66 15%	66 16%	1 2%
Increased a great deal	17 3%	10 62%	3 62%	7 62%	1 2%	1 6%	-	5 1%	4 1%	1 2%	3 30%	1 22%	2 34%	4 11%	4 34%	1 2%	8 2%	8 2%	1 2%
Increased a fair amount	77 14%	5 30%	2 30%	3 30%	7 13%	1 9%	6 14%	63 15%	63 16%	1 2%	3 36%	* 17%	3 42%	11 29%	3 32%	8 28%	58 13%	58 14%	-
NET: Decreased	217 40%	1 8%	* 9%	1 7%	41 71%	10 64%	30 73%	167 39%	157 40%	10 29%	-	-	-	21 54%	2 18%	19 67%	184 42%	177 43%	8 28%
Decreased a fair amount	99 18%	1 5%	-	1 7%	16 27%	8 49%	8 19%	77 18%	71 18%	6 18%	-	-	-	5 13%	2 18%	3 11%	87 20%	83 20%	4 13%
Decreased a great deal	118 22%	* 3%	* 9%	-	25 43%	2 15%	22 54%	90 21%	86 22%	4 11%	-	-	-	16 41%	-	16 56%	98 22%	93 23%	4 15%
NET: Made no difference	196 36%	-	-	-	9 15%	3 21%	5 13%	183 43%	162 41%	21 64%	3 34%	2 62%	2 24%	2 6%	2 16%	1 3%	187 42%	167 40%	20 70%
Made no difference - I never used it before	71 13%	-	-	-	5 9%	3 21%	2 5%	65 15%	65 17%	-	3 28%	2 62%	1 16%	1 1%	1 5%	-	67 15%	67 16%	-
Made no difference - I continued to use just as much	125 23%	-	-	-	3 6%	-	3 8%	118 28%	97 25%	21 64%	1 6%	-	1 8%	2 5%	1 10%	1 3%	120 27%	100 24%	20 70%
Don't know	39 7%	-	-	-	-	-	-	4 1%	3 1%	1 3%	-	-	-	-	-	-	4 1%	4 1%	-

Absolutes/col percents

Page 69

Table 60

Q.5 After you had your first child, did your use or consumption of the each of the following increase or decrease? Illegal drugs Base: All respondents with children aged 16 or under

		Ge	nder		Age			Social (Grade		Emplo Sec				Region				hildren I ousehol	
	Total	Male	Female	18-34	35-44	45+	AB	C1	C2	DE	Public	Pri- vate	Scot- land	North Eng- land	Mid- lands	London & South East	Wales & South West	Aged under 5	Aged 5-10	Aged 11-16
Unweighted base	575	211	364	221	209	145	208	121	94	152	129	250	46	165	143	145	76	260	259	255
Weighted base	546	215	332	194	218	135	149	137	124	136	137	252	45	151	151	124	74	234	258	252
NET: Increased	16 3%	7 3%	8 3%	10 5%	4 2%	1 1%	5 3%	5 4%	5 4%	*	7 5%	6 2%	3 6%	2 1%	5 4%	5 4%	1 2%	8 3%	10 4%	5 2%
Increased a great deal	5 1%	1 *	4 1%	3 2%	1 1%	1 1%	2 1%	2 1%	1 1%	*	*	4 2%	-	1 1%	2 1%	1 1%	1 2%	3 1%	5 2%	1 1%
Increased a fair amount	11 2%	6 3%	4 1%	7 4%	3 1%	1 *	3 2%	3 2%	5 4%	-	6 5%	2 1%	3 6%	1 *	3 2%	4 3%	-	5 2%	5 2%	4 1%
NET: Decreased	58 11%	26 12%	32 10%	28 14%	25 12%	4 3%	13 9%	13 9%	12 10%	19 14%	12 9%	29 12%	8 18%	12 8%	16 11%	12 10%	10 13%	28 12%	30 12%	22 9%
Decreased a fair amount	16 3%	13 6%	3 1%	4 2%	10 5%	1 1%	6 4%	3 2%	5 4%	2 1%	5 4%	9 3%	1 3%	4 2%	4 3%	6 5%	1 1%	7 3%	13 5%	6 2%
Decreased a great deal	42 8%	12 6%	29 9%	24 12%	15 7%	3 2%	7 5%	10 8%	7 6%	17 13%	6 5%	20 8%	7 16%	8 5%	12 8%	6 4%	9 12%	21 9%	17 6%	16 6%
NET: Made no difference	423 77%	155 72%	268 81%	139 72%	164 76%	119 88%	121 82%	104 76%	94 76%	103 76%	104 76%	191 76%	32 70%	121 80%	113 75%	98 79%	59 79%	176 75%	192 74%	201 80%
Made no difference - I never used it before	390 71%	140 65%	250 75%	131 68%	150 69%	108 80%	110 74%	101 74%	84 68%	94 69%	98 71%	175 69%	31 69%	113 75%	103 68%	88 71%	55 74%	170 73%	174 67%	182 72%
Made no difference - I continued to use just as much	33 6%	15 7%	18 5%	8 4%	14 7%	11 8%	11 7%	3 2%	9 8%	9 7%	6 4%	17 7%	1 1%	8 5%	10 7%	10 8%	4 6%	6 3%	18 7%	18 7%
Don't know	50 9%	27 13%	23 7%	17 9%	24 11%	10 7%	9 6%	15 11%	13 10%	14 10%	15 11%	25 10%	3 6%	17 11%	17 11%	9 8%	5 6%	21 9%	27 10%	25 10%



Table 61

Q.5 After you had your first child, did your use or consumption of the each of the following increase or decrease? Illegal drugs Base: All respondents with children aged 16 or under

	Total		rently Us cohol (Q2 Ever			ently Us Drugs Ever			ently Us <u>"Highs"</u> Ever			ed to Us cohol (Q Ever			ed to Us Drugs Ever			to Use - ighs" (Q Ever	
Unweighted base	575	313	470	100	23	48	511	14	41	519	327	433	138	39	84	466	15	47	502
Weighted base	546	310	454	88	26	50	481	15	45	485	314	410	132	39	80	443	12	46	473
NET: Increased	16 3%	11 3%	15 3%	1 1%	6 23%	11 21%	5 1%	7 45%	9 20%	7 1%	12 4%	14 3%	2 2%	9 24%	14 17%	2 *	4 35%	9 20%	4 1%
Increased a great deal	5 1%	2 1%	5 1%	*	1 3%	3 6%	2 1%	1 9%	2 4%	4 1%	3 1%	4 1%	2 1%	3 8%	4 5%	2 *	2 14%	2 4%	3 1%
Increased a fair amount	11 2%	9 3%	10 2%	* 1%	5 20%	8 16%	3 1%	5 36%	7 16%	3 1%	9 3%	10 2%	*	6 16%	10 13%	*	3 22%	7 15%	1 *
NET: Decreased	58 11%	40 13%	51 11%	5 6%	12 45%	26 51%	27 6%	3 18%	16 36%	38 8%	46 15%	53 13%	5 4%	22 56%	53 66%	4 1%	6 53%	19 41%	37 8%
Decreased a fair amount	16 3%	13 4%	16 3%	-	8 31%	9 19%	5 1%	1 7%	7 15%	8 2%	11 4%	15 4%	1 1%	6 16%	12 15%	3 1%	4 30%	5 10%	11 2%
Decreased a great deal	42 8%	27 9%	36 8%	5 6%	4 14%	16 33%	22 5%	2 11%	10 21%	30 6%	35 11%	38 9%	4 3%	15 40%	41 51%	1 *	3 23%	14 30%	26 6%
NET: Made no difference	423 77%	240 77%	355 78%	67 76%	9 32%	12 23%	408 85%	6 37%	18 39%	398 82%	240 77%	319 78%	103 78%	8 20%	11 14%	396 89%	1 12%	14 31%	390 83%
Made no difference - I never used it before	390 71%	221 71%	325 72%	64 73%	2 7%	5 9%	382 79%	6 37%	13 28%	370 76%	223 71%	297 72%	92 70%	-	2 3%	372 84%	1 12%	10 21%	363 77%
Made no difference - I continued to use just as much	33 6%	19 6%	30 7%	3 4%	7 25%	7 14%	26 5%	-	5 11%	28 6%	17 5%	22 5%	11 8%	8 20%	9 11%	24 5%	-	5 10%	28 6%
Don't know	50 9%	20 6%	33 7%	14 16%	-	2 4%	41 9%	-	2 5%	43 9%	16 5%	24 6%	23 17%	-	2 3%	41 9%	-	4 8%	41 9%

Absolutes/col percents



Prepared by ComRes

Page 70

Absolutes/col percents

Page 71

Table 62 Q.5 After you had your first child, did your use or consumption of the each of the following increase or decrease?

Illegal drugs Base: All respondents with children aged 16 or under

				Usage	During	Pregnan	cy - Alco	hol (Q4)					Usage D	uring Pr	egnancy	- Illegal	Drugs (Q	(4)	
	Total	NET: Incr- eased	Incr- eased a great deal	Incr- eased a fair amount	NET: Decr- eased	Decr- eased a fair amount	Decr- eased a great deal	NET: Made no diff- erence	Made no diff- erence - I never used it before	Made no diff- erence - I cont- inued to use just as much	NET: Incr- eased	Incr- eased a great deal	Incr- eased a fair amount	NET: Decr- eased	Decr- eased a fair amount	Decr- eased a great deal	NET: Made no diff- erence	Made no diff- erence - I never used it before	Made no diff- erence - I cont- inued to use just as much
Unweighted base	575	32	12	20	335	84	251	180	84	96	7	1	6	66	13	53	452	419	33
Weighted base	546	31	13	17	314	77	237	171	75	95	5	1	4	63	16	48	429	396	33
NET: Increased	16 3%	8 25%	5 39%	2 14%	6 2%	3 4%	3 1%	2 1%	2 2%	-	5 100%	1 100%	4 100%	8 13%	4 26%	4 9%	2 1%	2 1%	-
Increased a great deal	5 1%	2 5%	1 4%	1 6%	2 1%	1 1%	1 *	2 1%	2 2%	-	1 17%	1 100%	* 6%	2 3%	-	2 4%	2 1%	2 1%	-
Increased a fair amount	11 2%	6 20%	5 35%	1 8%	4 1%	2 2%	2 1%	-	-	-	4 83%	-	4 94%	6 10%	4 26%	2 5%	-	-	-
NET: Decreased	58 11%	4 11%	-	4 20%	44 14%	8 10%	36 15%	10 6%	5 6%	5 5%	-	-	-	49 78%	8 55%	41 86%	8 2%	4 1%	4 11%
Decreased a fair amount	16 3%	3 10%	-	3 17%	10 3%	3 4%	7 3%	3 2%	3 3%	1 1%	-	-	-	12 18%	5 34%	6 13%	4 1%	4 1%	-
Decreased a great deal	42 8%	* 1%	-	* 3%	35 11%	5 7%	29 12%	7 4%	2 3%	5 5%	-	-	-	38 60%	3 21%	35 73%	4 1%	-	4 11%
NET: Made no difference	423 77%	16 52%	8 56%	8 49%	252 80%	63 82%	190 80%	150 88%	64 86%	86 90%	-	-	-	3 5%	3 19%	-	412 96%	386 98%	26 79%
Made no difference - I never used it before	390 71%	15 50%	8 56%	8 45%	237 76%	53 69%	184 78%	133 78%	63 84%	70 73%	-	-	-	-	-	-	383 89%	376 95%	7 21%
Made no difference - I continued to use just as much	33 6%	1 2%	-	1 3%	15 5%	9 12%	6 2%	17 10%	1 1%	16 17%	-	-	-	3 5%	3 19%	-	30 7%	10 3%	19 58%
Don't know	50 9%	4 12%	1 5%	3 17%	11 4%	3 4%	8 3%	9 5%	5 6%	4 4%	-	-	-	2 4%	-	2 5%	6 1%	3 1%	3 9%



Absolutes/col percents

Page 72

Table 63 Q.5 After you had your first child, did your use or consumption of the each of the following increase or decrease? Illegal drugs Base: All respondents with children aged 16 or under

				Usage Du	uring Pre	egnancy -	Legal "I	Highs" (C	24)				Usag	e After I	Pregnanc	y - Alcoł	nol (Q5)		
	Total	NET: Incr- eased	Incr- eased a great deal	Incr- eased a fair amount	NET: Decr- eased	Decr- eased a fair amount	Decr- eased a great deal	NET: Made no diff- erence	Made no diff- erence - I never used it before	Made no diff- erence - I cont- inued to use just as much	NET: Incr- eased	Incr- eased a great deal	Incr- eased a fair amount	NET: Decr- eased	Decr- eased a fair amount	Decr- eased a great deal	NET: Made no diff- erence	Made no diff- erence - I never used it before	Made no diff- erence - I cont- inued to use just as much
Unweighted base	575	6	2	4	39	11	28	475	442	33	93	17	76	236	106	130	212	82	130
Weighted base	546	3	1	2	37	11	27	449	414	34	94	17	77	217	99	118	196	71	125
NET: Increased	16 3%	2 60%	1 100%	1 34%	4 11%	1 14%	3 10%	7 1%	6 1%	* 1%	15 15%	10 58%	5 6%	1 1%	1 1%	*	-	-	-
Increased a great deal	5 1%	2 47%	1 100%	* 12%	-	-	-	3 1%	3 1%	* 1%	5 5%	3 19%	2 2%	*	-	*	-	-	-
Increased a fair amount	11 2%	* 13%	-	* 22%	4 11%	1 14%	3 10%	3 1%	3 1%	-	10 10%	7 39%	3 4%	1 *	1 1%	-	-	-	-
NET: Decreased	58 11%	1 40%	-	1 66%	20 53%	5 42%	15 57%	35 8%	30 7%	4 13%	8 9%	1 5%	7 10%	41 19%	16 16%	25 21%	9 4%	5 7%	3 3%
Decreased a fair amount	16 3%	1 27%	-	1 45%	4 11%	3 31%	1 4%	11 2%	7 2%	4 11%	2 3%	1 5%	1 2%	10 5%	8 8%	2 2%	3 2%	3 5%	-
Decreased a great deal	42 8%	* 13%	-	* 22%	15 41%	1 12%	14 53%	24 5%	24 6%	* 1%	6 6%	-	6 8%	30 14%	8 8%	22 19%	5 3%	2 3%	3 3%
NET: Made no difference	423 77%	-	-	-	11 30%	5 44%	6 24%	401 89%	374 90%	26 77%	68 73%	5 30%	63 82%	167 77%	77 78%	90 76%	183 93%	65 91%	118 94%
Made no difference - I never used it before	390 71%	-	-	-	8 21%	2 20%	6 22%	371 83%	361 87%	10 29%	67 71%	4 26%	63 81%	157 73%	71 72%	86 73%	162 82%	65 91%	97 77%
Made no difference - I continued to use just as much	33 6%	-	-	-	3 8%	3 24%	1 2%	29 7%	13 3%	17 48%	1 1%	1 4%	1 1%	10 4%	6 6%	4 3%	21 11%	-	21 17%
Don't know	50 9%	-	-	-	2 7%	-	2 9%	7 2%	4 1%	3 9%	3 3%	1 7%	2 2%	8 4%	5 6%	3 2%	5 2%	1 2%	4 3%

Absolutes/col percents

Page 73

Table 64

Q.5 After you had your first child, did your use or consumption of the each of the following increase or decrease? Illegal drugs Base: All respondents with children aged 16 or under

				Usage A	After Pre	gnancy -	Illegal D	orugs (Qt	5)				Usage A	fter Pre	gnancy -	Legal "H	lighs" (Q	5)	
	Total	NET: Incr- eased	Incr- eased a great deal	Incr- eased a fair amount	NET: Decr- eased	Decr- eased a fair amount	Decr- eased a great deal	NET: Made no diff- erence	Made no diff- erence - I never used it before	Made no diff- erence - I cont- inued to use just as much	NET: Incr- eased	Incr- eased a great deal	Incr- eased a fair amount	NET: Decr- eased	Decr- eased a fair amount	Decr- eased a great deal	NET: Made no diff- erence	Made no diff- erence - I never used it before	Made no diff- erence - I cont- inued to use just as much
Unweighted base	575	17	8	9	62	15	47	450	418	32	11	3	8	37	11	26	476	450	26
Weighted base	546	16	5	11	58	16	42	423	390	33	9	2	7	39	10	28	442	414	28
NET: Increased	16 3%	16 100%	5 100%	11 100%	-	-	-	-	-	-	3 37%	1 38%	3 37%	6 17%	5 47%	2 5%	3 1%	3 1%	* 2%
Increased a great deal	5 1%	5 33%	5 100%	-	-	-	-	-	-	-	1 8%	1 22%	* 3%	1 2%	-	1 3%	3 1%	3 1%	* 2%
Increased a fair amount	11 2%	11 67%	-	11 100%	-	-	-	-	-	-	3 29%	* 17%	2 34%	6 14%	5 47%	1 2%	-	-	-
NET: Decreased	58 11%	-	-	-	58 100%	16 100%	42 100%	-	-	-	3 32%	2 62%	1 22%	22 57%	2 16%	21 72%	32 7%	32 8%	-
Decreased a fair amount	16 3%	-	-	-	16 28%	16 100%	-	-	-	-	3 28%	2 62%	1 16%	4 9%	2 16%	2 7%	10 2%	10 2%	-
Decreased a great deal	42 8%	-	-	-	42 72%	-	42 100%	-	-	-	* 4%	-	* 6%	19 48%	-	19 66%	22 5%	22 5%	-
NET: Made no difference	423 77%	-	-	-	-	-	-	423 100%	390 100%	33 100%	3 30%	-	3 41%	10 26%	4 37%	6 22%	406 92%	379 91%	28 98%
Made no difference - I never used it before	390 71%	-	-	-	-	-	-	390 92%	390 100%	-	3 30%	-	3 41%	10 25%	4 37%	6 20%	374 85%	374 90%	-
Made no difference - I continued to use just as much	33 6%	-	-	-	-	-	-	33 8%	-	33 100%	-	-	-	1 1%	-	1 2%	33 7%	5 1%	28 98%
Don't know	50 9%	:	-	-	-	-	-	-	-	-	-	-	-	-	-	-	1 *	1 *	-



Absolutes/col percents

Page 74

Table 65

Q.5 After you had your first child, did your use or consumption of the each of the following increase or decrease? Legal "highs"

Base: All respondents with children aged 16 or under

		Ge	nder		Age			Social (Grade		Emplo Sec				Region				hildren I ousehol	
	Total	Male	Female	<u>18-34</u>	35-44	45+	AB	<u>C1</u>	C2	DE	Public	Pri- vate	Scot- land	North Eng- land	Mid- lands	London & South East	Wales & South West	Aged under 5	Aged 5-10	Aged 11-16
Unweighted base	575	211	364	221	209	145	208	121	94	152	129	250	46	165	143	145	76	260	259	255
Weighted base	546	215	332	194	218	135	149	137	124	136	137	252	45	151	151	124	74	234	258	252
NET: Increased	9 2%	6 3%	4 1%	4 2%	4 2%	1 1%	7 5%	-	2 2%	-	6 5%	3 1%	-	3 2%	1 1%	5 4%	-	4 2%	8 3%	5 2%
Increased a great deal	2 *	2 1%	-	2 1%	1 *	-	2 2%	-	-	-	2 1%	1 *	-	-	-	2 2%	-	2 1%	2 1%	2 1%
Increased a fair amount	7 1%	3 1%	4 1%	3 1%	3 1%	1 1%	5 3%	-	2 2%	-	5 4%	2 1%	-	3 2%	1 1%	3 2%	-	2 1%	5 2%	3 1%
NET: Decreased	39 7%	14 6%	25 8%	28 14%	7 3%	4 3%	8 5%	13 9%	8 6%	10 8%	14 10%	19 8%	5 12%	4 3%	13 8%	13 10%	4 6%	23 10%	11 4%	15 6%
Decreased a fair amount	10 2%	6 3%	5 1%	7 4%	2 1%	1 1%	5 4%	4 3%	1 1%	-	6 5%	4 2%	1 1%	1 1%	3 2%	5 4%	1 1%	7 3%	3 1%	4 2%
Decreased a great deal	28 5%	8 4%	21 6%	21 11%	4 2%	3 2%	3 2%	9 7%	6 5%	10 8%	8 5%	15 6%	5 11%	3 2%	9 6%	8 6%	4 5%	16 7%	9 3%	11 4%
NET: Made no difference	442 81%	167 78%	275 83%	143 74%	181 83%	118 88%	124 84%	109 80%	100 80%	109 80%	102 74%	202 80%	35 77%	127 84%	119 79%	96 77%	65 87%	184 79%	209 81%	204 81%
Made no difference - I never used it before	414 76%	156 73%	258 78%	136 70%	169 78%	108 80%	115 77%	106 77%	93 75%	100 74%	97 71%	187 74%	35 76%	120 80%	109 72%	89 72%	61 82%	179 77%	196 76%	188 75%
Made no difference - I continued to use just as much	28 5%	11 5%	17 5%	7 4%	11 5%	10 7%	9 6%	3 2%	7 6%	8 6%	5 4%	15 6%	1 1%	7 4%	10 7%	7 5%	4 5%	4 2%	14 5%	16 6%
Don't know	56 10%	28 13%	28 8%	19 10%	26 12%	11 8%	9 6%	15 11%	15 12%	17 13%	15 11%	28 11%	5 11%	17 11%	18 12%	11 9%	5 7%	24 10%	30 11%	28 11%



Table 66

Q.5 After you had your first child, did your use or consumption of the each of the following increase or decrease? Legal "highs"

Base: All respondents with children aged 16 or under

		Alc	rently Us	2)	Illega	rently Us	(Q2)	Legal	ently Us "Highs"	(Q2)	Alc	ed to Us cohol (Q	3)	Illega	ed to Us Drugs	(Q3)	<u>"H</u>	to Use - ighs" (Q	3)
	Total	Weekly	Ever	Never	Weekly	Ever	Never	Weekly	Ever	Never	Weekly	Ever	Never	Weekly	Ever	Never	Weekly	Ever	Never
Unweighted base	575	313	470	100	23	48	511	14	41	519	327	433	138	39	84	466	15	47	502
Weighted base	546	310	454	88	26	50	481	15	45	485	314	410	132	39	80	443	12	46	473
NET: Increased	9	6	7	2	4	6	3	4	7	2	3	7	2	2	6	3	6	6	3
	2%	2%	2%	2%	14%	12%	1%	24%	17%	*	1%	2%	1%	4%	8%	1%	50%	14%	1%
Increased a great deal	2 *	1 *	2 1%	-	2 9%	2 5%	-	1 3%	2 5%	-	1 *	2 1%	-	1 1%	2 3%	-	2 21%	2 5%	-
Increased a fair amount	7	5	5	2	1	4	3	3	5	2	2	5	2	1	4	3	3	4	3
	1%	2%	1%	2%	5%	7%	1%	21%	11%	*	1%	1%	1%	3%	5%	1%	29%	8%	1%
NET: Decreased	39	31	37	2	5	16	20	8	26	10	31	36	3	12	26	12	5	30	8
	7%	10%	8%	2%	18%	32%	4%	54%	58%	2%	10%	9%	2%	32%	32%	3%	39%	66%	2%
Decreased a fair amount	10	8	10	1	4	6	4	5	9	1	8	10	1	4	6	4	*	9	1
	2%	3%	2%	1%	16%	12%	1%	33%	21%	*	2%	2%	*	11%	8%	1%	2%	20%	*
Decreased a great deal	28	22	27	1	1	10	16	3	17	9	24	26	2	8	19	8	4	21	8
	5%	7%	6%	1%	3%	20%	3%	22%	37%	2%	8%	6%	1%	21%	24%	2%	37%	45%	2%
NET: Made no difference	442	250	372	69	18	26	409	3	10	426	259	338	103	22	43	382	1	7	418
	81%	81%	82%	79%	67%	52%	85%	21%	22%	88%	83%	82%	78%	57%	54%	86%	12%	15%	88%
Made no difference - I	414	235	347	66	14	22	386	3	6	403	246	319	94	17	37	360	1	2	395
never used it before	76%	76%	76%	75%	52%	44%	80%	21%	13%	83%	78%	78%	71%	45%	47%	81%	12%	5%	84%
Made no difference - I continued to use just as much	28 5%	15 5%	25 5%	3 4%	4 16%	4 8%	24 5%	-	4 9%	24 5%	13 4%	18 4%	10 7%	5 12%	5 7%	23 5%	-	5 10%	23 5%
Don't know	56 10%	24 8%	38 8%	15 17%	-	2 4%	48 10%	-	1 3%	47 10%	20 6%	29 7%	24 18%	3 7%	5 7%	45 10%	-	3 6%	44 9%



Page 75

Absolutes/col percents

Absolutes/col percents

Page 76

Table 67

Q.5 After you had your first child, did your use or consumption of the each of the following increase or decrease? Legal "highs"

Base: All respondents with children aged 16 or under

				Usage	During	Pregnand	cy - Alco	hol (Q4)					Usage D	uring Pr	egnancy	- Illegal	Drugs (Q	4)	
	Total	NET: Incr- eased	Incr- eased a great deal	Incr- eased a fair amount	NET: Decr- eased	Decr- eased a fair amount	Decr- eased a great deal	NET: Made no diff- erence	Made no diff- erence - I never used it before	Made no diff- erence - I cont- inued to use just as much	NET: Incr- eased	Incr- eased a great deal	Incr- eased a fair amount	NET: Decr- eased	Decr- eased a fair amount	Decr- eased a great deal	NET: Made no diff- erence	Made no diff- erence - I never used it before	Made no diff- erence - I cont- inued to use just as much
Unweighted base	575	32	12	20	335	84	251	180	84	96	7	1	6	66	13	53	452	419	33
Weighted base	546	31	13	17	314	77	237	171	75	95	5	1	4	63	16	48	429	396	33
NET: Increased	9 2%	2 7%	1 7%	1 8%	6 2%	2 3%	4 2%	*	-	*	3 67%	1 100%	3 63%	* 1%	-	* 1%	5 1%	5 1%	-
Increased a great deal	2 *	1 2%	1 4%	-	2 *	-	2 1%	-	-	-	1 11%	1 100%	-	-	-	-	2 *	2 *	-
Increased a fair amount	7 1%	2 6%	* 3%	1 8%	5 2%	2 3%	3 1%	*	-	*	3 56%	-	3 63%	* 1%	-	* 1%	4 1%	4 1%	-
NET: Decreased	39 7%	14 46%	8 63%	6 34%	21 7%	3 4%	17 7%	4 2%	1 1%	3 3%	1 33%	-	1 37%	24 38%	6 39%	18 38%	13 3%	10 2%	3 9%
Decreased a fair amount	10 2%	6 20%	5 37%	1 8%	4 1%	1 2%	2 1%	1 *	1 1%	-	1 18%	-	1 20%	6 9%	5 31%	1 2%	3 1%	3 1%	-
Decreased a great deal	28 5%	8 26%	3 26%	5 26%	17 6%	2 2%	15 6%	3 2%	-	3 3%	1 14%	-	1 16%	18 29%	1 8%	17 36%	10 2%	7 2%	3 9%
NET: Made no difference	442 81%	11 34%	3 25%	7 41%	268 86%	66 86%	203 85%	159 93%	70 93%	89 93%	-	-	-	33 53%	10 61%	24 50%	401 94%	374 95%	27 82%
Made no difference - I never used it before	414 76%	11 34%	3 25%	7 41%	256 81%	59 77%	197 83%	144 84%	70 93%	74 78%	-	-	-	30 48%	7 44%	23 49%	377 88%	365 92%	12 36%
Made no difference - I continued to use just as much	28 5%	-	-	-	13 4%	7 9%	6 2%	15 9%	-	15 15%	-	-	-	3 5%	3 17%	* 1%	24 6%	9 2%	15 46%
Don't know	56 10%	4 12%	1 5%	3 17%	18 6%	5 7%	13 5%	8 5%	5 6%	3 3%	-	-	-	5 9%	-	5 12%	10 2%	7 2%	3 9%



Absolutes/col percents

Page 77

Table 68Q.5 After you had your first child, did your use or consumption of the each of the following increase or decrease?Legal "highs"

Base: All respondents with children aged 16 or under

			I	Jsage Du	uring Pre	egnancy -	- Legal "I	Highs" (C	Q4)				Usag	e After I	Pregnanc	y - Alcol	nol (Q5)		
	Total	NET: Incr- eased	Incr- eased a great deal	Incr- eased a fair amount	NET: Decr- eased	Decr- eased a fair amount	Decr- eased a great deal	NET: Made no diff- erence	Made no diff- erence - I never used it before	Made no diff- erence - I cont- inued to use just as much	NET: Incr- eased	Incr- eased a great deal	Incr- eased a fair amount	NET: Decr- eased	Decr- eased a fair amount	Decr- eased a great deal	NET: Made no diff- erence	Made no diff- erence - I never used it before	Made no diff- erence - I cont- inued to use just as much
Unweighted base	575	6	2	4	39	11	28	475	442	33	93	17	76	236	106	130	212	82	130
Weighted base	546	3	1	2	37	11	27	449	414	34	94	17	77	217	99	118	196	71	125
NET: Increased	9 2%	1 36%	1 38%	1 34%	8 21%	3 26%	5 18%	-	-	-	6 7%	3 17%	3 4%	-	-	-	3 2%	3 4%	1 *
Increased a great deal	2 *	1 15%	1 38%	-	2 4%	2 14%	-	-	-	-	1 1%	1 3%	* 1%	-	-	-	2 1%	2 2%	-
Increased a fair amount	7 1%	1 20%	-	1 34%	6 17%	1 12%	5 18%	-	-	-	5 6%	2 14%	3 4%	-	-	-	2 1%	1 2%	1 *
NET: Decreased	39 7%	1 25%	1 62%	-	24 65%	5 50%	19 71%	13 3%	8 2%	5 14%	16 17%	4 25%	11 15%	21 10%	5 5%	16 14%	2 1%	1 1%	2 1%
Decreased a fair amount	10 2%	-	-	-	6 17%	3 32%	3 11%	4 1%	4 1%	-	7 7%	4 21%	3 4%	2 1%	2 2%	-	2 1%	1 1%	1 1%
Decreased a great deal	28 5%	1 25%	1 62%	-	18 48%	2 18%	16 60%	8 2%	4 1%	5 14%	9 9%	1 4%	8 10%	19 9%	3 3%	16 14%	1 *	-	1 1%
NET: Made no difference	442 81%	1 40%	-	1 66%	3 7%	3 24%	-	430 96%	404 97%	26 77%	66 71%	8 49%	58 76%	184 85%	87 88%	98 83%	187 95%	67 94%	120 96%
Made no difference - I never used it before	414 76%	1 40%	-	1 66%	-	-	-	405 90%	396 95%	10 28%	66 70%	8 45%	58 76%	177 81%	83 84%	93 79%	167 85%	67 94%	100 80%
Made no difference - I continued to use just as much	28 5%	-	-	-	3 7%	3 24%	-	25 6%	8 2%	17 49%	1 1%	1 4%	-	8 4%	4 4%	4 4%	20 10%	-	20 16%
Don't know	56 10%	-	-	-	3 8%	-	3 11%	6 1%	3 1%	3 9%	6 6%	2 10%	4 5%	12 5%	7 7%	4 4%	4 2%	1 2%	3 2%



Absolutes/col percents

Page 78

 Table 69

 Q.5 After you had your first child, did your use or consumption of the each of the following increase or decrease?

 Legal "highs"

Base: All respondents with children aged 16 or under

				Usage A	After Pre	gnancy -	Illegal D	rugs (Q5	5)				Usage A	fter Pre	gnancy -	Legal "H	lighs" (Q	5)	
	Total	NET: Incr- eased	Incr- eased a great deal	Incr- eased a fair amount	NET: Decr- eased	Decr- eased a fair amount	Decr- eased a great deal	NET: Made no diff- erence	Made no diff- erence - I never used it before	Made no diff- erence - I cont- inued to use just as much	NET: Incr- eased	Incr- eased a great deal	Incr- eased a fair amount	NET: Decr- eased	Decr- eased a fair amount	Decr- eased a great deal	NET: Made no diff- erence	Made no diff- erence - I never used it before	Made no diff- erence - I cont- inued to use just as much
Unweighted base	575	17	8	9	62	15	47	450	418	32	11	3	8	37	11	26	476	450	26
Weighted base	546	16	5	11	58	16	42	423	390	33	9	2	7	39	10	28	442	414	28
NET: Increased	9 2%	3 22%	1 15%	3 26%	3 5%	3 16%	* 1%	3 1%	3 1%	-	9 100%	2 100%	7 100%	-	-	-	-	-	-
Increased a great deal	2 *	1 6%	1 10%	* 4%	2 3%	2 9%	-	-	-	-	2 26%	2 100%	-	-	-	-	-	-	-
Increased a fair amount	7 1%	3 16%	* 5%	2 22%	1 3%	1 7%	* 1%	3 1%	3 1%	-	7 74%	-	7 100%	-	-	-	-	-	-
NET: Decreased	39 7%	6 41%	1 16%	6 53%	22 39%	4 23%	19 45%	10 2%	10 2%	1 2%	-	-	-	39 100%	10 100%	28 100%	-	-	-
Decreased a fair amount	10 2%	5 31%	-	5 47%	2 3%	2 10%	-	4 1%	4 1%	-	-	-	-	10 27%	10 100%	-	-	-	-
Decreased a great deal	28 5%	2 10%	1 16%	1 6%	21 36%	2 12%	19 45%	6 1%	6 1%	1 2%	-	-	-	28 73%	-	28 100%	-	-	-
NET: Made no difference	442 81%	3 20%	3 61%	-	32 55%	10 61%	22 53%	406 96%	374 96%	33 98%	-	-	-	-	-	-	442 100%	414 100%	28 100%
Made no difference - I never used it before	414 76%	3 18%	3 53%	-	32 55%	10 61%	22 53%	379 90%	374 96%	5 15%	-	-	-	-	-	-	414 94%	414 100%	-
Made no difference - I continued to use just as much	28 5%	* 3%	* 9%	-	-	-	-	28 7%	-	28 83%	-	-	-	-	-	-	28 6%	-	28 100%
Don't know	56 10%	3 17%	* 8%	2 21%	* 1%	-	* 1%	4 1%	4 1%	-	-	-	-	-	-	-	-	-	-

Table 70

Q.6 You previously mentioned that your consumption of alcohol or drugs had decreased either during pregnancy or after having your first child. From which, if any, of the following did you seek advice or support from in order to reduce your consumption? Base: All respondents with children aged 16 or under who decreased alcohol or drug consumption

		Ge	nder		Age			Social (Grade		Emplo Sec	yment			Region				hildren louseho	
	Total	Male	Female	18-34	35-44	45+	AB	<u>C1</u>	C2	DE	Public	Pri- vate	Scot- land	North Eng- land	Mid- lands	London & South East	Wales & South West	Aged under 5	Aged 5-10	Aged 11-16
Unweighted base	377	112	265	148	141	88	130	77	63	107	85	154	32	111	92	88	54	177	155	161
Weighted base	354	115	239	132	146	76	93	84	84	93	94	147	33	99	93	80	49	162	153	153
NET: Any	64 18%	32 28%	32 13%	27 20%	27 19%	10 13%	23 24%	12 14%	23 28%	6 7%	25 27%	33 23%	4 12%	16 17%	16 17%	25 31%	3 5%	33 20%	37 24%	23 15%
Friends	29 8%	16 14%	13 5%	14 11%	12 8%	2 2%	11 12%	5 6%	12 15%	-	10 10%	17 12%	2 8%	9 9%	5 6%	12 15%	1 1%	16 10%	16 10%	6 4%
Family	28 8%	17 15%	11 4%	12 9%	13 9%	3 4%	13 14%	5 5%	8 10%	2 2%	11 12%	15 10%	3 10%	8 9%	5 6%	9 11%	2 5%	13 8%	16 11%	7 5%
The internet	26 7%	12 10%	14 6%	13 10%	11 7%	2 3%	7 8%	3 4%	11 14%	4 4%	10 11%	15 10%	1 4%	7 7%	7 8%	9 12%	1 1%	17 10%	17 11%	9 6%
A doctor or nurse	21 6%	7 6%	14 6%	7 6%	8 6%	5 7%	8 8%	4 5%	9 11%	1 1%	8 8%	11 8%	3 8%	8 8%	*	9 12%	1 2%	6 3%	10 7%	11 7%
A children's centre (such as those formerly known as Sure Start Children's Centres)	11 3%	8 7%	3 1%	6 5%	3 2%	2 3%	3 3%	4 5%	4 5%	-	9 10%	1 1%	-	3 3%	4 5%	3 4%	1 1%	4 3%	6 4%	5 3%
Local authority	10 3%	6 6%	3 1%	5 4%	4 3%	1 1%	4 5%	1 2%	2 3%	2 2%	3 3%	6 4%	-	3 3%	3 4%	3 4%	1 1%	4 3%	6 4%	7 4%
A book	7 2%	4 3%	3 1%	1 1%	5 3%	1 1%	5 5%	-	2 2%	-	2 2%	4 3%	-	2 2%	-	3 4%	1 2%	4 3%	5 3%	2 1%
A charity or voluntary organisation	5 2%	4 4%	1 *	2 1%	3 2%	1 1%	2 2%	*	2 3%	*	1 1%	5 3%	-	1 1%	-	3 4%	1 2%	4 2%	4 3%	1 *
Someone else	1 *	1 1%	-	1 *	-	-	-	-	-	1 1%	-	-	-	-	-	1 1%	-	1 *	-	-
I did not seek advice or support from anyone	276 78%	75 65%	201 84%	101 76%	111 76%	64 84%	69 74%	69 82%	56 67%	82 88%	63 68%	110 75%	24 74%	80 80%	75 80%	53 66%	44 90%	123 76%	110 72%	121 79%
Don't know	14 4%	8 7%	6 3%	4 3%	7 5%	3 3%	1 2%	3 4%	5 5%	5 5%	5 6%	3 2%	5 14%	3 3%	2 2%	2 3%	2 4%	7 4%	6 4%	8 5%

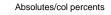
Prepared by ComRes

Page 79

Table 71

Q.6 You previously mentioned that your consumption of alcohol or drugs had decreased either during pregnancy or after having your first child. From which, if any, of the following did you seek advice or support from in order to reduce your consumption? Base: All respondents with children aged 16 or under who decreased alcohol or drug consumption

			ently Us			rently Us I Drugs			ently Us "Highs"			ed to Use ohol (Q3			d to Us Drugs			o Use - ghs" (Q:	
	<u>Total</u>	Weekly	Ever	Never	Weekly	Ever	Never	Weekly	Ever	Never	Weekly	Ever	Never	Weekly	Ever	Never	Weekly	Ever	Never
Unweighted base	377	239	349	27	18	39	329	12	33	336	256	330	47	35	75	287	12	41	320
Weighted base	354	232	330	23	23	44	300	14	39	305	242	309	45	35	74	266	11	42	294
NET: Any	64 18%	47 20%	60 18%	4 16%	14 60%	18 40%	44 15%	9 63%	20 52%	41 13%	46 19%	56 18%	7 16%	15 41%	23 31%	40 15%	7 69%	20 46%	43 15%
Friends	29 8%	22 9%	26 8%	3 13%	8 33%	8 19%	20 7%	5 35%	11 28%	18 6%	23 9%	26 9%	2 5%	7 21%	10 14%	17 6%	2 15%	11 25%	17 6%
Family	28 8%	22 9%	25 8%	3 13%	8 33%	9 21%	19 6%	6 41%	8 21%	20 7%	21 9%	25 8%	3 6%	7 21%	11 15%	15 6%	2 15%	8 19%	19 6%
The internet	26 7%	21 9%	24 7%	2 9%	3 12%	4 9%	20 7%	2 12%	10 27%	13 4%	18 7%	22 7%	3 7%	4 12%	7 9%	19 7%	3 26%	10 23%	16 5%
A doctor or nurse	21 6%	13 6%	19 6%	2 8%	-	3 6%	19 6%	4 26%	6 16%	15 5%	14 6%	18 6%	4 8%	1 4%	3 4%	17 6%	3 26%	6 15%	14 5%
A children's centre (such as those formerly known as Sure Start Children's Centres)	11 3%	8 4%	10 3%	1 6%	4 19%	7 16%	4 1%	7 52%	7 18%	4 1%	7 3%	10 3%	1 3%	5 15%	7 10%	4 2%	4 36%	7 17%	4 1%
Local authority	10 3%	8 3%	10 3%	-	1 4%	2 4%	6 2%	2 12%	3 7%	5 2%	5 2%	8 3%	2 4%	3 8%	4 5%	6 2%	2 17%	3 7%	7 2%
A book	7 2%	5 2%	5 2%	1 6%	1 3%	1 3%	5 2%	1 6%	2 6%	4 1%	4 2%	5 2%	1 3%	-	3 4%	3 1%	-	2 5%	5 2%
A charity or voluntary organisation	5 2%	4 2%	5 1%	* 2%	3 13%	3 7%	2 1%	-	1 2%	4 1%	4 2%	5 1%	1 2%	3 9%	4 5%	2 1%	-	1 3%	4 1%
Someone else	1 *	-	1 *	-	-	-	1 *	-	-	1 *	1 *	1 *	-	-	-	1 *	-	-	1 *
I did not seek advice or support from anyone	276 78%	175 75%	256 78%	19 82%	9 40%	25 58%	246 82%	5 37%	18 46%	255 84%	188 78%	243 79%	32 72%	19 53%	46 62%	218 82%	3 31%	20 48%	244 83%
Don't know	14 4%	11 5%	14 4%	* 2%	-	1 2%	10 3%	-	1 2%	9 3%	8 3%	9 3%	5 12%	2 6%	5 7%	8 3%	-	2 6%	8 3%



Page 80



Table 72

Q.6 You previously mentioned that your consumption of alcohol or drugs had decreased either during pregnancy or after having your first child. From which, if any, of the following did you seek advice or support from in order to reduce your consumption? Base: All respondents with children aged 16 or under who decreased alcohol or drug consumption

				Usage I	During P	regnancy	- Alcoho	ol (Q4)		<u></u>			Jsage Du	ring Pre	gnancy - I	llegal Dr	ugs (Q4)	
	Total	NET: Incr- eased	Incr- eased a great deal	Incr- eased a fair amount	NET: Decr- eased	Decr- eased a fair amount	Decr- eased a great deal	NET: Made no diff- <u>erence</u>	Made no diff- erence - I never used it before	Made no diff- erence - I cont- inued to use just as much	NET: Incr- eased	Incr- eased a great deal	Incr- eased a fair amount	NET: Decr- eased	Decr- eased a fair amount	Decr- eased a great deal	NET: Made no diff- <u>erence</u>	Made no diff- erence - I never used it <u>before</u>	inued to use just as
Unweighted base	377	19	7	12	335	84	251	23	8	15	4	-	4	66	13	53	294	283	11
Weighted base	354	19	10	10	314	77	237	21	7	14	3	-	3	63	16	48	278	266	12
NET: Any	64 18%	14 74%	8 86%	6 62%	44 14%	18 23%	26 11%	6 28%	2 34%	3 24%	3 100%	-	3 100%	16 25%	7 45%	9 18%	42 15%	39 15%	2 19%
Friends	29 8%	10 53%	8 86%	2 19%	16 5%	5 6%	12 5%	2 9%	2 27%	-	1 27%	-	1 27%	9 14%	6 41%	2 5%	18 7%	18 7%	-
Family	28 8%	6 31%	4 43%	2 18%	18 6%	6 8%	12 5%	4 17%	2 34%	1 8%	1 27%	-	1 27%	10 16%	7 45%	3 7%	16 6%	16 6%	-
The internet	26 7%	8 43%	5 49%	3 36%	17 6%	8 10%	10 4%	-	-	-	1 37%	-	1 37%	5 8%	-	5 11%	18 7%	18 7%	-
A doctor or nurse	21 6%	4 19%	3 29%	1 9%	15 5%	7 9%	8 4%	2 10%	-	2 16%	2 56%	-	2 56%	1 2%	-	1 2%	16 6%	16 6%	-
A children's centre (such as those formerly known as Sure Start Children's Centres)	11 3%	5 27%	3 34%	2 20%	6 2%	4 6%	1 1%	-	-	-	2 56%	-	2 56%	3 5%	3 21%	-	6 2%	6 2%	-
Local authority	10 3%	2 9%	-	2 19%	8 3%	5 6%	3 1%	-	-	-	-	-	-	2 3%	-	2 4%	5 2%	5 2%	-
A book	7 2%	1 3%	1 7%	-	4 1%	2 3%	2 1%	2 9%	2 27%	-	1 20%	-	1 20%	3 4%	1 4%	2 4%	3 1%	3 1%	-
A charity or voluntary organisation	5 2%	1 3%	1 7%	-	5 1%	4 5%	1 *	-	-	-	1 20%	-	1 20%	1 1%	-	1 2%	4 1%	1 *	2 19%
Someone else	1 *	-	-	-	1 *	1 1%	-	-	-	-	-	-	-	-	-	-	1 *	1 *	-
I did not seek advice or support from anyone	276 78%	4 22%	1 14%	3 30%	257 82%	54 71%	203 86%	14 70%	4 58%	10 76%	-	-	-	42 67%	8 50%	34 72%	229 82%	219 82%	10 81%
Don't know	14 4%	1 4%	-	1 8%	13 4%	5 6%	8 3%	1 3%	1 8%	-	-	-	-	5 9%	1 5%	5 10%	7 3%	7 3%	-

Prepared by ComRes



Page 81

Table 73

Q.6 You previously mentioned that your consumption of alcohol or drugs had decreased either during pregnancy or after having your first child. From which, if any, of the following did you seek advice or support from in order to reduce your consumption? Base: All respondents with children aged 16 or under who decreased alcohol or drug consumption

			U	sage Dur	ing Preg	nancy - L	egal "Hi	ghs" (Q4	.)	Maria			Usage	After Pr	egnancy ·	- Alcoho	l (Q5)		Mada
	Total	NET: Incr- eased	Incr- eased a great deal	Incr- eased a fair amount	NET: Decr- eased	Decr- eased a fair amount	Decr- eased a great deal	NET: Made no diff- erence	Made no diff- erence - I never used it before	Made no diff- erence - I cont- inued to use just as much	NET: Incr- eased	Incr- eased a great deal	Incr- eased a fair amount	NET: Decr- eased	Decr- eased a fair amount	Decr- eased a great deal	NET: Made no diff- erence	Made no diff- erence - I never used it before	Made no diff- erenc - I cont inue to us just as <u>mucl</u>
Unweighted base	377	3	1	2	39	11	28	316	303	13	78	11	67	236	106	130	59	12	47
Weighted base	354	2	1	1	37	11	27	297	284	13	81	12	69	217	99	118	51	10	41
NET: Any	64 18%	2 100%	1 100%	1 100%	12 32%	6 57%	6 22%	47 16%	40 14%	7 54%	23 28%	9 77%	14 20%	32 15%	18 18%	14 12%	9 17%	4 43%	4 11%
Friends	29 8%	1 59%	1 100%	* 33%	5 13%	2 21%	2 9%	22 7%	17 6%	5 36%	13 16%	6 50%	7 10%	13 6%	7 7%	6 5%	3 5%	* 3%	2 69
Family	28 8%	1 59%	1 100%	* 33%	5 13%	2 15%	3 12%	21 7%	19 7%	2 15%	10 12%	6 50%	4 6%	15 7%	9 9%	7 6%	3 5%	* 3%	2 69
The internet	26 7%	1 38%	1 100%	-	5 13%	4 38%	1 3%	20 7%	15 5%	5 39%	14 18%	2 20%	12 17%	7 3%	5 5%	2 2%	4 8%	2 14%	3 69
A doctor or nurse	21 6%	1 38%	1 100%	-	4 11%	-	4 15%	15 5%	12 4%	3 21%	9 11%	2 19%	6 9%	11 5%	4 4%	7 6%	2 4%	2 18%	-
A children's centre (such as those formerly known as Sure Start Children's Centres)	11 3%	1 38%	1 100%	-	4 12%	1 10%	3 12%	6 2%	6 2%	-	8 10%	5 44%	3 4%	2 1%	2 2%	-	1 2%	1 10%	-
Local authority	10 3%	2 80%	1 100%	1 67%	-	-	-	6 2%	6 2%	-	5 6%	1 8%	4 6%	5 2%	3 3%	2 2%	-	-	-
A book	7 2%	-	-	-	3 7%	1 13%	1 5%	4 1%	2 1%	2 15%	3 4%	1 6%	3 4%	3 1%	1 1%	2 2%	1 1%	-	1 29
A charity or voluntary organisation	5 2%	-	-	-	1 2%	1 6%	-	4 1%	4 1%	* 3%	2 2%	1 9%	1 1%	4 2%	2 2%	1 1%	-	-	-
Someone else	1 *	-	-	-	-	-	-	1 *	1 *	-	-	-	-	1 *	1 1%	-	-	-	-
I did not seek advice or support from anyone	276 78%	-	-	-	22 59%	5 43%	18 66%	246 83%	240 85%	6 46%	55 68%	3 23%	53 76%	177 81%	77 77%	100 85%	41 81%	6 57%	35 879
Don't know	14 4%	-	-	-	3 9%	-	3 12%	4 1%	4 2%	-	3 3%	-	3 4%	8 4%	5 5%	4 3%	1 2%	-	1 29

Prepared by ComRes



Page 82

Table 74

Q.6 You previously mentioned that your consumption of alcohol or drugs had decreased either during pregnancy or after having your first child. From which, if any, of the following did you seek advice or support from in order to reduce your consumption? Base: All respondents with children aged 16 or under who decreased alcohol or drug consumption

				Usage Af	fter Preg	nancy - II	egal Dru	ugs (Q5)		Made			Jsage Aft	er Pregr	nancy - Le	egal "Hig	hs" (Q5)	Made
	Total	NET: Incr- eased	Incr- eased a great deal	Incr- eased a fair amount	NET: Decr- eased	Decr- eased a fair amount	Decr- eased a great deal	NET: Made no diff- erence	Made no diff- erence - I never used it before	no diff- erence - I cont- inued to use just as much	NET: Incr- eased	Incr- eased a great deal	Incr- eased a fair amount	NET: Decr- eased	Decr- eased a fair amount	Decr- eased a great deal	NET: Made no diff- erence	Made no diff- erence - I never used it before	no diff- erence - I
Unweighted base	377	12	5	7	62	15	47	290	277	13	7	1	6	37	11	26	314	303	11
Weighted base	354	13	3	10	58	16	42	271	255	15	8	2	6	39	10	28	288	275	13
NET: Any	64 18%	8 67%	2 58%	7 69%	15 26%	11 70%	4 9%	38 14%	34 13%	4 27%	6 81%	2 100%	5 77%	17 45%	8 78%	9 33%	37 13%	35 13%	2 18%
Friends	29 8%	5 40%	1 29%	4 44%	5 9%	5 31%	* 1%	18 7%	17 7%	1 5%	1 18%	-	1 23%	10 27%	6 58%	4 15%	16 6%	15 6%	1 7%
Family	28 8%	5 40%	1 29%	4 44%	7 12%	6 35%	1 3%	16 6%	14 5%	2 12%	1 18%	-	1 23%	8 22%	6 59%	2 8%	18 6%	16 6%	2 15%
The internet	26 7%	3 20%	1 44%	1 13%	6 11%	3 22%	3 7%	17 6%	17 7%	-	2 25%	2 100%	* 7%	11 29%	3 26%	9 30%	12 4%	12 4%	* 49
A doctor or nurse	21 6%	3 25%	1 43%	2 19%	1 1%	-	1 2%	16 6%	15 6%	1 5%	3 42%	-	3 53%	5 14%	1 8%	4 16%	11 4%	10 4%	1 7%
A children's centre (such as those formerly known as Sure Start Children's Centres)	11 3%	6 48%	1 29%	5 54%	1 2%	1 7%	-	4 1%	4 2%	-	4 57%	-	4 70%	4 11%	3 32%	1 3%	3 1%	3 1%	-
Local authority	10 3%	1 7%	1 29%	-	3 5%	1 6%	2 5%	4 1%	3 1%	1 5%	-	-	-	4 9%	1 8%	3 10%	4 1%	3 1%	1 7%
A book	7 2%	1 5%	-	1 7%	3 5%	3 16%	-	3 1%	3 1%	-	1 18%	-	1 23%	2 6%	1 14%	1 2%	3 1%	3 1%	-
A charity or voluntary organisation	5 2%	2 12%	1 30%	1 7%	-	-	-	4 1%	1 *	2 15%	-	-	-	1 2%	-	1 2%	4 1%	4 1%	* 49
Someone else	1 *	-	-	-	-	-	-	1 *	1 *	-	-	-	-	-	-	-	1 *	1 *	-
I did not seek advice or support from anyone	276 78%	1 10%	1 42%	-	43 74%	5 30%	38 91%	228 84%	216 85%	11 73%	1 19%	-	1 23%	21 53%	2 15%	19 67%	248 86%	238 87%	10 82%
Don't know	14 4%	3 24%	-	3 31%	-	-	-	5 2%	5 2%	-	-	-	-	1 2%	1 8%	-	2 1%	2 1%	-

Prepared by ComRes



Page 83

Table 75

Q.7 You previously said that you did not seek advice or support from anyone when you were decreasing your consumption of alcohol or drugs. For which, if any, of the following reasons did you not seek advice or support? Base: All respondents with children aged 16 or under who decreased alcohol or drug consumption but did not seek advice from anyone

		Ger	nder		Age			Social	Grade		Emplo Sec				Region				hildren I ousehol	
	<u>Total</u>	Male	Female	<u>18-34</u>	35-44	45+	AB	<u>C1</u>	<u>C2</u>	DE	Public	Pri- vate	Scot- land	North Eng- land	Mid- lands	London & South East	Wales & South West	Aged under 5	Aged 5-10	Aged 11-16
Unweighted base	307	81	226	115	117	75	99	67	47	94	60	122	25	92	78	65	47	142	118	133
Weighted base	276	75	201	101	111	64	69	69	56	82	63	110	24	80	75	53	44	123	110	121
l didn't need any advice or support	221 80%	51 68%	170 85%	81 81%	85 77%	55 85%	54 78%	59 86%	44 80%	64 77%	48 76%	84 76%	16 68%	70 88%	60 80%	37 70%	38 86%	98 80%	80 73%	97 80%
I wanted to do it on my own	63 23%	30 40%	33 16%	23 23%	29 26%	11 17%	14 20%	11 16%	13 23%	25 30%	15 24%	29 27%	10 42%	19 23%	14 19%	12 23%	7 17%	31 25%	24 22%	28 23%
I felt ashamed of my alcohol consumption or drug use	7 2%	1 1%	6 3%	4 4%	1 1%	1 2%	1 2%	-	4 7%	1 2%	-	5 5%	-	2 2%	1 2%	1 1%	3 7%	2 1%	4 4%	4 4%
I was concerned my relationship with my children would be at risk if I told anyone I needed help	4 2%	2 3%	2 1%	3 3%	-	1 2%	-	1 2%	-	3 4%	-	4 3%	2 10%	-	-	1 3%	1 1%	3 2%	-	1 1%
I didn't have enough time to seek support or advice	3 1%	2 2%	1 1%	1 1%	2 2%	-	1 2%	-	1 2%	1 1%	-	2 2%	-	1 1%	-	* 1%	2 5%	-	2 2%	2 2%
I did not know where to get advice or support from	3 1%	2 2%	1 *	1 1%	*	1 2%	1 2%	-	-	1 2%	-	1 1%	-	2 2%	-	* 1%	1 2%	2 2%	2 2%	1 1%
I tried to seek support or advice in the past, but had a bad experience	2 1%	-	2 1%	2 2%	-	-	1 1%	-	1 2%	-	-	2 1%	1 3%	1 1%	-	-	-	1 1%	1 1%	1 1%
There was no support available from anywhere I knew of	2 1%	2 2%	-	-	2 1%	-	2 2%	-	-	-	-	2 1%	-	1 1%	-	1 2%	-	1 1%	1 1%	-
My family or partner was not supportive of me receiving advice	1 *	-	1 *	1 1%	-	-	1 1%	-	-	-	-	-	-	-	-	1 1%	-	-	1 *	-
Something else	6 2%	3 4%	3 2%	2 2%	4 3%	-	* 1%	1 1%	-	5 6%	* 1%	2 2%	1 2%	-	3 5%	2 4%	-	2 2%	4 3%	1 *
Don't know	7 3%	2 3%	5 3%	4 4%	2 2%	1 2%	3 5%	2 3%	2 3%	-	4 6%	3 3%	1 5%	1 1%	2 3%	1 1%	2 4%	4 3%	4 4%	2 2%

ComRes

Prepared by ComRes

Page 84

Table 76

Q.7 You previously said that you did not seek advice or support from anyone when you were decreasing your consumption of alcohol or drugs. For which, if any, of the following reasons did you not seek advice or support? Base: All respondents with children aged 16 or under who decreased alcohol or drug consumption but did not seek advice from anyone

Currently Use -Currently Use -Currently Use -Used to Use -Used to Use -Used to Use - Legal Alcohol (Q2) Illegal Drugs (Q2) Legal "Highs" (Q2) Alcohol (Q3) Illegal Drugs (Q3) "Highs" (Q3) Total Weekly Ever Never Unweighted base 192 284 22 24 277 288 210 270 37 23 53 241 21 273 307 8 5 15 4 Weighted base 276 175 256 19 9 25 18 255 188 243 32 19 46 218 3 20 244 246 5 I didn't need any 221 136 205 16 6 20 197 3 13 205 154 198 23 12 34 177 1 13 198 advice or support 80% 78% 80% 83% 69% 79% 80% 51% 72% 80% 82% 82% 70% 62% 73% 81% 25% 64% 81% 63 42 55 7 6 13 49 1 ۵ 53 46 55 8 10 23 39 1 51 I wanted to do it on my 11 23% 24% 22% 37% 63% 51% 20% 24% 21% 24% 23% 24% 52% 50% 18% 37% 55% 21% own 49% I felt ashamed of my 7 5 6 3 3 5 3 2 3 2 2 5 1 4 1 1% 2% 2% 2% 7% 2% 3% 2% 7% 10% 24% 7% 17% 9% 1% 38% 9% 2% alcohol consumption or drug use I was concerned my 4 4 4 2 1 4 4 4 1 4 4 2% 9% 2% 2% 3% 9% relationship with my 2% 1% 1% 21% 22% children would be at risk if I told anyone I needed help I didn't have enough 3 3 2 3 2 2 3 1% 1% 5% 4% 4% 1% time to seek support or 1% 1% 7% 3% 1% 1% 1% advice I did not know where to 3 1 3 1 2 3 3 3 1 1 2 3 1% 1% 3% 1% 2% 1% 4% 2% 1% 1% get advice or support 1% 1% from I tried to seek support 2 2 2 2 2 2 2 2 1 or advice in the past, 1% 1% 1% 1% 1% 1% 1% 2% 1% but had a bad experience 2 1% There was no support 2 2 1 2 1 1 1% 7% 3% 4% 2% available from anywhere 1% 2% 1% I knew of My family or partner 1 1 3% was not supportive of 3% me receiving advice Something else 6 3 5 6 6 3 5 1 6 6 -2% 2% 2% 2% 2% 2% 2% 2% 4% 4% 3% Don't know 7 5 7 7 7 5 7 5 1 4 3% 3% 3% 3% 3% 3% 3% 2% 5% 2% -

Absolutes/col percents



Prepared by ComRes

Page 85

Table 77

Q.7 You previously said that you did not seek advice or support from anyone when you were decreasing your consumption of alcohol or drugs. For which, if any, of the following reasons did you not seek advice or support? Base: All respondents with children aged 16 or under who decreased alcohol or drug consumption but did not seek advice from anyone

				Usage	e During	Pregnand	cy - Alco	hol (Q4)					Usage D	uring Pr	egnancy	- Illegal I	Drugs (Q	4)	
	Total	NET: Incr- eased	Incr- eased a great deal	Incr- eased a fair <u>amount</u>	NET: Decr- eased	Decr- eased a fair <u>amount</u>	Decr- eased a great deal	NET: Made no diff- erence	Made no diff- erence - I never used it before	Made no diff- erence - I cont- inued to use just as much	NET: Incr- eased	Incr- eased a great deal	Incr- eased a fair <u>amount</u>	NET: Decr- eased	Decr- eased a fair <u>amount</u>	Decr- eased a great deal	NET: Made no diff- erence	Made no diff- erence - I never used it before	Made no diff- erence - I cont- inued to use just as much
Unweighted base	307	6	2	4	283	61	222	18	5	13	-	-	-	51	9	42	250	240	10
Weighted base	276	4	1	3	257	54	203	14	4	10	-	-	-	42	8	34	229	219	10
l didn't need any advice or support	221 80%	2 58%	1 100%	1 38%	206 80%	42 77%	165 81%	12 86%	3 83%	9 87%	-	-	-	31 74%	5 63%	26 76%	186 81%	178 81%	7 78%
I wanted to do it on my own	63 23%	1 29%	-	1 43%	56 22%	14 26%	42 21%	5 37%	1 17%	5 45%	-	-	-	20 46%	5 67%	14 42%	42 19%	40 18%	3 29%
I felt ashamed of my alcohol consumption or drug use	7 2%	-	-	-	6 2%	1 2%	5 2%	1 5%	1 17%	-	-	-	-	4 10%	2 25%	2 7%	2 1%	2 1%	-
I was concerned my relationship with my children would be at risk if I told anyone I needed help	4 2%	-	-	-	2 1%	-	2 1%	2 16%	-	2 23%	-	-	-	2 5%	-	2 6%	2 1%	-	2 25%
I didn't have enough time to seek support or advice	3 1%	-	-	-	2 1%	* 1%	2 1%	1 5%	1 17%	-	-	-	-	2 4%	1 9%	1 3%	1 1%	1 1%	-
I did not know where to get advice or support from	3 1%	-	-	-	3 1%	*	3 1%	-	-	-	-	-	-	1 2%	-	1 2%	2 1%	2 1%	-
I tried to seek support or advice in the past, but had a bad experience	2 1%	-	-	-	2 1%	-	2 1%	-	-	-	-	-	-	1 2%	-	1 3%	1 *	1 *	-
There was no support available from anywhere I knew of	2 1%	-	-	-	1 *	1 2%	-	1 5%	1 17%	-	-	-	-	1 2%	1 9%	-	1 *	1 *	-
My family or partner was not supportive of me receiving advice	1 *	1 13%	-	1 19%	-	-	-	-	-	-	-	-	-	-	-	-	1 *	-	1 6%

ComRes

Prepared by ComRes

Page 86

Table 77

Q.7 You previously said that you did not seek advice or support from anyone when you were decreasing your consumption of alcohol or drugs. For which, if any, of the following reasons did you not seek advice or support? Base: All respondents with children aged 16 or under who decreased alcohol or drug consumption but did not seek advice from anyone

Usage During Pregnancy - Alcohol (Q4) Usage During Pregnancy - Illegal Drugs (Q4) Made Made no no diffdiff-Made Made no erence no erence diff--1 diff--1 erence conterence cont-Incr-Decr-NET: inued Incr-Decr-NET: - 1 inued - 1 eased Decreased Made Incr-Decr-Made to use Incrnever to use eased eased never NET: eased NET: eased no used just NET: eased NET: eased no used just а а а а Incrgreat a fair Decra fair great diffit as Incrgreat a fair Decra fair great diffit as Total eased deal amount eased amount deal erence before much eased deal amount eased amount deal erence before much 203 10 Weighted base 276 4 257 54 14 4 42 8 34 229 219 10 1 3 Something else 6 6 2 4 6 6 ---. . --2% 2% 4% 2% 3% 3% -. . Don't know 2 7 7 6 7 6 -1 _ 3% 3% 2% 3% 3% 3% 16%

ComRes

Page 87

Absolutes/col percents

Table 78

Q.7 You previously said that you did not seek advice or support from anyone when you were decreasing your consumption of alcohol or drugs. For which, if any, of the following reasons did you not seek advice or support? Base: All respondents with children aged 16 or under who decreased alcohol or drug consumption but did not seek advice from anyone

				Usage D	uring Pre	egnancy -	· Legal "I	Highs" (C	(4)				Usag	e After F	Pregnanc	y - Alcoł	nol (Q5)		
	Total	NET: Incr- eased	Incr- eased a great deal	Incr- eased a fair <u>amount</u>	NET: Decr-	Decr- eased a fair <u>amount</u>	Decr- eased a great deal	NET: Made no diff- <u>erence</u>	Made no diff- erence - I never used it before	Made no diff- erence - I cont- inued to use just as much	NET: Incr- eased	Incr- eased a great deal	Incr- eased a fair <u>amount</u>	NET: Decr- eased	Decr- eased a fair <u>amount</u>	Decr- eased a great deal	NET: Made no diff- erence	Made no diff- erence - I never used it before	Made no diff- erence - I cont- inued to use just as much
Unweighted base	307	-	-	-	24	4	20	274	265	9	59	4	55	196	86	110	49	8	41
Weighted base	276	-	-	-	22	5	18	246	240	6	55	3	53	177	77	100	41	6	35
l didn't need any advice or support	221 80%	-	-	-	16 73%	3 73%	13 73%	199 81%	195 81%	5 74%	46 83%	1 47%	45 85%	143 81%	61 79%	82 82%	30 72%	4 71%	25 72%
I wanted to do it on my own	63 23%	-	-	-	10 45%	3 57%	7 41%	50 20%	50 21%	* 7%	6 10%	-	6 11%	46 26%	20 26%	26 26%	11 26%	2 29%	9 26%
I felt ashamed of my alcohol consumption or drug use	7 2%	-	-	-	2 8%	1 27%	1 3%	5 2%	5 2%	-	3 6%	1 53%	2 3%	3 2%	-	3 3%	1 2%	1 12%	-
I was concerned my relationship with my children would be at risk if I told anyone I needed help	4 2%	-	-	-	4 20%	-	4 25%	-	-	-	-	-	-	4 2%	-	4 4%	-	-	-
I didn't have enough time to seek support or advice	3 1%	-	-	-	-	-	-	3 1%	3 1%	-	-	-	-	2 1%	1 1%	1 1%	1 2%	1 12%	-
I did not know where to get advice or support from	3 1%	-	-	-	-	-	-	3 1%	3 1%	-	1 2%	1 28%	1 1%	1 1%	-	1 1%	-	-	-
I tried to seek support or advice in the past, but had a bad experience	2 1%	-	-	-	-	-	-	2 1%	2 1%	-	-	-	-	2 1%	1 1%	1 1%	-	-	-
There was no support available from anywhere I knew of	2 1%	-	-	-	-	-	-	2 1%	2 1%	-	1 2%	-	1 2%	-	-	-	1 2%	1 12%	-
My family or partner was not supportive of me receiving advice	1 *	-	-	-	1 2%	-	1 3%	-	-	-	1 1%	-	1 1%	-	-	-	-	-	-

Prepared by ComRes

Page 88

Table 78

Q.7 You previously said that you did not seek advice or support from anyone when you were decreasing your consumption of alcohol or drugs. For which, if any, of the following reasons did you not seek advice or support? Base: All respondents with children aged 16 or under who decreased alcohol or drug consumption but did not seek advice from anyone

Usage During Pregnancy - Legal "Highs" (Q4) Made Made

	Total	NET: Incr- eased	Incr- eased a great deal	Incr- eased a fair amount	NET: Decr- eased	Decr- eased a fair amount	Decr- eased a great deal	NET: Made no diff- erence	Made no diff- erence - I never used it before	no diff- erence - I cont- inued to use just as much	NET: Incr- eased	Incr- eased a great deal	Incr- eased a fair amount	NET: Decr- eased	Decr- eased a fair amount	Decr- eased a great deal	NET: Made no diff- erence	Made no diff- erence - I never used it before	no diff- erence - I cont- inued to use just as much
Weighted base	276	-	-	-	22	5	18	246	240	6	55	3	53	177	77	100	41	6	35
Something else	6 2%	-	-	-	-	-	-	6 2%	6 3%	-	-	-	-	4 2%	-	4 4%	2 5%	-	2 6%
Don't know	7 3%	-	-	-	1 5%	-	1 6%	6 2%	4 2%	2 26%	-	-	-	5 3%	5 7%	-	2 5%	-	2 6%

Absolutes/col percents

Page 89



Table 79

Q.7 You previously said that you did not seek advice or support from anyone when you were decreasing your consumption of alcohol or drugs. For which, if any, of the following reasons did you not seek advice or support? Base: All respondents with children aged 16 or under who decreased alcohol or drug consumption but did not seek advice from anyone

				Usage	After Pre	egnancy -	Illegal D	rugs (Q5	5)				Usage A	fter Pre	gnancy -	Legal "H	lighs" (Q	5)	
	Total	NET: Incr- eased	Incr- eased a great deal	Incr- eased a fair amount	NET: Decr- eased	Decr- eased a fair amount	Decr- eased a great deal	NET: Made no diff- <u>erence</u>	Made no diff- erence - I never used it before	Made no diff- erence - I cont- inued to use just as much	NET: Incr- eased	Incr- eased a great deal	Incr- eased a fair <u>amount</u>	NET: Decr- eased	Decr- eased a fair <u>amount</u>	Decr- eased a great deal	NET: Made no diff- <u>erence</u>	Made no diff- erence - I never used it before	Made no diff- erence - I cont- inued to use just as much
Unweighted base	307	2	2	-	50	8	42	250	240	10	2	-	2	22	3	19	276	268	8
Weighted base	276	1	1	-	43	5	38	228	216	11	1	-	1	21	2	19	248	238	10
l didn't need any advice or support	221 80%	* 39%	* 39%	-	32 76%	2 52%	30 79%	185 81%	177 82%	8 72%	1 100%	-	1 100%	13 65%	1 61%	12 66%	202 81%	195 82%	8 74%
I wanted to do it on my own	63 23%	-	-	-	19 45%	3 58%	16 44%	43 19%	40 18%	3 23%	-	-	-	9 41%	1 39%	8 42%	53 21%	50 21%	3 25%
I felt ashamed of my alcohol consumption or drug use	7 2%	1 61%	1 61%	-	3 8%	1 14%	3 7%	2 1%	2 1%	1 6%	-	-	-	2 9%	-	2 10%	5 2%	4 2%	1 7%
I was concerned my relationship with my children would be at risk if I told anyone I needed help	4 2%	- , -	-	-	4 10%	-	4 12%	-	-	-	-	-	-	4 21%	-	4 23%	-	-	-
I didn't have enough time to seek support or advice	3 1%	-	-	-	2 4%	1 14%	1 3%	1 1%	1 1%	-	-	-	-	-	-	-	3 1%	3 1%	-
I did not know where to get advice or support from	3 1%	1 61%	1 61%	-	-	-	-	2 1%	2 1%	-	-	-	-	-	-	-	3 1%	3 1%	-
l tried to seek support or advice in the past, but had a bad experience	2 1%	-	-	-	1 2%	-	1 3%	1 *	1 *	-	-	-	-	-	-	-	2 1%	2 1%	:
There was no support available from anywhere I knew of	2 1%	-	-	-	1 2%	1 14%	-	1 *	1 *	-	-	-	-	-	-	-	2 1%	2 1%	-
My family or partner was not supportive of me receiving advice	1 *	-	-	-	-	-	-	1 *	-	1 5%	-	-	-	1 3%	-	1 3%	-	-	-

Prepared by ComRes



Page 90

Table 79

Q.7 You previously said that you did not seek advice or support from anyone when you were decreasing your consumption of alcohol or drugs. For which, if any, of the following reasons did you not seek advice or support? Base: All respondents with children aged 16 or under who decreased alcohol or drug consumption but did not seek advice from anyone

			Usage /	After Pre	egnancy -	Illegal D	Drugs (Q5	5)				Usage A	fter Pre	gnancy -	Legal "H	lighs" (Q	5)	
									Made									Made
								Made no	no diff- erence								Made no	no diff- erence
								diff-	- I								diff-	- I
		Incr-				Decr-	NET:	erence - I	cont- inued		Incr-				Decr-	NET:	erence - I	cont- inued
		eased			Decr-	eased	Made	never	to use		eased	Incr-		Decr-	eased	Made	never	to use
	NE		eased a fair	NET: Decr-	eased a fair	a	no diff-	used it	just as	NET: Incr-	a	eased a fair	NET: Decr-	eased a fair	a	no diff-	used it	just as
	Total eas		amount	eased	amount	great deal	erence	before	as	eased	great deal	amount	eased	amount	great deal	erence	before	much
Weighted base	276	1	-	43	5	38	228	216	11	1	-	1	21	2	19	248	238	10
Something else	6		-	-	-	-	6	4	2	-	-	-	-	-	-	6	4	2
	2%		-	-	-	-	3%	2%	15%	-	-	-	-	-	-	2%	2%	16%
Don't know	7 3%		1	-	-	-	7 3%	7 3%	* 3%	-	-	-	1 5%	-	1 6%	6 2%	6 2%	* 3%

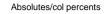
Prepared by ComRes

Page 91

Table 80

Q.8 What consequences, if any, has your usage, or otherwise, of alcohol, illegal drugs or legal "highs" had on you and your child/children? Base: All respondents with children aged 16 or under

		Ge	nder		Age			Social (Grade		Emplo Sec				Region				hildren I ousehol	
	Total	Male	Female	<u>18-34</u>	35-44	45+	AB	<u>C1</u>	<u>C2</u>	DE	Public	Pri- vate	Scot- land	North Eng- land	Mid- lands	London & South East	Wales & South West	Aged under 5	Aged 5-10	Aged 11-16
Unweighted base	575	211	364	221	209	145	208	121	94	152	129	250	46	165	143	145	76	260	259	255
Weighted base	546	215	332	194	218	135	149	137	124	136	137	252	45	151	151	124	74	234	258	252
No impact	340	120	220	99	144	96	91	90	74	85	71	161	31	97	90	69	53	138	153	168
	62%	56%	66%	51%	66%	72%	61%	65%	60%	63%	52%	64%	68%	64%	60%	56%	71%	59%	59%	67%
NET: Positive impact	103	45	58	56	33	14	32	28	24	20	30	50	3	35	29	26	10	48	50	41
	19%	21%	18%	29%	15%	11%	21%	20%	19%	14%	22%	20%	6%	23%	19%	21%	14%	21%	19%	16%
Positive emotional	57	22	35	34	18	5	19	16	10	12	17	26	2	16	22	12	5	27	30	19
impact	10%	10%	10%	17%	8%	4%	12%	12%	8%	9%	13%	10%	4%	10%	15%	9%	7%	12%	12%	8%
NET: Negative impact	52	27	24	21	20	11	13	10	17	11	19	20	2	12	14	15	9	17	35	18
	9%	13%	7%	11%	9%	8%	9%	8%	14%	8%	14%	8%	4%	8%	9%	12%	11%	7%	13%	7%
Positive impact on my ability to parent	45	23	22	20	16	9	9	11	13	13	9	18	2	15	11	13	5	20	22	19
	8%	11%	7%	10%	7%	6%	6%	8%	10%	9%	7%	7%	4%	10%	7%	11%	7%	9%	8%	8%
Positive financial	45	20	25	24	13	7	11	16	11	8	17	17	2	19	12	7	6	25	18	15
impact	8%	9%	7%	12%	6%	5%	7%	12%	9%	6%	12%	7%	4%	12%	8%	5%	7%	11%	7%	6%
Negative impact on my ability to parent	27	13	13	9	13	5	7	5	8	6	9	13	1	2	11	9	4	7	19	9
	5%	6%	4%	5%	6%	4%	5%	4%	6%	5%	6%	5%	2%	1%	7%	7%	5%	3%	7%	4%
Negative financial	24	16	8	12	8	3	9	4	8	3	10	7	*	6	5	7	5	11	16	11
impact	4%	7%	3%	6%	4%	2%	6%	3%	6%	2%	8%	3%	1%	4%	3%	6%	7%	5%	6%	4%
Negative emotional	23	13	11	13	7	4	7	3	9	4	9	11	1	6	5	8	3	9	17	10
impact	4%	6%	3%	7%	3%	3%	5%	2%	7%	3%	6%	4%	3%	4%	3%	6%	5%	4%	6%	4%
Other positive impact	12	6	6	5	2	4	4	2	2	3	3	4	1	2	3	4	1	3	8	3
	2%	3%	2%	3%	1%	3%	3%	1%	2%	3%	2%	2%	3%	1%	2%	4%	1%	1%	3%	1%
Other negative impact	9 2%	3 1%	6 2%	4 2%	4 2%	1 *	1 1%	3 3%	3 3%	1 1%	4 3%	4 2%	-	2 2%	3 2%	1 1%	3 3%	3 1%	5 2%	2 1%
Don't know	56	25	31	22	21	13	14	10	10	21	20	20	10	9	18	15	4	32	23	25
	10%	12%	9%	11%	10%	10%	9%	8%	8%	16%	14%	8%	22%	6%	12%	12%	5%	14%	9%	10%



Prepared by ComRes



Page 92

Table 81

Q.8 What consequences, if any, has your usage, or otherwise, of alcohol, illegal drugs or legal "highs" had on you and your child/children? Base: All respondents with children aged 16 or under

	Total		ently Us ohol (Q2 Ever			ently Us <u>I Drugs (</u> Ever			ently Us <u>"Highs"</u> Ever			ed to Use ohol (Q3 Ever			d to Use Drugs (Ever			o Use - ghs" (Q Ever	
Unweighted base	575	313	470	100	23	48	511	14	41	519	327	433	138	<u>39</u>	84	466	15	47	502
Weighted base	546	310	454	88	26	50	481	15	45	485	314	410	132	39	80	443	12	46	473
No impact	340	201	291	47	8	20	315	3	10	323	201	261	77	16	32	294	1	10	312
	62%	65%	64%	54%	29%	39%	66%	17%	23%	67%	64%	64%	58%	42%	40%	66%	12%	22%	66%
NET: Positive impact	103	56	93	10	13	19	82	8	21	80	65	88	15	15	29	70	6	22	77
	19%	18%	20%	11%	51%	37%	17%	55%	46%	16%	21%	21%	11%	39%	37%	16%	54%	48%	16%
Positive emotional	57	27	50	6	4	9	46	6	13	42	30	47	9	5	14	40	4	13	41
impact	10%	9%	11%	7%	17%	18%	10%	42%	29%	9%	10%	12%	7%	14%	18%	9%	33%	28%	9%
NET: Negative impact	52	32	40	11	6	9	41	3	9	41	30	33	19	6	12	38	4	9	40
	9%	10%	9%	12%	22%	17%	9%	22%	21%	8%	9%	8%	14%	15%	16%	8%	34%	20%	9%
Positive impact on my ability to parent	45 8%	25 8%	39 9%	6 7%	9 36%	11 22%	32 7%	3 22%	9 21%	34 7%	33 10%	39 10%	6 4%	12 30%	18 23%	25 6%	-	12 26%	31 7%
Positive financial	45	22	40	5	6	7	37	6	7	37	28	39	6	6	12	31	3	8	36
impact	8%	7%	9%	5%	23%	14%	8%	40%	17%	8%	9%	9%	5%	17%	15%	7%	27%	18%	8%
Negative impact on my ability to parent	27	15	19	8	1	2	24	2	4	22	13	14	12	1	3	23	1	3	22
	5%	5%	4%	9%	6%	4%	5%	14%	10%	4%	4%	3%	9%	4%	3%	5%	10%	7%	5%
Negative financial	24	17	20	4	5	6	16	1	6	18	18	20	4	5	10	13	3	6	17
impact	4%	5%	4%	4%	20%	13%	3%	8%	13%	4%	6%	5%	3%	14%	13%	3%	23%	14%	4%
Negative emotional	23	14	17	6	5	7	16	2	7	16	12	14	10	4	8	15	3	6	17
impact	4%	5%	4%	7%	19%	14%	3%	14%	15%	3%	4%	3%	7%	11%	9%	3%	23%	13%	3%
Other positive impact	12 2%	6 2%	11 2%	-	* 2%	2 5%	9 2%	2 15%	2 5%	9 2%	7 2%	11 3%	1 1%	1 3%	4 5%	6 1%	2 20%	3 6%	7 2%
Other negative impact	9 2%	3 1%	4 1%	5 6%	-	-	9 2%	-	-	9 2%	1 *	1 *	8 6%	-	-	9 2%	-	-	9 2%
Don't know	56 10%	23 8%	34 8%	20 23%	-	4 8%	45 9%	1 5%	5 11%	45 9%	20 6%	33 8%	21 16%	2 6%	8 10%	44 10%	-	6 13%	47 10%



-

Absolutes/col percents

Prepared by ComRes

Page 93

Absolutes/col percents

Parents Poll ONLINE Fieldwork : 24th-27th August 2012

Table 82

Q.8 What consequences, if any, has your usage, or otherwise, of alcohol, illegal drugs or legal "highs" had on you and your child/children? Base: All respondents with children aged 16 or under

				Usage [During P	regnancy	- Alcoho	ol (Q4)				ι	Jsage Du	ring Preg	gnancy - I	Illegal Dr	ugs (Q4)	
	Total	NET: Incr- eased	Incr- eased a great deal	Incr- eased a fair <u>amount</u>	NET: Decr- eased	Decr- eased a fair <u>amount</u>	Decr- eased a great deal	NET: Made no diff- <u>erence</u>	Made no diff- erence - I never used it <u>before</u>	Made no diff- erence - I cont- inued to use just as much	NET: Incr- eased	Incr- eased a great deal	Incr- eased a fair <u>amount</u>	NET: Decr- eased	Decr- eased a fair <u>amount</u>	Decr- eased a great deal	NET: Made no diff- <u>erence</u>	Made no diff- erence - I never used it before	Made no diff- erence - I cont- inued to use just as much
Unweighted base	575	32	12	20	335	84	251	180	84	96	7	1	6	66	13	53	452	419	33
Weighted base	546	31	13	17	314	77	237	171	75	95	5	1	4	63	16	48	429	396	33
No impact	340 62%	9 30%	4 32%	5 28%	204 65%	42 55%	161 68%	119 70%	51 68%	68 72%	* 5%	-	* 6%	26 41%	2 13%	24 51%	298 70%	277 70%	21 65%
NET: Positive impact	103 19%	14 46%	6 46%	8 46%	67 21%	22 29%	44 19%	16 9%	6 7%	10 11%	3 58%	1 100%	2 52%	24 38%	10 65%	14 30%	65 15%	61 15%	4 11%
Positive emotional impact	57 10%	11 36%	6 42%	6 32%	31 10%	11 14%	20 9%	10 6%	4 5%	6 7%	2 46%	-	2 52%	11 17%	4 26%	7 15%	38 9%	34 9%	4 11%
NET: Negative impact	52 9%	5 16%	2 15%	3 17%	24 8%	8 11%	16 7%	16 9%	8 11%	8 8%	2 37%	-	2 42%	8 13%	4 25%	4 9%	32 8%	27 7%	5 15%
Positive impact on my ability to parent	45 8%	3 11%	3 25%	-	32 10%	9 12%	23 10%	8 4%	2 3%	5 5%	-	-	-	18 29%	9 60%	9 19%	23 5%	23 6%	-
Positive financial impact	45 8%	6 19%	4 30%	2 11%	32 10%	6 8%	26 11%	4 2%	2 3%	2 2%	1 17%	1 100%	* 6%	8 13%	3 21%	5 10%	30 7%	30 8%	-
Negative impact on my ability to parent	27 5%	3 9%	1 7%	2 11%	11 3%	5 6%	6 3%	10 6%	4 6%	6 6%	-	-	-	1 2%	1 4%	1 1%	23 5%	18 4%	5 15%
Negative financial impact	24 4%	1 4%	1 8%	-	15 5%	5 6%	10 4%	6 3%	3 4%	3 3%	1 24%	-	1 27%	7 10%	3 18%	4 8%	13 3%	11 3%	1 4%
Negative emotional impact	23 4%	3 11%	2 12%	2 10%	9 3%	4 5%	6 2%	6 3%	3 4%	3 3%	1 27%	-	1 31%	3 5%	2 15%	1 2%	13 3%	12 3%	1 4%
Other positive impact	12 2%	1 4%	-	1 8%	6 2%	2 3%	3 1%	5 3%	1 1%	4 4%	2 41%	-	2 46%	2 3%	-	2 5%	7 2%	7 2%	-
Other negative impact	9 2%	-	-	-	2 1%	1 1%	2 1%	5 3%	5 7%	-	-	-	-	-	-	-	7 2%	7 2%	-
Don't know	56 10%	2 8%	1 7%	1 9%	22 7%	5 7%	17 7%	20 11%	11 14%	9 9%	-	-	-	6 10%	1 5%	6 12%	35 8%	32 8%	3 9%



Table 83

Q.8 What consequences, if any, has your usage, or otherwise, of alcohol, illegal drugs or legal "highs" had on you and your child/children? Base: All respondents with children aged 16 or under

			U	sage Dur	ing Preg	inancy - L	.egal "Hig	ghs" (Q4	ł)				Usage	After Pr	egnancy	- Alcoho	l (Q5)		
	Total	NET: Incr- eased	Incr- eased a great deal	Incr- eased a fair <u>amount</u>	NET: Decr- eased	Decr- eased a fair <u>amount</u>	Decr- eased a great deal	NET: Made no diff- <u>erence</u>	Made no diff- erence - I never used it before	Made no diff- erence - I cont- inued to use just as much	NET: Incr- eased	Incr- eased a great deal	Incr- eased a fair <u>amount</u>	NET: Decr- eased	Decr- eased a fair <u>amount</u>	Decr- eased a great deal	NET: Made no diff- <u>erence</u>	Made no diff- erence - I never used it before	Made no diff- erence - I cont- inued to use just as much
Unweighted base	575	6	2	4	39	11	28	475	442	33	93	17	76	236	106	130	212	82	130
Weighted base	546	3	1	2	37	11	27	449	414	34	94	17	77	217	99	118	196	71	125
No impact	340 62%	* 7%	-	* 12%	10 26%	1 7%	9 34%	308 69%	287 69%	22 63%	58 61%	7 41%	51 66%	133 62%	64 65%	69 59%	135 69%	46 65%	89 71%
NET: Positive impact	103 19%	3 80%	1 100%	1 66%	17 44%	6 56%	11 40%	71 16%	65 16%	6 18%	21 22%	8 45%	13 17%	53 24%	26 26%	27 23%	22 11%	7 9%	15 12%
Positive emotional impact	57 10%	2 51%	1 62%	1 45%	9 24%	2 21%	7 25%	40 9%	34 8%	6 18%	16 17%	7 42%	9 12%	23 11%	8 8%	15 13%	12 6%	4 5%	8 7%
NET: Negative impact	52 9%	* 13%	-	* 22%	6 16%	5 44%	1 4%	35 8%	30 7%	5 16%	11 11%	2 14%	8 11%	17 8%	5 5%	12 10%	17 9%	8 11%	10 8%
Positive impact on my ability to parent	45 8%	-	-	-	10 27%	3 24%	7 28%	31 7%	31 7%	-	6 6%	3 20%	2 3%	25 12%	11 12%	14 12%	11 6%	3 4%	9 7%
Positive financial impact	45 8%	1 40%	1 100%	-	4 12%	1 12%	3 12%	33 7%	33 8%	-	11 12%	4 24%	7 9%	22 10%	9 10%	13 11%	10 5%	4 5%	6 5%
Negative impact on my ability to parent	27 5%	-	-	-	1 2%	1 6%	-	22 5%	17 4%	5 15%	4 4%	1 5%	3 4%	9 4%	3 3%	6 5%	11 5%	4 6%	6 5%
Negative financial impact	24 4%	* 13%	-	* 22%	4 11%	3 32%	1 2%	16 4%	15 4%	1 4%	6 6%	2 9%	4 5%	9 4%	4 4%	5 4%	7 4%	4 5%	4 3%
Negative emotional impact	23 4%	-	-	-	5 12%	4 37%	1 2%	13 3%	11 3%	2 5%	7 7%	2 12%	5 6%	4 2%	3 3%	2 1%	7 4%	5 6%	3 2%
Other positive impact	12 2%	* 13%	-	* 22%	2 7%	-	2 9%	8 2%	8 2%	-	3 3%	2 11%	1 1%	5 2%	2 2%	3 3%	4 2%	1 1%	3 2%
Other negative impact	9 2%	-	-	-	-	-	-	7 1%	7 2%	-	2 2%	-	2 3%	1 1%	-	1 1%	3 2%	3 5%	-
Don't know	56 10%	-	-	-	6 17%	-	6 24%	36 8%	34 8%	1 3%	5 5%	-	5 6%	17 8%	6 6%	11 9%	22 11%	11 15%	11 9%

ComRes

Prepared by ComRes

Page 95

Table 84

Q.8 What consequences, if any, has your usage, or otherwise, of alcohol, illegal drugs or legal "highs" had on you and your child/children? Base: All respondents with children aged 16 or under

				Usage Af	ter Preg	nancy - Ill	egal Dru	gs (Q5)					Usage Aft	ter Pregr	nancy - Le	egal "Hig	hs" (Q5))	
	Total	NET: Incr- eased	Incr- eased a great deal	Incr- eased a fair <u>amount</u>	NET: Decr- eased	Decr- eased a fair <u>amount</u>	Decr- eased a great deal	NET: Made no diff- <u>erence</u>	Made no diff- erence - I never used it before	Made no diff- erence - I cont- inued to use just as much	NET: Incr- eased	Incr- eased a great deal	Incr- eased a fair <u>amount</u>	NET: Decr- eased	Decr- eased a fair <u>amount</u>	Decr- eased a great deal	NET: Made no diff- <u>erence</u>	Made no diff- erence - I never used it before	Made no diff- erence - I cont- inued to use just as much
Unweighted base	575	17	8	9	62	15	47	450	418	32	11	3	8	37	11	26	476	450	26
Weighted base	546	16	5	11	58	16	42	423	390	33	9	2	7	39	10	28	442	414	28
No impact	340 62%	5 33%	3 57%	2 21%	24 42%	3 20%	21 51%	297 70%	278 71%	19 58%	2 18%	-	2 24%	12 32%	1 9%	12 40%	306 69%	292 71%	15 52%
NET: Positive impact	103 19%	7 46%	1 26%	6 56%	21 37%	10 60%	12 28%	62 15%	53 14%	8 25%	6 61%	1 38%	5 69%	15 40%	7 64%	9 31%	68 15%	61 15%	8 28%
Positive emotional impact	57 10%	6 40%	1 16%	5 52%	9 16%	4 28%	5 12%	32 8%	30 8%	3 8%	4 39%	-	4 53%	11 29%	6 54%	6 20%	32 7%	30 7%	2 7%
NET: Negative impact	52 9%	2 13%	* 8%	2 16%	9 15%	4 27%	5 11%	32 8%	27 7%	5 15%	2 21%	2 62%	* 6%	6 14%	2 18%	4 13%	36 8%	31 8%	4 16%
Positive impact on my ability to parent	45 8%	3 21%	-	3 32%	13 23%	5 31%	8 20%	26 6%	20 5%	5 16%	1 15%	-	1 20%	9 24%	4 42%	5 18%	31 7%	26 6%	5 19%
Positive financial impact	45 8%	5 34%	1 26%	4 38%	7 12%	2 12%	5 12%	28 7%	27 7%	1 2%	3 37%	1 38%	3 36%	6 16%	5 45%	2 5%	30 7%	29 7%	1 2%
Negative impact on my ability to parent	27 5%	-	-	-	1 2%	1 4%	1 1%	23 5%	18 5%	4 13%	-	-	-	2 5%	1 7%	1 4%	22 5%	18 4%	4 16%
Negative financial impact	24 4%	2 10%	* 8%	1 11%	8 13%	3 19%	5 11%	12 3%	10 3%	1 5%	2 21%	2 62%	* 6%	2 6%	-	2 9%	17 4%	16 4%	1 5%
Negative emotional impact	23 4%	2 11%	* 8%	1 12%	4 7%	3 18%	1 3%	12 3%	10 3%	2 6%	2 16%	2 62%	-	3 8%	1 11%	2 7%	13 3%	12 3%	1 5%
Other positive impact	12 2%	2 12%	-	2 18%	2 4%	-	2 5%	7 2%	7 2%	-	2 20%	-	2 27%	1 1%	-	1 2%	8 2%	8 2%	-
Other negative impact	9 2%	-	-	-	-	-	-	7 2%	7 2%	-	-	-	-	-	-	-	7 2%	7 2%	-
Don't know	56 10%	1 8%	* 9%	1 7%	5 9%	-	5 12%	33 8%	32 8%	1 2%	-	-	-	7 17%	2 15%	5 18%	33 7%	32 8%	1 4%

ComRes

Prepared by ComRes

Page 96

Absolutes/col percents

Page 97

Table 85

Q.9 How concerned, if at all, are you that your child or children may consume each of the following during their lifetime?

Summary

Base: All respondents with children aged 16 or under

		Alcohol	Illegal drugs	Legal "highs"
Unweighted base		575	575	575
Weighted base		546	546	546
NET: Concerned		255 47%	377 69%	359 66%
Very concerned	(4)	98 18%	234 43%	200 37%
Fairly concerned	(3)	157 29%	142 26%	159 29%
Not very concerned	(2)	192 35%	63 11%	73 13%
Not at all concerned	(1)	80 15%	75 14%	70 13%
NET: Not concerned		272 50%	138 25%	143 26%
Don't know		20 4%	32 6%	44 8%
Mean		2.52	3.04	2.97
Standard deviation Standard error		0.96 0.04	1.08 0.05	1.05 0.05



Absolutes/col percents

Table 86

Q.9 How concerned, if at all, are you that your child or children may consume each of the following during their lifetime? Alcohol

Base: All respondents with children aged 16 or under

		Ge	nder		Age			Social	Grade		Emplo Sec	yment ctor			Region				hildren I ousehol	
	Tatal	Mala	Female	40.04	25.44	45.		64	C2	DE	Dublia	Pri-	Scot-	North Eng-	Mid-	London & South East	Wales & South	Aged under	Aged	Aged
Line and the difference	<u>Total</u>	Male	Female	18-34	35-44	45+	AB	<u>C1</u>			Public	vate	land	land	lands		West		5-10	<u>11-16</u>
Unweighted base	575	211	364	221	209	145	208	121	94	152	129	250	46	165	143	145	76	260	259	255
Weighted base	546	215	332	194	218	135	149	137	124	136	137	252	45	151	151	124	74	234	258	252
NET: Concerned	255	85	170	103	94	57	67	66	66	56	57	122	22	74	70	59	30	107	122	118
	479	6 40%	51%	53%	43%	42%	45%	48%	53%	41%	42%	49%	48%	49%	46%	47%	40%	46%	47%	47%
Very concerned (4	4) 98	32	66	43	41	14	22	27	30	19	26	49	4	27	33	23	11	45	55	37
	189	6 15%	20%	22%	19%	11%	15%	19%	25%	14%	19%	19%	9%	18%	22%	18%	15%	19%	21%	15%
Fairly concerned (3	3) 157	53	104	60	54	43	45	40	35	37	31	74	18	47	37	36	19	61	67	81
	29%	6 25%	31%	31%	25%	32%	30%	29%	29%	27%	23%	29%	39%	31%	24%	29%	25%	26%	26%	32%
Not very concerned (2	2) 192	88	104	60	78	54	60	44	40	49	53	81	14	44	54	46	33	79	87	88
	35%	6 41%	31%	31%	36%	40%	40%	32%	32%	36%	39%	32%	31%	29%	36%	37%	45%	34%	34%	35%
Not at all (1	l) 80	33	47	25	32	23	16	26	14	24	25	41	9	28	19	13	11	39	38	38
concerned	159	6 15%	14%	13%	15%	17%	11%	19%	11%	18%	18%	16%	20%	18%	12%	10%	15%	16%	15%	15%
NET: Not concerned	272	121	151	84	110	78	76	70	54	73	78	121	24	72	73	59	45	118	125	125
	50%	% 56%	45%	43%	51%	58%	51%	51%	43%	54%	57%	48%	52%	48%	48%	47%	60%	50%	49%	50%
Don't know	20 49	8 6 4%	11 3%	6 3%	13 6%	-	6 4%	1 1%	5 4%	8 6%	2 2%	8 3%	-	5 3%	8 5%	6 5%	-	9 4%	10 4%	9 4%
Mean	2.52	2.41	2.59	2.65	2.51	2.36	2.51	2.49	2.69	2.39	2.44	2.53	2.37	2.50	2.59	2.59	2.40	2.50	2.56	2.48
Standard deviation	0.96	0.94	0.97	0.98	0.98	0.89	0.89	1.02	0.98	0.96	1.01	0.99	0.92	1.00	0.99	0.92	0.92	1.00	1.00	0.93
Standard error	0.04	0.07	0.05	0.07	0.07	0.07	0.06	0.09	0.10	0.08	0.09	0.06	0.14	0.08	0.09	0.08	0.11	0.06	0.06	0.06



Page 98

Table 87

Q.9 How concerned, if at all, are you that your child or children may consume each of the following during their lifetime? Alcohol

Base: All respondents with children aged 16 or under

		Total		ently Us ohol (Q2 Ever			ently Us Drugs (Ever			ently Us "Highs" Ever			ed to Us cohol (Q: Ever			ed to Us Drugs Ever			o Use - ighs" (Q: Ever	
Unweighted base		575	313	470	100	23	48	511	14	41	519	327	433	138	39	84	466	15	47	502
Weighted base		546	310	454	88	26	50	481	15	45	485	314	410	132	39	80	443	12	46	473
NET: Concerned		255 47%	137 44%	202 44%	52 59%	15 57%	25 49%	225 47%	12 79%	33 74%	215 44%	137 44%	182 44%	72 54%	24 63%	43 53%	202 46%	12 100%	35 76%	208 44%
Very concerned	(4)	98 18%	41 13%	64 14%	33 38%	4 14%	7 14%	87 18%	8 50%	9 21%	84 17%	41 13%	51 13%	46 35%	8 22%	12 15%	80 18%	4 31%	9 19%	84 18%
Fairly concerned	(3)	157 29%	96 31%	137 30%	19 21%	11 43%	18 36%	138 29%	4 28%	24 53%	132 27%	96 31%	131 32%	26 19%	16 41%	31 38%	122 27%	8 69%	26 56%	125 26%
Not very concerned	(2)	192 35%	124 40%	179 39%	13 15%	7 26%	17 35%	171 36%	3 18%	7 15%	180 37%	128 41%	162 39%	30 23%	10 25%	28 35%	160 36%	-	8 17%	178 38%
Not at all concerned	(1)	80 15%	45 15%	66 15%	12 14%	3 10%	5 10%	72 15%	1 4%	3 7%	75 15%	45 14%	59 14%	19 14%	3 8%	8 10%	67 15%	-	2 5%	73 15%
NET: Not concerned		272 50%	169 55%	245 54%	26 29%	10 37%	23 45%	243 51%	3 21%	10 22%	255 53%	173 55%	221 54%	49 37%	13 33%	36 45%	228 51%	-	10 23%	250 53%
Don't know		20 4%	4 1%	8 2%	10 11%	2 6%	3 5%	13 3%	-	2 4%	15 3%	3 1%	7 2%	11 8%	2 4%	2 2%	13 3%	-	1 2%	14 3%
Mean		2.52	2.43	2.45	2.94	2.65	2.56	2.51	3.25	2.92	2.48	2.43	2.43	2.82	2.79	2.60	2.50	3.31	2.91	2.48
Standard deviation Standard error		0.96 0.04	0.90 0.05	0.91 0.04	1.12 0.12	0.89 0.19	0.88 0.13	0.96 0.04	0.91 0.24	0.82 0.13	0.96 0.04	0.90 0.05	0.89 0.04	1.11 0.10	0.90 0.15	0.87 0.10	0.97 0.05	0.48 0.12	0.77 0.11	0.97 0.04





Page 99

Parents Poll ONLINE Fieldwork : 24th-27th August 2012

Absolutes/col percents

Table 88

Q.9 How concerned, if at all, are you that your child or children may consume each of the following during their lifetime? Alcohol

Base: All respondents with children aged 16 or under

					Usage	During	Pregnan	cy - Alco	hol (Q4)					Usage D	uring Pr	egnancy	- Illegal	Drugs (Q	(4)	
											Made									Made
										Made no diff-	no diff- erence - I								Made no diff-	no diff- erence - I
			NET: Incr-	Incr- eased a great	Incr- eased a fair	NET: Decr-	Decr- eased a fair	Decr- eased a great	NET: Made no diff-	erence - I never used it	cont- inued to use just as	NET: Incr-	Incr- eased a great	Incr- eased a fair	NET: Decr-	Decr- eased a fair	Decr- eased a great	NET: Made no diff-	erence - I never used it	cont- inued to use just as
		<u>Total</u>	eased	_deal_	amount	eased	amount	_deal_	erence	before	much	eased	_deal_	amount	eased	amount	_deal_	erence	before	_much_
Unweighted base		575	32	12	20	335	84	251	180	84	96	7	1	6	66	13	53	452	419	33
Weighted base		546	31	13	17	314	77	237	171	75	95	5	1	4	63	16	48	429	396	33
NET: Concerned		255 47%	27 88%	13 93%	15 83%	135 43%	29 38%	106 45%	83 49%	47 62%	36 38%	5 100%	1 100%	4 100%	31 49%	9 58%	22 46%	198 46%	181 46%	18 53%
Very concerned	(4)	98 18%	10 33%	6 47%	4 22%	45 14%	9 12%	36 15%	36 21%	25 33%	11 11%	3 61%	-	3 69%	10 16%	5 29%	5 11%	74 17%	70 18%	4 12%
Fairly concerned	(3)	157 29%	17 55%	6 46%	11 62%	90 29%	20 26%	71 30%	47 28%	22 29%	25 27%	2 39%	1 100%	1 31%	21 33%	4 29%	17 35%	124 29%	111 28%	13 40%
Not very concerned	(2)	192 35%	1 4%	-	1 8%	129 41%	34 45%	95 40%	57 34%	15 20%	42 44%	-	-	-	26 40%	5 29%	21 44%	154 36%	150 38%	4 13%
Not at all concerned	(1)	80 15%	2 8%	1 7%	2 9%	48 15%	12 16%	36 15%	23 13%	8 11%	14 15%	-	-	-	5 8%	2 12%	3 7%	68 16%	58 15%	10 30%
NET: Not concerned		272 50%	4 12%	1 7%	3 17%	177 56%	46 61%	131 55%	80 47%	24 31%	56 59%	-	-	-	31 49%	7 42%	24 51%	222 52%	208 53%	14 43%
Don't know		20 4%	-	-	-	1 *	1 2%	-	8 5%	5 7%	3 3%	-	-	-	2 2%	-	2 3%	9 2%	7 2%	1 4%
Mean		2.52	3.12	3.33	2.96	2.42	2.35	2.45	2.59	2.90	2.35	3.61	3.00	3.69	2.58	2.75	2.52	2.49	2.50	2.36
Standard deviation Standard error		0.96 0.04	0.84 0.15	0.83 0.24	0.83 0.19	0.92 0.05	0.90 0.10	0.93 0.06	0.98 0.07	1.02 0.11	0.88 0.09	0.55 0.21	-	0.53 0.22	0.86 0.11	1.05 0.29	0.79 0.11	0.96 0.05	0.95 0.05	1.08 0.19



Parents Poll ONLINE Fieldwork : 24th-27th August 2012

Absolutes/col percents

Table 89

Q.9 How concerned, if at all, are you that your child or children may consume each of the following during their lifetime? Alcohol

Base: All respondents with children aged 16 or under

				I	Jsage Di	uring Pre	eqnancy -	- Legal "I	Highs" (C	24)				Usaq	e After F	Pregnanc	v - Alcol	nol (Q5)		
					0	0	0 1	0	0 .		Made			0		0	2			Made
										Made no diff-	no diff- erence - I								Made no diff-	no diff- erence - I
		Total	NET: Incr- eased	Incr- eased a great deal	Incr- eased a fair <u>amount</u>	NET: Decr- eased	Decr- eased a fair <u>amount</u>	Decr- eased a great deal	NET: Made no diff- erence	erence - I never used it before	cont- inued to use just as much	NET: Incr- eased	Incr- eased a great deal	Incr- eased a fair <u>amount</u>	NET: Decr- eased	Decr- eased a fair <u>amount</u>	Decr- eased a great deal	NET: Made no diff- erence	erence - I never used it before	cont- inued to use just as much
Unweighted base		575	6	2	4	39	11	28	475	442	33	93	17	76	236	106	130	212	82	130
Weighted base		546	3	1	2	37	11	27	449	414	34	94	17	77	217	99	118	196	71	125
NET: Concerned		255 47%	3 100%	1 100%	2 100%	25 68%	10 95%	15 57%	199 44%	179 43%	20 58%	58 62%	13 74%	45 59%	90 42%	32 33%	58 49%	93 47%	45 63%	48 38%
Very concerned	(4)	98 18%	1 20%	-	1 34%	6 16%	3 26%	3 12%	79 18%	74 18%	6 16%	24 25%	7 43%	17 22%	33 15%	10 10%	23 20%	34 17%	24 34%	10 8%
Fairly concerned	(3)	157 29%	3 80%	1 100%	1 66%	19 51%	7 68%	12 44%	120 27%	106 25%	14 42%	34 36%	5 31%	29 38%	57 26%	23 23%	34 29%	59 30%	21 29%	38 31%
Not very concerned	(2)	192 35%	-	-	-	10 26%	-	10 36%	168 37%	162 39%	5 16%	25 27%	1 7%	24 31%	95 44%	51 51%	45 38%	62 32%	13 18%	50 40%
Not at all concerned	(1)	80 15%	-	-	-	2 7%	1 5%	2 7%	70 16%	63 15%	8 22%	11 12%	3 19%	8 10%	31 14%	16 16%	16 13%	32 16%	9 12%	23 18%
NET: Not concerned		272 50%	-	-	-	12 32%	1 5%	12 43%	238 53%	225 54%	13 38%	36 38%	4 26%	32 41%	127 58%	66 67%	60 51%	94 48%	21 30%	73 58%
Don't know		20 4%	-	-	-	-	-	-	11 2%	10 2%	1 4%	-	-	-	-	-	-	9 5%	5 7%	4 3%
Mean		2.52	3.20	3.00	3.34	2.77	3.16	2.62	2.48	2.47	2.54	2.75	2.98	2.71	2.42	2.27	2.56	2.51	2.91	2.29
Standard deviation Standard error		0.96 0.04	0.48 0.19	-	0.66 0.33	0.81 0.13	0.71 0.21	0.80 0.15	0.97 0.04	0.96 0.05	1.04 0.18	0.97 0.10	1.15 0.28	0.92 0.11	0.92 0.06	0.85 0.08	0.96 0.08	0.98 0.07	1.04 0.12	0.87 0.08



Parents Poll ONLINE Fieldwork : 24th-27th August 2012

Absolutes/col percents

Table 90

Q.9 How concerned, if at all, are you that your child or children may consume each of the following during their lifetime? Alcohol

Base: All respondents with children aged 16 or under

					Usage A	After Pre	qnancy -	Illegal D	rugs (Q5	5)				Usage A	fter Pre	qnancy -	Legal "H	lighs" (Q	5)	
					0		0	0	0		Made			0		<u> </u>	0	0 .	,	Made
										Made	no diff-								Made	no diff-
										no	erence								no	erence
										diff-	- 1								diff-	- 1
				Incr-				Decr-	NET:	erence - I	cont- inued		Incr-				Decr-	NET:	erence - I	cont-
				eased	Incr-		Decr-	eased	Made	never	to use		eased	Incr-		Decr-	eased	Made	never	inued to use
			NET:	a	eased	NET:	eased	a	no	used	just	NET:	a	eased	NET:	eased	a	no	used	just
			Incr-	great	a fair	Decr-	a fair	great	diff-	it	as	Incr-	great	a fair	Decr-	a fair	great	diff-	it	as
		Total	eased	deal	amount	eased	amount	deal	erence	before	much	eased	deal	amount	eased	amount	deal	erence	before	much
Unweighted base		575	17	8	9	62	15	47	450	418	32	11	3	8	37	11	26	476	450	26
Weighted base		546	16	5	11	58	16	42	423	390	33	9	2	7	39	10	28	442	414	28
NET: Concerned		255 47%	12 77%	2 47%	10 93%	29 50%	8 52%	20 49%	195 46%	176 45%	19 57%	9 100%	2 100%	7 100%	27 70%	7 65%	20 71%	197 44%	180 43%	17 61%
Very concerned	(4)	98 18%	7 44%	1 21%	6 56%	7 11%	1 5%	6 14%	75 18%	68 17%	7 21%	4 42%	-	4 57%	8 21%	5 47%	3 11%	76 17%	69 17%	8 27%
Fairly concerned	(3)	157 29%	5 33%	1 26%	4 37%	22 39%	7 47%	15 35%	120 28%	108 28%	12 36%	5 58%	2 100%	3 43%	19 49%	2 18%	17 60%	120 27%	111 27%	9 34%
Not very concerned	(2)	192 35%	2 13%	1 23%	1 7%	22 38%	6 40%	16 38%	154 36%	149 38%	5 15%	-	-	-	9 24%	2 19%	7 26%	165 37%	161 39%	4 16%
Not at all concerned	(1)	80 15%	2 10%	2 30%	-	5 9%	1 8%	4 9%	65 15%	57 15%	8 23%	-	-	-	2 6%	2 16%	1 3%	69 16%	64 15%	5 19%
NET: Not concerned		272 50%	4 23%	3 53%	1 7%	27 47%	8 48%	20 47%	219 52%	206 53%	13 39%	-	-	-	12 30%	4 35%	8 29%	234 53%	225 54%	10 35%
Don't know		20 4%	-	-	-	2 3%	-	2 4%	9 2%	7 2%	1 4%	-	-	-	-	-	-	11 2%	10 2%	1 5%
Mean		2.52	3.12	2.39	3.48	2.54	2.50	2.55	2.50	2.49	2.58	3.42	3.00	3.57	2.84	2.97	2.80	2.47	2.46	2.72
Standard deviation Standard error		0.96 0.04	1.01 0.24	1.24 0.44	0.66 0.22	0.82 0.11	0.74 0.19	0.86 0.13	0.96 0.05	0.95 0.05	1.10 0.20	0.52 0.16	0.00 0.00	0.53 0.19	0.83 0.14	1.19 0.36	0.68 0.13	0.96 0.04	0.95 0.05	1.10 0.22



Parents Poll ONLINE Fieldwork : 24th-27th August 2012

Absolutes/col percents

Table 91

Q.9 How concerned, if at all, are you that your child or children may consume each of the following during their lifetime? Illegal drugs Base: All respondents with children aged 16 or under

		Ger	nder		Age			Social	Grade		Employ Sec				Region				hildren I ousehol	
	Total	Male	Female	18-34	35-44	45+	AB	C1	C2	DE	Public	Pri- vate	Scot- land	North Eng- land	Mid- lands	London & South East	Wales & South West	Aged under 5	Aged 5-10	Aged 11-16
Unweighted base	575	211	364	221	209	145	208	121	94	152	129	250	46	165	143	145	76	260	259	255
Weighted base	546	215	332	194	218	135	149	137	124	136	137	252	45	151	151	124	74	234	258	252
NET: Concerned	377	149	227	137	149	91	95	103	90	89	104	168	36	110	103	71	56	161	182	179
	69%	70%	69%	71%	68%	67%	64%	75%	72%	65%	76%	67%	79%	73%	68%	57%	76%	69%	71%	71%
Very concerned (4)	234	90	144	86	92	57	55	67	60	53	69	108	17	66	70	51	31	108	108	108
	43%	42%	43%	44%	42%	42%	37%	49%	48%	39%	50%	43%	38%	43%	46%	41%	42%	46%	42%	43%
Fairly concerned (3)	142	59	83	51	57	34	39	37	30	37	35	61	19	45	34	20	25	53	74	71
	26%	28%	25%	26%	26%	25%	27%	27%	24%	27%	26%	24%	41%	30%	22%	16%	34%	23%	29%	28%
Not very concerned (2)	63	23	40	18	22	22	27	8	11	16	11	29	3	16	14	24	5	26	27	30
	11%	11%	12%	9%	10%	17%	18%	6%	9%	12%	8%	11%	6%	11%	10%	19%	7%	11%	11%	12%
Not at all (1) concerned	75	32	44	27	32	17	20	18	16	21	17	39	7	19	18	21	11	32	36	27
	14%	15%	13%	14%	15%	13%	14%	13%	13%	15%	12%	16%	16%	13%	12%	17%	14%	14%	14%	11%
NET: Not concerned	138	55	83	45	54	39	47	26	27	37	28	68	10	35	32	45	16	58	63	57
	25%	26%	25%	23%	25%	29%	32%	19%	22%	27%	20%	27%	21%	23%	21%	36%	22%	25%	24%	22%
Don't know	32 6%	10 5%	21 6%	12 6%	15 7%	5 3%	7 4%	8 6%	7 6%	10 7%	5 4%	15 6%	-	6 4%	16 11%	8 6%	2 3%	15 6%	13 5%	16 6%
Mean	3.04	3.02	3.06	3.08	3.03	3.00	2.91	3.17	3.14	2.96	3.18	3.00	3.01	3.08	3.15	2.87	3.06	3.08	3.04	3.11
Standard deviation		1.09	1.07	1.08	1.09	1.07	1.07	1.06	1.07	1.10	1.05	1.12	1.04	1.04	1.06	1.17	1.05	1.09	1.07	1.02
Standard error		0.08	0.06	0.07	0.08	0.09	0.08	0.10	0.11	0.09	0.09	0.07	0.15	0.08	0.09	0.10	0.12	0.07	0.07	0.07

ComRes

Absolutes/col percents

Parents Poll ONLINE Fieldwork : 24th-27th August 2012

Table 92

Q.9 How concerned, if at all, are you that your child or children may consume each of the following during their lifetime? Illegal drugs Base: All respondents with children aged 16 or under

		Total		ently Us ohol (Q2 Ever			ently Us Drugs (Ever			ently Us <u>"Highs"</u> Ever			ed to Us cohol (Q: _Ever_			ed to Us I Drugs Ever	-		o Use - ghs" (Q Ever	
Unweighted base		575	313	470	100	23	48	511	14	41	519	327	433	138	39	84	466	15	47	502
Weighted base		546	310	454	88	26	50	481	15	45	485	314	410	132	39	80	443	12	46	473
NET: Concerned		377 69%	225 72%	318 70%	57 66%	19 71%	36 72%	333 69%	13 87%	32 72%	334 69%	222 71%	282 69%	94 71%	28 73%	63 79%	302 68%	11 96%	37 80%	322 68%
Very concerned	(4)	234 43%	129 42%	193 42%	40 46%	11 41%	18 37%	211 44%	8 52%	20 44%	209 43%	131 42%	166 40%	68 51%	18 46%	35 43%	195 44%	7 58%	22 49%	207 44%
Fairly concerned	(3)	142 26%	96 31%	125 28%	17 20%	8 30%	18 35%	122 25%	5 35%	13 29%	125 26%	91 29%	116 28%	26 20%	10 27%	29 36%	106 24%	4 38%	15 32%	114 24%
Not very concerned	(2)	63 11%	37 12%	55 12%	8 9%	4 14%	7 13%	55 12%	* 3%	3 7%	59 12%	44 14%	55 13%	8 6%	4 11%	7 9%	53 12%	* 4%	2 4%	59 12%
Not at all concerned	(1)	75 14%	38 12%	64 14%	11 13%	2 9%	5 10%	68 14%	1 4%	6 12%	69 14%	40 13%	57 14%	18 14%	3 7%	6 7%	66 15%	-	6 12%	69 14%
NET: Not concerned		138 25%	76 24%	119 26%	19 22%	6 23%	12 23%	123 26%	1 7%	9 19%	128 26%	84 27%	112 27%	26 20%	7 18%	13 16%	119 27%	* 4%	7 16%	127 27%
Don't know		32 6%	10 3%	17 4%	11 13%	2 6%	3 5%	25 5%	1 6%	4 9%	23 5%	8 2%	16 4%	12 9%	4 9%	4 4%	22 5%	-	2 3%	24 5%
Mean		3.04	3.05	3.02	3.13	3.10	3.04	3.04	3.44	3.13	3.02	3.02	2.99	3.20	3.23	3.21	3.02	3.54	3.21	3.03
Standard deviation Standard error		1.08 0.05	1.03 0.06	1.07 0.05	1.11 0.12	0.99 0.21	0.98 0.14	1.09 0.05	0.77 0.21	1.05 0.17	1.09 0.05	1.05 0.06	1.07 0.05	1.10 0.10	0.96 0.16	0.91 0.10	1.11 0.05	0.60 0.15	1.02 0.15	1.10 0.05



Parents Poll ONLINE Fieldwork : 24th-27th August 2012

Absolutes/col percents

Table 93

Q.9 How concerned, if at all, are you that your child or children may consume each of the following during their lifetime? Illegal drugs Base: All respondents with children aged 16 or under

					Usage	During	Pregnan	cy - Alco	hol (Q4)					Usage D	uring Pr	egnancy	- Illegal	Drugs (Q	(4)	
											Made									Made
										Made	no diff-								Made	no diff-
										no	erence								no	erence
										diff-	- I cont-								diff-	-
				Incr-				Decr-	NET:	erence - I	inued		Incr-				Decr-	NET:	erence - I	cont- inued
				eased	Incr-		Decr-	eased	Made	never	to use		eased	Incr-		Decr-	eased	Made	never	to use
			NET:	а	eased	NET:	eased	а	no	used	just	NET:	а	eased	NET:	eased	а	no	used	just
		Total	Incr- eased	great deal	a fair amount	Decr- eased	a fair amount	great deal	diff- erence	it before	as much	Incr- eased	great deal	a fair amount	Decr- eased	a fair amount	great deal	diff- erence	it before	as much
Unweighted base		575	32	12	20	335	84	251	180	84	96	7	1	6	66	13	53	452	419	33
Weighted base		546	31	13	17	314	77	237	171	75	95	5	1	4	63	16	48	429	396	33
NET: Concerned		377 69%	17 53%	6 42%	11 62%	220 70%	52 68%	168 71%	126 74%	57 76%	69 72%	5 100%	1 100%	4 100%	47 75%	11 70%	37 77%	295 69%	275 69%	21 63%
Very concerned	(4)	234	8	4	4	140	30	110	76	40	37	*	-	*	26	7	19	192	178	14
		43%	25%	28%	23%	45%	40%	46%	45%	53%	38%	10%	-	11%	41%	46%	40%	45%	45%	41%
Fairly concerned	(3)	142 26%	9 28%	2 14%	7 39%	80 26%	21 28%	59 25%	50 29%	18 24%	32 34%	4 90%	1 100%	4 89%	21 34%	4 24%	18 37%	103 24%	96 24%	7 21%
Not very concerned	(2)	63 11%	3 10%	1 10%	2 9%	43 14%	9 12%	34 14%	15 9%	2 3%	13 13%	-	-	-	6 9%	4 26%	2 4%	54 13%	53 13%	2 5%
Not at all concerned	(1)	75 14%	8 25%	6 41%	2 12%	44 14%	15 19%	29 12%	20 12%	10 13%	10 11%	-	-	-	4 7%	1 4%	4 8%	63 15%	54 14%	9 28%
NET: Not concerned		138 25%	11 34%	7 51%	4 21%	86 27%	24 31%	63 26%	35 21%	12 16%	23 24%	-	-	-	10 16%	5 30%	6 12%	118 27%	107 27%	11 33%
Don't know		32 6%	4 12%	1 7%	3 17%	7 2%	1 2%	6 3%	9 5%	6 7%	3 3%	-	-	-	6 9%	-	6 12%	16 4%	14 4%	1 4%
Mean		3.04	2.61	2.31	2.87	3.03	2.90	3.08	3.13	3.25	3.03	3.10	3.00	3.11	3.20	3.13	3.23	3.03	3.05	2.79
Standard deviation Standard error		1.08 0.05	1.19 0.23	1.36 0.41	1.01 0.24	1.08 0.06	1.14 0.13	1.06 0.07	1.03 0.08	1.06 0.12	1.00 0.10	0.34 0.13	-	0.36 0.15	0.91 0.12	0.95 0.26	0.91 0.13	1.10 0.05	1.08 0.05	1.29 0.23



Absolutes/col percents

Page 106

Table 94

Q.9 How concerned, if at all, are you that your child or children may consume each of the following during their lifetime? Illegal drugs Base: All respondents with children aged 16 or under

					Usage Du	uring Pre	egnancy -	- Legal "	Highs" (C	Q4)				Usag	e After F	Pregnanc	y - Alcol	hol (Q5)		
			NET: Incr-	Incr- eased a great	Incr- eased a fair	NET: Decr-	Decr- eased a fair	Decr- eased a great	NET: Made no diff-	Made no diff- erence - I never used it	Made no diff- erence - I cont- inued to use just as	NET: Incr-	Incr- eased a great	Incr- eased a fair	NET: Decr-	Decr- eased a fair	Decr- eased a great	NET: Made no diff-	Made no diff- erence - I never used it	Made no diff- erence - I cont- inued to use just as
Unweighted base		<u>Total</u>	eased	2	amount	eased 39	amount	 28	erence 475	before 442	<u>much</u> 33	eased 93	<u>deal</u> 17	amount 76	<u>eased</u> 236	amount 106	<u>deal</u> 130	erence 212	before 82	_much_
0		575	6	2	4		11													130
Weighted base		546	3	1	2	37	11	27	449	414	34	94	17	77	217	99	118	196	71	125
NET: Concerned		377 69%	3 87%	1 100%	2 78%	31 81%	9 82%	22 81%	306 68%	287 69%	19 57%	67 71%	12 72%	54 71%	147 68%	65 66%	82 69%	141 72%	50 70%	90 72%
Very concerned	(4)	234 43%	1 40%	-	1 66%	19 50%	7 62%	12 46%	196 44%	184 44%	13 37%	38 40%	8 48%	29 38%	101 47%	39 40%	62 53%	84 43%	36 50%	48 38%
Fairly concerned	(3)	142 26%	2 47%	1 100%	* 12%	12 31%	2 20%	9 35%	110 24%	103 25%	7 20%	29 31%	4 23%	25 33%	46 21%	26 26%	20 17%	57 29%	15 20%	42 34%
Not very concerned	(2)	63 11%	* 13%	-	* 22%	2 6%	1 13%	1 3%	58 13%	56 14%	2 5%	11 11%	-	11 14%	30 14%	17 17%	13 11%	20 10%	4 6%	16 13%
Not at all concerned	(1)	75 14%	-	-	-	3 9%	1 5%	3 10%	65 15%	55 13%	10 29%	12 13%	4 23%	8 11%	36 17%	15 15%	21 18%	24 12%	12 16%	12 10%
NET: Not concerned		138 25%	* 13%	-	* 22%	5 14%	2 18%	3 13%	123 27%	112 27%	11 34%	23 24%	4 23%	19 25%	66 31%	32 32%	34 29%	44 23%	16 22%	29 23%
Don't know		32 6%	-	-	-	2 4%	-	2 6%	20 4%	16 4%	3 10%	5 5%	1 5%	4 5%	4 2%	2 2%	2 2%	11 6%	5 7%	6 5%
Mean		3.04	3.27	3.00	3.45	3.29	3.38	3.24	3.02	3.04	2.71	3.03	3.02	3.03	2.99	2.92	3.05	3.08	3.13	3.06
Standard deviation Standard error		1.08 0.05	0.80 0.33	-	1.16 0.58	0.94 0.15	0.94 0.28	0.96 0.18	1.10 0.05	1.08 0.05	1.31 0.23	1.04 0.11	1.26 0.31	1.00 0.12	1.14 0.07	1.10 0.11	1.18 0.10	1.04 0.07	1.14 0.13	0.98 0.09



Parents Poll ONLINE Fieldwork : 24th-27th August 2012

Absolutes/col percents

Table 95

Q.9 How concerned, if at all, are you that your child or children may consume each of the following during their lifetime? Illegal drugs Base: All respondents with children aged 16 or under

					Usage A	After Pre	gnancy -	Illegal D	orugs (Q5	5)				Usage A	fter Pre	gnancy -	Legal "H	lighs" (Q	5)	
										Made no	Made no diff- erence								Made no	Made no diff- erence
				Incr-				Decr-	NET:	diff- erence - I	- I cont- inued		Incr-				Decr-	NET:	diff- erence - I	- I cont- inued
		Total	NET: Incr- eased	eased a great deal	Incr- eased a fair amount	NET: Decr- eased	Decr- eased a fair amount	eased a great deal	Made no diff- erence	never used it before	to use just as much	NET: Incr- eased	eased a great deal	Incr- eased a fair amount	NET: Decr- eased	Decr- eased a fair amount	eased a great deal	Made no diff- erence	never used it before	to use just as much
Unweighted base		575	17	8	9	62	15	47	450	418	32	11	3	8	37	11	26	476	450	26
Weighted base		546	16	5	11	58	16	42	423	390	33	9	2	7	39	10	28	442	414	28
NET: Concerned		377 69%	15 95%	5 100%	10 93%	43 75%	10 64%	33 79%	290 69%	268 69%	22 66%	9 100%	2 100%	7 100%	27 70%	8 74%	19 68%	305 69%	285 69%	20 71%
Very concerned	(4)	234 43%	7 44%	3 60%	4 36%	27 46%	8 47%	19 46%	186 44%	168 43%	18 56%	6 63%	2 62%	4 64%	18 47%	6 56%	12 43%	194 44%	177 43%	17 61%
Fairly concerned	(3)	142 26%	8 51%	2 40%	6 57%	16 28%	3 17%	14 32%	104 25%	100 26%	3 10%	3 37%	1 38%	3 36%	9 23%	2 18%	7 25%	111 25%	108 26%	3 10%
Not very concerned	(2)	63 11%	1 5%	-	1 7%	5 8%	3 19%	2 4%	56 13%	51 13%	4 13%	-	-	-	2 6%	2 21%	-	59 13%	55 13%	4 13%
Not at all concerned	(1)	75 14%	-	-	-	4 8%	1 5%	4 8%	62 15%	56 14%	6 17%	-	-	-	6 16%	1 5%	6 19%	61 14%	57 14%	3 12%
NET: Not concerned		138 25%	1 5%	-	1 7%	9 16%	4 24%	5 13%	117 28%	107 27%	10 30%	-	-	-	8 21%	3 26%	6 19%	120 27%	113 27%	7 25%
Don't know		32 6%	-	-	-	6 10%	2 12%	4 9%	16 4%	14 4%	1 4%	-	-	-	4 9%	-	4 12%	18 4%	16 4%	1 5%
Mean		3.04	3.39	3.60	3.28	3.26	3.21	3.27	3.02	3.01	3.09	3.63	3.62	3.64	3.11	3.24	3.05	3.03	3.02	3.25
Standard deviation Standard error		1.08 0.05	0.60 0.15	0.54 0.19	0.62 0.21	0.94 0.12	1.01 0.27	0.93 0.14	1.10 0.05	1.09 0.05	1.21 0.22	0.51 0.15	0.63 0.37	0.52 0.18	1.13 0.19	1.01 0.30	1.20 0.24	1.08 0.05	1.08 0.05	1.12 0.22



Parents Poll ONLINE Fieldwork : 24th-27th August 2012

Absolutes/col percents

Table 96

Q.9 How concerned, if at all, are you that your child or children may consume each of the following during their lifetime? Legal "highs" Base: All respondents with children aged 16 or under

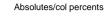
		Ge	nder		Age			Social	Grade		Emplo Sec				Region				hildren I ousehol	
	Total	Male	Female	18-34	35-44	45+	AB	C1	C2	DE	Public	Pri- vate	Scot- land	North Eng- land	Mid- lands	London & South East	Wales & South West	Aged under 5	Aged 5-10	Aged 11-16
Unweighted base	575	211	364	221	209	145	208	121	94	152	129	250	46	165	143	145	76	260	259	255
Weighted base	546	215	332	194	218	135	149	137	124	136	137	252	45	151	151	124	74	234	258	252
NET: Concerned	359	137	222	135	138	87	87	98	90	83	96	162	35	103	99	71	52	157	174	169
	66%	64%	67%	69%	63%	64%	59%	72%	73%	61%	70%	64%	77%	68%	65%	57%	70%	67%	67%	67%
Very concerned (4)	200	76	125	75	79	47	48	58	55	39	61	89	16	57	57	43	28	94	94	90
	37%	35%	38%	38%	36%	35%	32%	42%	44%	29%	45%	35%	35%	38%	37%	35%	37%	40%	37%	36%
Fairly concerned (3)	159	61	98	60	59	40	39	40	36	44	35	73	19	46	42	28	24	63	80	79
	29%	28%	30%	31%	27%	30%	26%	29%	29%	32%	25%	29%	42%	30%	28%	22%	33%	27%	31%	31%
Not very concerned (2)	73	29	44	20	27	25	32	13	11	17	19	31	3	22	17	22	9	28	30	39
	13%	13%	13%	10%	13%	19%	22%	9%	9%	12%	14%	12%	7%	15%	11%	18%	12%	12%	12%	15%
Not at all (1) concerned	70	30	40	25	29	17	19	19	10	22	16	36	7	19	17	16	11	27	33	26
	13%	14%	12%	13%	13%	13%	13%	13%	8%	16%	12%	14%	16%	13%	11%	13%	14%	12%	13%	10%
NET: Not concerned	143	59	85	45	56	42	52	31	21	39	36	67	10	41	34	38	19	55	63	65
	26%	27%	26%	23%	26%	31%	35%	23%	17%	29%	26%	27%	23%	27%	23%	31%	26%	24%	25%	26%
Don't know	44 8%	19 9%	25 7%	15 8%	24 11%	6 4%	10 7%	8 6%	12 10%	14 10%	5 4%	23 9%	-	7 5%	19 12%	15 12%	3 4%	22 9%	21 8%	18 7%
Mean	2.97	2.93	3.00	3.03	2.97	2.90	2.83	3.07	3.21	2.82	3.07	2.94	2.97	2.98	3.04	2.89	2.97	3.05	2.99	2.99
Standard deviation	1.05	1.07	1.04	1.04	1.07	1.04	1.06	1.06	0.96	1.08	1.06	1.07	1.04	1.04	1.04	1.09	1.06	1.05	1.04	1.00
Standard error	0.05	0.08	0.06	0.07	0.08	0.09	0.08	0.10	0.10	0.09	0.09	0.07	0.15	0.08	0.09	0.10	0.12	0.07	0.07	0.06



Table 97

Q.9 How concerned, if at all, are you that your child or children may consume each of the following during their lifetime? Legal "highs" Base: All respondents with children aged 16 or under

		Total		rently Us ohol (Q2 Ever			ently Us Drugs			rently Us "Highs" Ever			ed to Us cohol (Q Ever			ed to Us I Drugs Ever			o Use - ghs" (Q Ever	
Unweighted base		575	313	470	100	23	48	511	14	41	519	327	433	138	39	84	466	15	47	502
Weighted base		546	310	454	88	26	50	481	15	45	485	314	410	132	39	80	443	12	46	473
NET: Concerned		359 66%	215 69%	303 67%	55 63%	18 69%	33 67%	318 66%	13 88%	34 77%	316 65%	217 69%	273 67%	86 65%	27 70%	59 74%	291 66%	11 96%	38 82%	309 65%
Very concerned	(4)	200 37%	109 35%	162 36%	37 42%	7 28%	15 29%	181 38%	8 51%	13 28%	182 37%	109 35%	142 34%	58 44%	14 35%	25 31%	171 39%	7 58%	15 32%	181 38%
Fairly concerned	(3)	159 29%	106 34%	140 31%	19 21%	11 41%	19 38%	138 29%	6 37%	22 48%	134 28%	108 34%	131 32%	27 21%	14 35%	34 43%	120 27%	4 38%	23 50%	127 27%
Not very concerned	(2)	73 13%	43 14%	63 14%	10 12%	1 3%	5 11%	68 14%	1 4%	4 9%	68 14%	45 14%	59 14%	14 10%	1 3%	6 7%	62 14%	-	3 7%	64 14%
Not at all concerned	(1)	70 13%	32 10%	59 13%	11 12%	-	3 5%	66 14%	1 5%	2 5%	68 14%	35 11%	53 13%	17 13%	1 1%	5 6%	63 14%	-	2 5%	67 14%
NET: Not concerned		143 26%	76 24%	122 27%	21 24%	1 3%	8 16%	133 28%	1 9%	6 14%	136 28%	80 26%	112 27%	31 23%	2 5%	11 13%	125 28%	-	6 12%	131 28%
Don't know		44 8%	20 6%	30 7%	11 13%	7 28%	9 18%	29 6%	* 3%	4 10%	34 7%	16 5%	25 6%	16 12%	10 25%	10 13%	26 6%	* 4%	3 6%	33 7%
Mean		2.97	3.00	2.95	3.06	3.33	3.10	2.96	3.38	3.10	2.95	2.98	2.94	3.09	3.39	3.14	2.96	3.61	3.15	2.96
Standard deviation Standard error		1.05 0.05	0.99 0.06	1.04 0.05	1.09 0.12	0.58 0.13	0.86 0.13	1.07 0.05	0.83 0.23	0.80 0.13	1.07 0.05	1.00 0.06	1.04 0.05	1.10 0.10	0.67 0.12	0.84 0.10	1.08 0.05	0.51 0.14	0.79 0.12	1.08 0.05





Prepared by ComRes

Page 109

Parents Poll ONLINE Fieldwork : 24th-27th August 2012

Absolutes/col percents

Table 98

Q.9 How concerned, if at all, are you that your child or children may consume each of the following during their lifetime? Legal "highs" Base: All respondents with children aged 16 or under

					Usage	During	Pregnan	cy - Alco	hol (Q4)					Usage D	uring Pr	egnancy	- Illegal	Drugs (Q	(4)	
										Made no diff-	Made no diff- erence - I								Made no diff-	Made no diff- erence - I
		Total	NET: Incr- eased	Incr- eased a great deal	Incr- eased a fair amount	NET: Decr- eased	Decr- eased a fair amount	Decr- eased a great deal	NET: Made no diff- erence	erence - I never used it before	cont- inued to use just as much	NET: Incr- eased	Incr- eased a great deal	Incr- eased a fair amount	NET: Decr- eased	Decr- eased a fair amount	Decr- eased a great deal	NET: Made no diff- erence	erence - I never used it before	cont- inued to use just as much
Unweighted base		575	32	12	20	335	84	251	180	84	96	7	1	6	66	13	53	452	419	33
Weighted base		546	31	13	17	314	77	237	171	75	95	5	1	4	63	16	48	429	396	33
NET: Concerned		359 66%	21 68%	11 80%	10 59%	204 65%	46 60%	158 67%	121 71%	55 73%	66 69%	4 87%	1 100%	3 86%	45 71%	11 70%	34 72%	281 66%	260 66%	21 63%
Very concerned	(4)	200 37%	7 23%	4 30%	3 17%	111 35%	25 33%	86 36%	74 43%	38 50%	36 37%	3 61%	-	3 69%	17 28%	5 35%	12 25%	167 39%	154 39%	12 37%
Fairly concerned	(3)	159 29%	14 45%	7 50%	7 42%	93 30%	21 27%	72 31%	47 28%	17 22%	31 32%	1 26%	1 100%	1 16%	28 44%	5 35%	22 47%	114 27%	106 27%	8 25%
Not very concerned	(2)	73 13%	1 4%	-	1 8%	50 16%	11 15%	39 16%	20 12%	4 5%	16 16%	1 13%	-	1 14%	4 6%	1 7%	3 6%	67 16%	66 17%	2 5%
Not at all concerned	(1)	70 13%	5 17%	3 20%	2 14%	43 14%	13 17%	30 12%	19 11%	9 12%	10 10%	-	-	-	4 7%	1 4%	4 8%	58 14%	51 13%	7 21%
NET: Not concerned		143 26%	7 21%	3 20%	4 22%	93 29%	24 32%	68 29%	38 22%	13 17%	25 27%	1 13%	-	1 14%	8 13%	2 11%	7 14%	126 29%	117 30%	9 26%
Don't know		44 8%	3 11%	-	3 19%	17 5%	6 8%	11 5%	12 7%	8 10%	4 4%	-	-	-	10 15%	3 19%	7 14%	22 5%	19 5%	4 11%
Mean		2.97	2.83	2.90	2.76	2.92	2.82	2.95	3.11	3.24	3.01	3.48	3.00	3.55	3.09	3.25	3.04	2.96	2.96	2.88
Standard deviation Standard error		1.05 0.05	1.03 0.19	1.08 0.31	1.02 0.25	1.06 0.06	1.12 0.13	1.04 0.07	1.02 0.08	1.05 0.12	1.00 0.10	0.80 0.30	-	0.84 0.34	0.85 0.11	0.83 0.24	0.87 0.13	1.07 0.05	1.06 0.05	1.21 0.22



Parents Poll ONLINE Fieldwork : 24th-27th August 2012

Absolutes/col percents

Table 99

Q.9 How concerned, if at all, are you that your child or children may consume each of the following during their lifetime? Legal "highs" Base: All respondents with children aged 16 or under

					Usage Du	uring Pre	gnancy -	- Legal "	Highs" (C	24)				Usag	e After I	Pregnanc	y - Alcol	nol (Q5)		
		_Total	NET: Incr- eased	Incr- eased a great deal	Incr- eased a fair <u>amount</u>	NET: Decr- eased	Decr- eased a fair <u>amount</u>	Decr- eased a great deal	NET: Made no diff- <u>erence</u>	Made no diff- erence - I never used it before	Made no diff- erence - I cont- inued to use just as much	NET: Incr- eased	Incr- eased a great deal	Incr- eased a fair <u>amount</u>	NET: Decr- eased	Decr- eased a fair <u>amount</u>	Decr- eased a great deal	NET: Made no diff- <u>erence</u>	Made no diff- erence - I never used it before	Made no diff- erence - I cont- inued to use just as much
Unweighted base		575	6	2	4	39	11	28	475	442	33	93	17	76	236	106	130	212	82	130
Weighted base		546	3	1	2	37	11	27	449	414	34	94	17	77	217	99	118	196	71	125
NET: Concerned		359 66%	3 87%	1 100%	2 78%	28 74%	10 89%	18 68%	294 66%	272 66%	22 64%	66 70%	13 77%	53 68%	140 65%	63 63%	78 66%	134 68%	48 67%	86 68%
Very concerned	(4)	200 37%	1 20%	-	1 34%	11 29%	4 38%	7 26%	175 39%	163 39%	13 37%	34 36%	9 51%	26 33%	78 36%	31 31%	47 40%	78 40%	35 49%	43 35%
Fairly concerned	(3)	159 29%	2 67%	1 100%	1 45%	17 45%	5 51%	11 42%	119 27%	110 26%	9 27%	32 34%	4 26%	27 35%	62 29%	32 32%	30 26%	56 28%	13 19%	42 34%
Not very concerned	(2)	73 13%	-	-	-	6 15%	1 11%	4 17%	66 15%	65 16%	2 5%	14 15%	-	14 18%	28 13%	15 15%	14 12%	27 14%	6 9%	21 16%
Not at all concerned	(1)	70 13%	-	-	-	3 7%	-	3 10%	61 14%	54 13%	7 21%	10 11%	4 23%	6 8%	35 16%	13 13%	22 19%	22 11%	11 15%	12 9%
NET: Not concerned		143 26%	-	-	-	8 22%	1 11%	7 27%	127 28%	118 29%	9 25%	24 25%	4 23%	20 26%	63 29%	27 27%	36 31%	49 25%	17 24%	32 26%
Don't know		44 8%	* 13%	-	* 22%	2 4%	-	2 6%	28 6%	24 6%	4 11%	4 5%	-	4 6%	13 6%	9 9%	4 4%	14 7%	6 9%	7 6%
Mean		2.97	3.23	3.00	3.43	3.00	3.27	2.88	2.97	2.98	2.89	3.00	3.05	2.99	2.90	2.90	2.90	3.04	3.11	2.99
Standard deviation Standard error		1.05 0.05	0.52 0.23	-	-	0.88 0.14	0.68 0.20	0.95 0.18	1.07 0.05	1.06 0.05	1.19 0.22	1.00 0.11	1.23 0.30	0.94 0.11	1.10 0.07	1.03 0.10	1.15 0.10	1.03 0.07	1.14 0.13	0.97 0.09



Parents Poll ONLINE Fieldwork : 24th-27th August 2012

Absolutes/col percents

Table 100

Q.9 How concerned, if at all, are you that your child or children may consume each of the following during their lifetime? Legal "highs" Base: All respondents with children aged 16 or under

					Usage A	After Pre	gnancy -	Illegal D	rugs (Q5	5)				Usage A	fter Pre	gnancy -	Legal "H	lighs" (Q	5)	
											Made no									Made no
										Made	diff-								Made	diff-
										no	erence								no	erence
										diff- erence	- I cont-								diff- erence	- I cont-
				Incr-				Decr-	NET:	-	inued		Incr-				Decr-	NET:	-	inued
				eased	Incr-		Decr-	eased	Made	never	to use		eased	Incr-		Decr-	eased	Made	never	to use
			NET:	а	eased	NET:	eased	а	no diff-	used	just	NET:	а	eased	NET:	eased	а	no	used	just
		Total	Incr- eased	great deal	a fair amount	Decr- eased	a fair amount	great deal	erence	it before	as much	Incr- eased	great deal	a fair amount	Decr- eased	a fair amount	great deal	diff- erence	it before	as much
Unweighted base		575	17	8	9	62	15	47	450	418	32	11	3	8	37	11	26	476	450	26
Weighted base		546	16	5	11	58	16	42	423	390	33	9	2	7	39	10	28	442	414	28
NET: Concerned		359 66%	14 91%	5 100%	9 87%	41 70%	10 64%	30 73%	278 66%	257 66%	21 63%	8 85%	2 100%	5 80%	28 71%	7 63%	21 74%	294 66%	274 66%	20 71%
Very concerned	(4)	200 37%	9 54%	3 51%	6 56%	19 33%	7 47%	12 28%	160 38%	145 37%	15 45%	5 55%	2 62%	4 53%	12 30%	4 40%	8 27%	170 39%	156 38%	14 52%
Fairly concerned	(3)	159 29%	6 37%	3 49%	3 31%	21 37%	3 17%	19 45%	118 28%	112 29%	6 18%	3 30%	1 38%	2 27%	16 41%	2 23%	14 48%	123 28%	118 29%	5 19%
Not very concerned	(2)	73 13%	1 9%	-	1 13%	3 5%	-	3 7%	65 15%	61 16%	4 13%	1 15%	-	1 20%	4 11%	3 29%	1 4%	64 14%	60 15%	4 13%
Not at all concerned	(1)	70 13%	-	-	-	4 8%	1 5%	4 8%	57 14%	54 14%	3 10%	-	-	-	3 9%	1 8%	3 9%	58 13%	55 13%	3 12%
NET: Not concerned		143 26%	1 9%	-	1 13%	7 13%	1 5%	6 15%	123 29%	115 29%	8 24%	1 15%	-	1 20%	8 20%	4 37%	4 14%	122 28%	115 28%	7 25%
Don't know		44 8%	-	-	-	10 17%	5 31%	5 12%	22 5%	18 5%	5 14%	-	-	-	4 9%	-	4 12%	26 6%	25 6%	1 5%
Mean		2.97	3.45	3.51	3.43	3.16	3.54	3.04	2.95	2.94	3.13	3.40	3.62	3.32	3.02	2.96	3.04	2.98	2.96	3.15
Standard deviation Standard error		1.05 0.05	0.67 0.16	0.56 0.20	0.75 0.25	0.90 0.12	0.87 0.24	0.89 0.14	1.07 0.05	1.06 0.05	1.08 0.20	0.78 0.23	0.63 0.37	0.86 0.30	0.93 0.16	1.05 0.32	0.90 0.18	1.06 0.05	1.06 0.05	1.10 0.22



Absolutes/col percents

Page 113

Table 101

Q.10 Which, if any, of the following do you intend to do, or have already done, with the aim of limiting your children's consumption of each of the following? Summary

Base: All respondents with children aged 16 or under

	Alcohol	Illegal drugs	Legal "highs"
Unweighted base	575	575	575
Weighted base	546	546	546
NET: Any	467 85%	457 84%	450 82%
Enforcing tough discipline	125 23%	165 30%	137 25%
Educating them about the consequences of using or consuming it	301 55%	310 57%	296 54%
Openly communicating with my children	343 63%	333 61%	311 57%
Monitoring their peer group	145 27%	155 28%	148 27%
Monitoring their online and social networking usage	119 22%	129 24%	122 22%
Instilling good morals	285 52%	274 50%	248 45%
None of these, and I do intend to do something to limit my children's consumption	45 8%	54 10%	58 11%
None of these, and I do not intend to do anything to limit my	34 6%	35 6%	37 7%

children's consumption



Parents Poll ONLINE Fieldwork : 24th-27th August 2012

Absolutes/col percents

Table 102

Q.10 Which, if any, of the following do you intend to do, or have already done, with the aim of limiting your children's consumption of each of the following? Alcohol

Base: All respondents with children aged 16 or under

		Ge	nder		Age			Social	Grade		Emplo Sec				Region	London	Wales		hildren l ousehol	
	Total	Male	Female	<u>18-34</u>	35-44	45+	AB	<u>C1</u>	C2	DE	Public	Pri- vate	Scot- land	North Eng- land	Mid- lands	& South East	& South West	Aged under 5	Aged 5-10	Aged 11-16
Unweighted base	575	211	364	221	209	145	208	121	94	152	129	250	46	165	143	145	76	260	259	255
Weighted base	546	215	332	194	218	135	149	137	124	136	137	252	45	151	151	124	74	234	258	252
NET: Any	467 85%	179 83%	288 87%	163 84%	184 85%	120 89%	128 86%	117 85%	105 84%	118 86%	119 86%	213 85%	37 81%	134 89%	128 84%	102 82%	66 89%	192 82%	219 85%	221 88%
Enforcing tough discipline	125 23%	53 25%	71 21%	55 28%	51 24%	19 14%	31 21%	37 27%	26 21%	31 23%	30 22%	64 25%	9 19%	34 23%	43 29%	23 18%	16 22%	67 29%	56 22%	43 17%
Educating them about the consequences of using or consuming it	301 55%	106 5 49%	195 59%	104 54%	122 56%	74 55%	81 54%	76 55%	59 48%	85 62%	79 58%	126 50%	25 55%	73 48%	88 58%	70 56%	46 61%	134 57%	121 47%	137 54%
Openly communicating with my children	343 63%	128 60%	215 65%	123 64%	133 61%	87 64%	85 57%	99 72%	71 57%	89 65%	79 57%	157 62%	31 67%	90 60%	92 61%	76 61%	55 74%	145 62%	156 61%	161 64%
Monitoring their peer group	145 27%	47 5 22%	99 30%	56 29%	70 32%	20 15%	35 24%	42 30%	28 23%	40 29%	31 22%	72 29%	10 23%	39 26%	36 24%	36 29%	23 32%	73 31%	63 24%	58 23%
Monitoring their online and social networking usage	119 22%	36 5 17%	83 25%	53 27%	49 23%	17 13%	28 19%	36 27%	24 19%	31 23%	31 22%	51 20%	10 22%	30 20%	34 23%	27 22%	17 23%	55 23%	60 23%	46 18%
Instilling good morals	285 52%	102 5 47%	183 55%	99 51%	121 56%	65 48%	69 46%	79 57%	57 46%	80 59%	64 46%	128 51%	29 65%	85 56%	72 48%	60 48%	39 53%	126 54%	129 50%	129 51%
None of these, and I do intend to do something to limit my children's consumption	45 8%	19 9%	26 8%	18 9%	19 9%	8 6%	12 8%	14 11%	15 12%	4 3%	12 9%	23 9%	5 12%	9 6%	14 9%	12 10%	4 6%	26 11%	20 8%	13 5%
None of these, and I do not intend to do anything to limit my children's consumption	34 6%	17 5 8%	18 5%	13 7%	14 6%	7 5%	9 6%	6 5%	4 4%	15 11%	7 5%	16 7%	3 7%	8 5%	10 6%	9 8%	4 6%	16 7%	20 8%	17 7%



Absolutes/col percents

Page 115

Table 103

Q.10 Which, if any, of the following do you intend to do, or have already done, with the aim of limiting your children's consumption of each of the following? Alcohol

Base: All respondents with children aged 16 or under

	Total					ently Us Drugs (Ever			ently Us "Highs" Ever			d to Use ohol (Q: Ever			d to Us Drugs			o Use - ghs" (Q _Ever_	
Unweighted base	575	313	470	100	23	48	511	14	41	519	327	433	138	39	84	466	15	47	502
Weighted base	546	310	454	88	26	50	481	15	45	485	314	410	132	39	80	443	12	46	473
NET: Any	467 85%	276 89%	403 89%	62 71%	26 100%	46 92%	409 85%	15 100%	41 92%	412 85%	281 90%	366 89%	100 76%	38 99%	77 97%	371 84%	12 100%	44 95%	400 85%
Enforcing tough discipline	125 23%	65 21%	104 23%	20 23%	8 30%	16 33%	104 22%	6 38%	14 32%	107 22%	70 22%	94 23%	31 23%	12 30%	27 33%	95 21%	4 32%	16 35%	106 22%
Educating them about the consequences of using or consuming it	301 55%	177 57%	257 57%	43 49%	16 59%	28 56%	268 56%	10 63%	21 47%	273 56%	186 59%	240 58%	61 46%	27 69%	50 63%	242 55%	5 43%	22 47%	265 56%
Openly communicating with my children	343 63%	202 65%	303 67%	39 44%	20 76%	35 70%	302 63%	9 61%	27 60%	310 64%	212 68%	275 67%	67 51%	34 88%	60 75%	270 61%	4 34%	26 57%	301 64%
Monitoring their peer group	145 27%	77 25%	123 27%	22 25%	10 39%	19 38%	124 26%	3 21%	16 36%	127 26%	83 26%	110 27%	36 27%	17 43%	32 40%	107 24%	5 40%	16 35%	122 26%
Monitoring their online and social networking usage	119 22%	71 23%	106 23%	13 14%	6 21%	8 16%	108 22%	1 8%	7 15%	109 22%	72 23%	95 23%	24 18%	10 27%	19 23%	94 21%	2 19%	9 19%	104 22%
Instilling good morals	285 52%	168 54%	242 53%	43 49%	5 21%	16 31%	261 54%	3 21%	16 36%	261 54%	179 57%	230 56%	55 42%	19 49%	44 55%	233 53%	3 28%	21 47%	252 53%
None of these, and I do intend to do something to limit my children's consumption	45 8%	21 7%	35 8%	9 11%	-	1 3%	42 9%	-	2 5%	42 9%	22 7%	30 7%	14 11%	* 1%	1 2%	41 9%	-	2 5%	40 9%
None of these, and I do not intend to do anything to limit my children's consumption	34 6%	13 4%	17 4%	16 18%	-	3 5%	30 6%	-	1 3%	31 6%	11 3%	14 4%	18 14%	-	2 2%	31 7%	-	-	33 7%



Absolutes/col percents

Parents Poll ONLINE Fieldwork : 24th-27th August 2012

Table 104

Q.10 Which, if any, of the following do you intend to do, or have already done, with the aim of limiting your children's consumption of each of the following? Alcohol

Base: All respondents with children aged 16 or under

				Usage [During P	regnancy	- Alcoho	ol (Q4)				ι	Jsage Du	ring Pre	gnancy -	Illegal Di	rugs (Q4	.)	
	Total	NET: Incr- eased	Incr- eased a great deal	Incr- eased a fair <u>amount</u>	NET: Decr- eased	Decr- eased a fair <u>amount</u>	Decr- eased a great deal	NET: Made no diff- <u>erence</u>	Made no diff- erence - I never used it before	Made no diff- erence - I cont- inued to use just as much	NET: Incr- eased	Incr- eased a great deal	Incr- eased a fair amount	NET: Decr- eased	Decr- eased a fair <u>amount</u>	Decr- eased a great deal	NET: Made no diff- <u>erence</u>	Made no diff- erence - I never used it <u>before</u>	inued to use just as
Unweighted base	575	32	12	20	335	84	251	180	84	96	7	1	6	66	13	53	452	419	33
Weighted base	546	31	13	17	314	77	237	171	75	95	5	1	4	63	16	48	429	396	33
NET: Any	467 85%	31 100%	13 100%	17 100%	284 90%	68 89%	216 91%	140 82%	56 75%	84 88%	5 100%	1 100%	4 100%	60 96%	15 98%	45 95%	369 86%	339 86%	30 91%
Enforcing tough discipline	125 23%	6 19%	4 33%	1 8%	74 24%	18 23%	56 24%	38 22%	18 23%	20 21%	3 55%	-	3 63%	18 29%	5 34%	13 28%	91 21%	85 22%	6 18%
Educating them about the consequences of using or consuming it	301 55%	12 39%	7 51%	5 29%	198 63%	42 55%	156 66%	87 51%	38 50%	49 52%	2 35%	1 100%	1 26%	42 66%	11 74%	30 64%	240 56%	226 57%	13 40%
Openly communicating with my children	343 63%	15 49%	9 65%	6 36%	223 71%	51 66%	172 73%	99 58%	39 51%	60 63%	-	-	-	53 83%	13 82%	40 84%	274 64%	252 64%	22 67%
Monitoring their peer group	145 27%	7 23%	3 24%	4 23%	95 30%	19 25%	75 32%	42 24%	18 23%	24 25%	-	-	-	24 38%	5 34%	19 40%	113 26%	102 26%	11 33%
Monitoring their online and social networking usage	119 22%	8 25%	2 17%	6 32%	80 26%	13 17%	68 28%	30 18%	13 17%	18 19%	1 28%	-	1 31%	17 27%	4 25%	13 28%	96 22%	93 24%	3 10%
Instilling good morals	285 52%	14 44%	8 56%	6 35%	188 60%	38 50%	150 63%	79 46%	32 43%	47 49%	1 25%	-	1 28%	39 61%	4 25%	35 73%	229 53%	217 55%	11 33%
None of these, and I do intend to do something to limit my children's consumption	45 8%	-	-	-	20 6%	5 7%	15 6%	19 11%	12 15%	7 8%	-	-	-	1 2%	-	1 3%	39 9%	37 9%	3 9%
None of these, and I do not intend to do anything to limit my children's consumption	34 6%	-	-	-	10 3%	4 5%	6 3%	12 7%	8 10%	4 4%	-	-	-	2 2%	* 2%	1 2%	20 5%	20 5%	-

ComRes

Absolutes/col percents

Parents Poll ONLINE Fieldwork : 24th-27th August 2012

Table 105

Q.10 Which, if any, of the following do you intend to do, or have already done, with the aim of limiting your children's consumption of each of the following? Alcohol

Base: All respondents with children aged 16 or under

			U	lsage Dur	ing Prea	nancy - L	eqal "Hi	ghs" (Q4	1)				Usage	After Pr	egnancy	- Alcoho	l (Q5)		
	Total	NET: Incr- eased	Incr- eased a great deal	Incr- eased a fair amount	NET: Decr- eased	Decr- eased a fair <u>amount</u>	Decr- eased a great deal	NET: Made no diff- <u>erence</u>	Made no diff- erence - I never used it <u>before</u>	Made no diff- erence - I cont- inued to use just as much	NET: Incr- eased	Incr- eased a great deal	Incr- eased a fair amount	NET: Decr- eased	Decr- eased a fair amount	Decr- eased a great deal	NET: Made no diff- <u>erence</u>	Made no diff- erence - I never used it <u>before</u>	Made no diff- erence - I cont- inued to use just as much
Unweighted base	575	6	2	4	39	11	28	475	442	33	93	17	76	236	106	130	212	82	130
Weighted base	546	3	1	2	37	11	27	449	414	34	94	17	77	217	99	118	196	71	125
NET: Any	467 85%	3 100%	1 100%	2 100%	35 94%	11 100%	24 91%	388 86%	357 86%	31 90%	84 90%	15 91%	69 89%	203 94%	91 92%	112 95%	157 80%	52 73%	106 84%
Enforcing tough discipline	125 23%	-	-	-	14 36%	3 32%	10 38%	98 22%	94 23%	4 12%	21 23%	7 42%	14 19%	51 24%	20 20%	32 27%	44 22%	18 26%	25 20%
Educating them about the consequences of using or consuming it	301 55%	1 22%	1 38%	* 12%	20 53%	4 34%	16 61%	255 57%	246 59%	9 27%	58 62%	7 41%	51 67%	136 63%	55 56%	81 68%	99 50%	34 48%	65 52%
Openly communicating with my children	343 63%	1 38%	1 62%	* 22%	22 60%	6 54%	17 62%	298 66%	278 67%	19 56%	58 61%	8 47%	50 64%	161 74%	72 73%	89 75%	115 59%	34 48%	81 65%
Monitoring their peer group	145 27%	1 27%	-	1 45%	14 36%	5 46%	9 32%	122 27%	112 27%	11 31%	28 30%	3 17%	25 32%	63 29%	25 26%	38 32%	49 25%	17 24%	32 26%
Monitoring their online and social networking usage	119 22%	1 20%	-	1 34%	8 22%	6 54%	2 9%	105 23%	100 24%	5 16%	24 26%	2 10%	22 29%	56 26%	20 20%	36 30%	38 19%	10 14%	28 22%
Instilling good morals	285 52%	* 7%	-	* 12%	20 53%	4 40%	16 59%	244 54%	232 56%	12 35%	51 54%	6 34%	45 58%	134 62%	53 53%	81 69%	92 47%	35 48%	57 46%
None of these, and I do intend to do something to limit my children's consumption	45 8%	-	-	-	1 3%	-	1 4%	40 9%	37 9%	3 9%	6 7%	2 9%	5 6%	10 5%	7 7%	4 3%	24 12%	12 17%	12 10%
None of these, and I do not intend to do anything to limit my children's consumption	34 6%	-	-	-	1 3%	-	1 4%	20 5%	20 5%	* 1%	3 3%	-	3 4%	3 2%	1 1%	2 2%	15 8%	8 11%	7 6%



Absolutes/col percents

Parents Poll ONLINE Fieldwork : 24th-27th August 2012

Table 106

Q.10 Which, if any, of the following do you intend to do, or have already done, with the aim of limiting your children's consumption of each of the following? Alcohol

Base: All respondents with children aged 16 or under

				Usage Af	ter Preg	nancy - Ill	egal Dru	ugs (Q5)					Usage Af	ter Pregi	nancy - Le	egal "Hig	ghs" (Q5)	
	Total	NET: Incr- eased	Incr- eased a great deal	Incr- eased a fair amount	NET: Decr- eased	Decr- eased a fair amount	Decr- eased a great deal	NET: Made no diff- <u>erence</u>	Made no diff- erence - I never used it before	Made no diff- erence - I cont- inued to use just as much	NET: Incr- eased	Incr- eased a great deal	Incr- eased a fair amount	NET: Decr- eased	Decr- eased a fair amount	Decr- eased a great deal	NET: Made no diff- erence	Made no diff- erence - I never used it <u>before</u>	Made no diff- erence - I cont- inued to use just as much
Unweighted base	575	17	8	9	62	15	47	450	418	32	11	3	8	37	11	26	476	450	26
Weighted base	546	16	5	11	58	16	42	423	390	33	9	2	7	39	10	28	442	414	28
NET: Any	467 85%	14 90%	4 70%	11 100%	55 96%	16 100%	39 94%	364 86%	334 86%	29 88%	9 100%	2 100%	7 100%	36 94%	10 100%	26 92%	380 86%	356 86%	25 88%
Enforcing tough discipline	125 23%	7 43%	* 9%	6 60%	19 32%	4 26%	14 35%	88 21%	84 22%	4 11%	5 58%	2 78%	4 51%	14 36%	5 50%	9 31%	93 21%	90 22%	3 11%
Educating them about the consequences of using or consuming it	301 55%	10 61%	2 40%	8 72%	36 63%	5 34%	31 75%	241 57%	225 58%	16 48%	4 47%	1 38%	3 51%	24 63%	8 77%	17 58%	253 57%	240 58%	12 44%
Openly communicating with my children	343 63%	8 53%	2 47%	6 56%	48 83%	11 71%	36 87%	271 64%	253 65%	18 54%	2 22%	* 17%	2 24%	27 71%	7 70%	20 71%	293 66%	279 67%	13 48%
Monitoring their peer group	145 27%	2 10%	1 22%	* 4%	25 43%	3 20%	22 52%	112 26%	97 25%	14 43%	5 49%	* 17%	4 60%	14 36%	1 14%	13 45%	119 27%	108 26%	11 40%
Monitoring their online and social networking usage	119 22%	2 13%	1 13%	1 14%	14 24%	3 20%	11 26%	99 23%	92 24%	7 20%	1 16%	* 17%	1 16%	7 18%	3 25%	5 16%	106 24%	100 24%	5 19%
Instilling good morals	285 52%	5 32%	2 30%	4 33%	36 63%	4 22%	32 78%	228 54%	219 56%	9 27%	2 27%	* 17%	2 30%	22 56%	3 27%	19 66%	241 55%	233 56%	8 29%
None of these, and I do intend to do something to limit my children's consumption	45 8%	2 10%	2 30%	:	1 2%	-	1 3%	39 9%	35 9%	3 10%	-	-	-	1 3%	-	1 4%	41 9%	38 9%	3 12%
None of these, and I do not intend to do anything to limit my children's consumption	34 6%	-	-	-	1 2%	-	1 3%	20 5%	20 5%	* 1%	-	-	-	1 3%	-	1 4%	20 5%	20 5%	-



Absolutes/col percents

Parents Poll ONLINE Fieldwork : 24th-27th August 2012

Table 107

Q.10 Which, if any, of the following do you intend to do, or have already done, with the aim of limiting your children's consumption of each of the following? Illegal drugs

Base: All respondents with children aged 16 or under

		Ge	nder		Age			Social	Grade		Emplo Sec				Region				hildren l ousehol	
												Pri-	Scot-	North Eng-	Mid-	London & South	Wales & South	Aged under	Aged	Aged
	Total	Male	Female	18-34	35-44	45+	AB	C1	C2	DE	Public	vate	land	land	lands	East	West	5	5-10	<u>11-16</u>
Unweighted base	575	211	364	221	209	145	208	121	94	152	129	250	46	165	143	145	76	260	259	255
Weighted base	546	215	332	194	218	135	149	137	124	136	137	252	45	151	151	124	74	234	258	252
NET: Any	457 84%	177 83%	280 84%	157 81%	182 83%	118 88%	123 83%	113 82%	103 83%	118 87%	114 83%	210 83%	36 80%	130 86%	124 82%	101 82%	66 89%	186 80%	211 82%	220 87%
Enforcing tough discipline	165 30%	65 30%	100 30%	75 39%	64 29%	26 19%	37 25%	48 35%	38 31%	41 30%	37 27%	83 33%	16 34%	46 31%	54 36%	27 22%	22 29%	91 39%	64 25%	63 25%
Educating them about the consequences of using or consuming it	310 57%	112 52%	198 60%	104 54%	133 61%	73 54%	85 57%	81 59%	59 48%	85 62%	78 57%	135 54%	24 53%	78 52%	86 57%	73 59%	49 66%	136 58%	130 50%	145 57%
Openly communicating with my children	333 61%	133 62%	200 60%	119 61%	126 58%	89 66%	88 59%	88 64%	72 58%	87 63%	83 61%	150 60%	30 66%	90 59%	86 57%	76 61%	51 69%	139 59%	148 58%	163 65%
Monitoring their peer group	155 28%	54 25%	102 31%	61 32%	74 34%	20 15%	39 26%	47 35%	24 20%	44 33%	34 25%	77 30%	12 27%	43 28%	37 25%	38 30%	25 33%	85 37%	66 26%	58 23%
Monitoring their online and social networking usage	129 24%	40 18%	89 27%	55 28%	57 26%	17 13%	33 22%	39 28%	23 18%	34 25%	36 26%	56 22%	13 30%	33 22%	37 24%	24 20%	21 29%	65 28%	57 22%	47 18%
Instilling good morals	274 50%	97 45%	177 53%	98 51%	115 53%	62 46%	70 47%	75 55%	57 46%	73 53%	65 47%	120 48%	28 61%	77 51%	65 43%	62 50%	42 57%	128 55%	119 46%	124 49%
None of these, and I do intend to do something to limit my children's consumption	54 10%	22 5 10%	32 10%	23 12%	22 10%	9 7%	17 11%	18 13%	15 12%	4 3%	16 12%	23 9%	7 15%	13 9%	15 10%	14 11%	4 6%	31 13%	25 10%	16 6%
None of these, and I do not intend to do anything to limit my children's consumption	35 6%	16 7%	19 6%	14 7%	14 7%	7 5%	9 6%	6 5%	6 5%	14 10%	7 5%	18 7%	2 5%	8 5%	12 8%	9 7%	4 5%	17 7%	22 8%	16 6%



Table 108

Q.10 Which, if any, of the following do you intend to do, or have already done, with the aim of limiting your children's consumption of each of the following? Illegal drugs

Base: All respondents with children aged 16 or under

	<u>Total</u>	Currently Use - Alcohol (Q2) Weekly Ever Never M 313 470 100				ently Us Drugs (Ever			ently Us <u>"Highs"</u> Ever			ed to Use ohol (Q3 Ever			ed to Us Drugs			o Use - ghs" (Q: Ever	
Unweighted base	575	313	470	100	23	48	511	14	41	519	327	433	138	39	84	466	15	47	502
Weighted base	546	310	454	88	26	50	481	15	45	485	314	410	132	39	80	443	12	46	473
NET: Any	457 84%	270 87%	393 87%	62 71%	26 98%	44 89%	401 83%	15 97%	38 85%	406 84%	272 87%	357 87%	99 75%	38 99%	76 95%	364 82%	11 96%	41 89%	394 83%
Enforcing tough discipline	165 30%	92 30%	140 31%	24 28%	12 44%	24 48%	136 28%	6 41%	19 42%	140 29%	100 32%	132 32%	32 24%	22 56%	40 50%	121 27%	3 27%	22 47%	138 29%
Educating them about the consequences of using or consuming it	310 57%	183 59%	265 58%	44 50%	16 61%	28 56%	277 58%	6 41%	19 41%	287 59%	191 61%	244 59%	66 50%	29 75%	55 69%	247 56%	3 29%	21 46%	277 59%
Openly communicating with my children	333 61%	198 64%	292 64%	40 45%	22 85%	37 75%	290 60%	11 74%	27 61%	299 62%	203 65%	265 65%	67 50%	33 86%	58 72%	262 59%	8 66%	27 58%	291 61%
Monitoring their peer group	155 28%	86 28%	131 29%	23 26%	6 21%	14 28%	138 29%	1 8%	10 22%	143 29%	94 30%	122 30%	33 25%	13 34%	29 37%	119 27%	3 23%	10 22%	138 29%
Monitoring their online and social networking usage	129 24%	75 24%	114 25%	15 17%	2 9%	9 18%	117 24%	2 12%	9 19%	117 24%	74 23%	99 24%	30 23%	8 20%	18 22%	105 24%	2 21%	9 19%	114 24%
Instilling good morals	274 50%	161 52%	231 51%	42 48%	11 43%	23 46%	244 51%	4 24%	19 42%	249 51%	175 56%	222 54%	52 39%	27 69%	55 69%	211 48%	4 34%	24 52%	239 50%
None of these, and I do intend to do something to limit my children's consumption	54 10%	29 9%	43 10%	9 11%	* 2%	3 6%	49 10%	* 3%	5 12%	48 10%	30 10%	37 9%	16 12%	* 1%	3 4%	49 11%	* 4%	5 11%	47 10%
None of these, and I do not intend to do anything to limit my children's consumption	35 6%	12 4%	18 4%	16 18%	2	3 5%	31 6%	-	1 3%	32 7%	11 4%	16 4%	17 13%	-	2 2%	30 7%	-	-	32 7%

ComRes

Page 120

Absolutes/col percents

Absolutes/col percents

Parents Poll ONLINE Fieldwork : 24th-27th August 2012

Table 109

Q.10 Which, if any, of the following do you intend to do, or have already done, with the aim of limiting your children's consumption of each of the following? Illegal drugs

Base: All respondents with children aged 16 or under

				Usage [During P	regnancy	- Alcoho	ol (Q4)				ι	Jsage Du	ring Pre	gnancy -	Illegal Di	rugs (Q4	.)	
	Total	NET: Incr- eased	Incr- eased a great deal	Incr- eased a fair amount	NET: Decr- eased	Decr- eased a fair <u>amount</u>	Decr- eased a great deal	NET: Made no diff- <u>erence</u>	Made no diff- erence - I never used it before	Made no diff- erence - I cont- inued to use just as much	NET: Incr- eased	Incr- eased a great deal	Incr- eased a fair amount	NET: Decr- eased	Decr- eased a fair amount	Decr- eased a great deal	NET: Made no diff- <u>erence</u>	Made no diff- erence - I never used it <u>before</u>	Made no diff- erence - I cont- inued to use just as much
Unweighted base	575	32	12	20	335	84	251	180	84	96	7	1	6	66	13	53	452	419	33
Weighted base	546	31	13	17	314	77	237	171	75	95	5	1	4	63	16	48	429	396	33
NET: Any	457 84%	29 93%	12 90%	17 95%	277 88%	66 87%	211 89%	139 82%	55 73%	84 88%	5 100%	1 100%	4 100%	59 93%	15 98%	44 92%	363 85%	333 84%	30 91%
Enforcing tough discipline	165 30%	8 24%	4 33%	3 18%	105 34%	29 37%	77 32%	47 28%	21 28%	26 27%	2 33%	-	2 37%	31 48%	9 58%	21 45%	124 29%	114 29%	10 30%
Educating them about the consequences of using or consuming it	310 57%	8 24%	6 47%	1 7%	204 65%	42 55%	162 68%	95 55%	42 56%	52 55%	2 36%	1 100%	1 27%	47 74%	13 86%	34 70%	247 57%	233 59%	13 40%
Openly communicating with my children	333 61%	16 53%	8 56%	9 50%	216 69%	52 68%	163 69%	95 55%	34 46%	60 63%	3 66%	-	3 75%	48 76%	13 82%	35 73%	266 62%	244 62%	22 65%
Monitoring their peer group	155 28%	5 16%	2 14%	3 17%	102 32%	18 24%	83 35%	46 27%	21 28%	26 27%	* 10%	-	* 11%	23 37%	3 22%	20 42%	123 29%	114 29%	9 27%
Monitoring their online and social networking usage	129 24%	5 16%	1 11%	4 20%	89 28%	12 16%	77 32%	34 20%	11 14%	24 25%	* 5%	-	* 6%	13 21%	-	13 28%	111 26%	102 26%	9 26%
Instilling good morals	274 50%	13 40%	5 39%	7 41%	183 58%	42 54%	141 59%	76 45%	33 43%	43 45%	1 13%	-	1 14%	43 67%	5 34%	37 78%	219 51%	203 51%	16 47%
None of these, and I do intend to do something to limit my children's consumption	54 10%	2 6%	1 10%	* 3%	29 9%	6 8%	22 9%	19 11%	12 15%	7 8%	-	-	-	3 4%	-	3 6%	46 11%	43 11%	3 9%
None of these, and I do not intend to do anything to limit my children's consumption	35 6%	* 1%	-	* 2%	8 3%	4 5%	4 2%	12 7%	9 12%	4 4%	-	-	-	2 2%	* 2%	1 2%	20 5%	20 5%	-

ComRes

Table 110

Q.10 Which, if any, of the following do you intend to do, or have already done, with the aim of limiting your children's consumption of each of the following? Illegal drugs

Base: All respondents with children aged 16 or under

			L	lsage Dur	ring Preg	nancy - L	.egal "Hi	ighs" (Q4	1)				Usage	After P	regnancy	- Alcoho	ol (Q5)		
	Total	NET: Incr- eased	Incr- eased a great deal	Incr- eased a fair amount	NET: Decr- eased	Decr- eased a fair amount	Decr- eased a great deal	NET: Made no diff- <u>erence</u>	Made no diff- erence - I never used it before	Made no diff- erence - I cont- inued to use just as much	NET: Incr- eased	Incr- eased a great deal	Incr- eased a fair amount	NET: Decr- eased	Decr- eased a fair amount	Decr- eased a great deal	NET: Made no diff- <u>erence</u>	Made no diff- erence - I never used it before	Made no diff- erence - I cont- inued to use just as much
Unweighted base	575	6	2	4	39	11	28	475	442	33	93	17	76	236	106	130	212	82	130
Weighted base	546	3	1	2	37	11	27	449	414	34	94	17	77	217	99	118	196	71	125
NET: Any	457 84%	3 87%	1 100%	2 78%	33 87%	9 87%	23 87%	383 85%	352 85%	31 90%	81 86%	15 88%	66 86%	197 91%	90 91%	107 91%	158 80%	52 73%	106 85%
Enforcing tough discipline	165 30%	2 45%	1 62%	1 34%	18 49%	6 55%	13 47%	134 30%	128 31%	6 18%	25 27%	6 33%	19 25%	79 37%	28 28%	51 43%	54 27%	18 25%	36 29%
Educating them about the consequences of using or consuming it	310 57%	1 28%	1 38%	* 22%	20 54%	5 44%	16 59%	269 60%	257 62%	12 35%	57 60%	9 50%	48 62%	136 63%	57 57%	79 67%	109 55%	36 50%	73 58%
Openly communicating with my children	333 61%	* 7%	-	* 12%	23 61%	7 64%	16 60%	287 64%	270 65%	17 48%	57 60%	10 59%	47 61%	150 69%	69 70%	81 69%	114 58%	35 50%	79 63%
Monitoring their peer group	155 28%	* 13%	-	* 22%	13 34%	1 12%	12 43%	132 29%	126 31%	6 17%	28 29%	3 16%	25 32%	73 33%	33 34%	39 33%	49 25%	16 22%	34 27%
Monitoring their online and social networking usage	129 24%	1 25%	1 62%	-	9 25%	* 2%	9 34%	114 25%	107 26%	7 19%	26 28%	2 13%	24 31%	61 28%	23 23%	38 33%	40 20%	10 5 14%	30 24%
Instilling good morals	274 50%	2 51%	1 62%	1 45%	21 57%	5 47%	16 61%	235 52%	221 53%	14 40%	51 54%	6 38%	44 58%	126 58%	50 51%	76 64%	92 47%	34 47%	58 47%
None of these, and I do intend to do something to limit my children's consumption	54 10%	* 13%	-	* 22%	4 10%	1 13%	2 9%	46 10%	43 10%	3 9%	9 10%	2 9%	8 10%	17 8%	8 8%	9 8%	24 12%	12 5 17%	12 10%
None of these, and I do not intend to do anything to limit my children's consumption	35 6%	-	-	-	1 3%	-	1 4%	20 4%	20 5%	* 1%	4 4%	* 3%	3 4%	3 1%	1 1%	2 1%	14 7%	8 5 11%	7 5%



Absolutes/col percents

Parents Poll ONLINE Fieldwork : 24th-27th August 2012

Table 111

Q.10 Which, if any, of the following do you intend to do, or have already done, with the aim of limiting your children's consumption of each of the following? Illegal drugs

Base: All respondents with children aged 16 or under

				Usage Af	ter Preg	nancy - Ill	legal Dru	ugs (Q5)				I	Jsage Af	ter Pregr	nancy - Le	egal "Hig	hs" (Q5)	
	Total	NET: Incr- eased	Incr- eased a great deal	Incr- eased a fair amount	NET: Decr- eased	Decr- eased a fair amount	Decr- eased a great deal	NET: Made no diff- <u>erence</u>	Made no diff- erence - I never used it before	Made no diff- erence - I cont- inued to use just as much	NET: Incr- eased	Incr- eased a great deal	Incr- eased a fair amount	NET: Decr- eased	Decr- eased a fair <u>amount</u>	Decr- eased a great deal	NET: Made no diff- <u>erence</u>	Made no diff- erence - I never used it before	Made no diff- erence - I cont- inued to use just as much
Unweighted base	575	17	8	9	62	15	47	450	418	32	11	3	8	37	11	26	476	450	26
Weighted base	546	16	5	11	58	16	42	423	390	33	9	2	7	39	10	28	442	414	28
NET: Any	457 84%	14 90%	4 70%	11 100%	54 93%	16 100%	38 90%	357 84%	328 84%	29 88%	9 100%	2 100%	7 100%	34 87%	9 87%	25 88%	375 85%	350 85%	25 88%
Enforcing tough discipline	165 30%	7 44%	2 44%	5 44%	27 47%	5 28%	23 54%	123 29%	114 29%	9 27%	2 25%	-	2 34%	22 57%	7 68%	15 52%	131 30%	125 30%	6 20%
Educating them about the consequences of using or consuming it	310 57%	10 61%	3 50%	7 67%	39 68%	7 46%	32 76%	250 59%	229 59%	21 63%	5 50%	1 38%	4 54%	21 54%	5 48%	16 56%	269 61%	251 61%	18 63%
Openly communicating with my children	333 61%	11 67%	2 36%	9 83%	44 77%	11 68%	33 80%	260 62%	244 63%	16 49%	6 61%	2 78%	4 55%	25 64%	6 59%	19 65%	280 63%	268 65%	12 42%
Monitoring their peer group	155 28%	2 13%	* 8%	2 16%	24 43%	3 20%	21 51%	121 29%	112 29%	9 26%	4 42%	* 17%	4 51%	13 34%	2 24%	11 38%	129 29%	125 30%	5 16%
Monitoring their online and social networking usage	129 24%	2 12%	1 24%	1 6%	15 26%	1 8%	14 34%	108 25%	101 26%	6 19%	3 37%	* 17%	3 45%	12 30%	2 16%	10 35%	109 25%	104 25%	5 18%
Instilling good morals	274 50%	6 36%	3 56%	3 26%	40 69%	7 42%	33 80%	217 51%	202 52%	15 45%	3 31%	-	3 43%	20 52%	3 27%	17 61%	236 53%	226 54%	11 38%
None of these, and I do intend to do something to limit my children's consumption	54 10%	2 10%	2 30%	-	3 5%	-	3 7%	46 11%	42 11%	3 10%	-	-	-	4 10%	1 13%	2 8%	47 11%	44 11%	3 12%
None of these, and I do not intend to do anything to limit my children's consumption	35 6%	-	-	-	1 2%	-	1 3%	20 5%	20 5%	* 1%	-	-	-	1 3%	-	1 4%	20 5%	20 5%	-

Absolutes/col percents



Absolutes/col percents

Parents Poll ONLINE Fieldwork : 24th-27th August 2012

Table 112

Q.10 Which, if any, of the following do you intend to do, or have already done, with the aim of limiting your children's consumption of each of the following? Legal "highs"

Base: All respondents with children aged 16 or under

		Gei	nder		Age			Social	Grade		Emplo Sec				Region				hildren l ousehol	
												Pri-	Scot-	North Eng-	Mid-	London & South	Wales & South	Aged under	Aged	Aged
	Total	Male	Female	18-34	35-44	45+	AB	C1	C2	DE	Public	vate	land	land	lands	East	West	5	5-10	11-16
Unweighted base	575	211	364	221	209	145	208	121	94	152	129	250	46	165	143	145	76	260	259	255
Weighted base	546	215	332	194	218	135	149	137	124	136	137	252	45	151	151	124	74	234	258	252
NET: Any	450 82%	173 81%	278 84%	154 79%	179 82%	117 87%	124 83%	111 81%	98 79%	117 86%	113 82%	209 83%	35 78%	125 83%	123 81%	103 83%	64 87%	185 79%	208 80%	214 85%
Enforcing tough discipline	137 25%	51 24%	86 26%	60 31%	53 24%	24 18%	33 22%	43 32%	26 21%	35 25%	34 25%	64 26%	12 27%	35 23%	49 32%	22 18%	20 26%	76 32%	53 21%	51 20%
Educating them about the consequences of using or consuming it	296 54%	107 50%	188 57%	99 51%	125 58%	71 53%	79 53%	74 54%	61 49%	81 60%	76 56%	129 51%	20 45%	69 46%	88 58%	71 57%	47 63%	128 55%	125 48%	133 53%
Openly communicating with my children	311 57%	119 55%	192 58%	109 56%	117 54%	85 63%	83 56%	81 59%	63 51%	84 62%	75 54%	143 57%	29 65%	79 53%	83 55%	69 56%	51 68%	135 58%	138 53%	151 60%
Monitoring their peer group	148 27%	52 24%	96 29%	61 31%	68 31%	19 14%	33 22%	45 33%	25 20%	44 33%	30 22%	75 30%	12 27%	38 25%	38 25%	35 29%	24 32%	85 36%	63 24%	53 21%
Monitoring their online and social networking usage	122 22%	43 20%	79 24%	53 27%	51 23%	18 13%	32 21%	35 26%	21 17%	34 25%	37 27%	49 19%	13 30%	30 20%	34 22%	23 19%	21 29%	67 29%	51 20%	46 18%
Instilling good morals	248 45%	81 38%	167 50%	89 46%	102 47%	58 43%	63 42%	72 53%	45 36%	68 50%	59 43%	107 43%	25 55%	69 46%	59 39%	56 45%	39 53%	116 50%	103 40%	112 44%
None of these, and I do intend to do something to limit my children's consumption	58 11%	25 12%	34 10%	26 13%	23 11%	9 7%	15 10%	19 14%	20 16%	4 3%	17 13%	24 10%	8 17%	17 12%	16 11%	12 10%	5 7%	30 13%	28 11%	21 8%
None of these, and I do not intend to do anything to limit my children's consumption	37 7%	17 8%	20 6%	14 7%	15 7%	8 6%	10 7%	7 5%	6 5%	15 11%	7 5%	19 7%	2 5%	9 6%	12 8%	9 8%	5 6%	18 8%	22 9%	17 7%



Table 113

Q.10 Which, if any, of the following do you intend to do, or have already done, with the aim of limiting your children's consumption of each of the following? Legal "highs"

Base: All respondents with children aged 16 or under

	Total					ently Us Drugs (Ever			ently Us <u>"Highs"</u> Ever			ed to Use ohol (Q3 Ever			ed to Us Drugs			o Use - ighs" (Qa Ever	
Unweighted base	575	313	470	100	23	48	511	14	41	519	327	433	138	39	84	466	15	47	502
Weighted base	546	310	454	88	26	50	481	15	45	485	314	410	132	39	80	443	12	46	473
NET: Any	450 82%	264 85%	387 85%	62 70%	23 89%	41 82%	398 83%	15 100%	37 82%	400 82%	264 84%	350 85%	99 75%	33 85%	70 87%	363 82%	12 100%	39 84%	392 83%
Enforcing tough discipline	137 25%	74 24%	116 25%	21 24%	4 16%	12 24%	122 25%	5 34%	12 27%	121 25%	80 25%	106 26%	31 24%	10 27%	23 29%	110 25%	2 18%	15 32%	119 25%
Educating them about the consequences of using or consuming it	296 54%	173 56%	253 56%	42 48%	12 47%	26 52%	266 55%	10 67%	17 38%	274 56%	178 57%	231 56%	64 49%	23 60%	48 60%	239 54%	6 52%	20 43%	266 56%
Openly communicating with my children	311 57%	182 59%	270 59%	39 45%	18 69%	29 59%	275 57%	8 52%	18 40%	286 59%	188 60%	244 59%	66 50%	27 71%	46 58%	251 57%	3 29%	19 41%	278 59%
Monitoring their peer group	148 27%	84 27%	126 28%	22 25%	6 23%	13 27%	132 27%	1 10%	8 18%	135 28%	93 30%	118 29%	30 23%	12 31%	27 34%	113 26%	2 21%	9 19%	130 27%
Monitoring their online and social networking usage	122 22%	73 24%	107 24%	14 16%	5 19%	10 21%	109 23%	1 7%	8 17%	111 23%	70 22%	94 23%	28 21%	7 19%	18 23%	97 22%	4 31%	8 17%	108 23%
Instilling good morals	248 45%	142 46%	207 46%	40 46%	4 15%	14 28%	228 47%	2 11%	14 31%	227 47%	150 48%	197 48%	51 39%	15 39%	38 47%	203 46%	2 13%	16 34%	223 47%
None of these, and I do intend to do something to limit my children's consumption	58 11%	33 11%	48 11%	9 11%	3 11%	6 11%	51 11%	-	6 14%	52 11%	37 12%	43 10%	15 11%	6 15%	8 10%	48 11%	-	7 15%	48 10%
None of these, and I do not intend to do anything to limit my children's consumption	37 7%	14 4%	19 4%	16 19%	:	3 6%	32 7%	-	2 5%	34 7%	13 4%	18 4%	18 13%	-	2 3%	31 7%	-	1 1%	33 7%

ComRes

Page 125

Absolutes/col percents

Table 114

Q.10 Which, if any, of the following do you intend to do, or have already done, with the aim of limiting your children's consumption of each of the following? Legal "highs"

Base: All respondents with children aged 16 or under

				Usage [During P	regnancy	- Alcoho	ol (Q4)				ι	Jsage Du	ring Pre	gnancy -	Illegal D	rugs (Q4	.)	
	Total	NET: Incr- eased	Incr- eased a great deal	Incr- eased a fair amount	NET: Decr- eased	Decr- eased a fair amount	Decr- eased a great deal	NET: Made no diff- <u>erence</u>	Made no diff- erence - I never used it before	Made no diff- erence - I cont- inued to use just as much	NET: Incr- eased	Incr- eased a great deal	Incr- eased a fair amount	NET: Decr- eased	Decr- eased a fair amount	Decr- eased a great deal	NET: Made no diff- <u>erence</u>	Made no diff- erence - I never used it before	Made no diff- erence - I cont- inued to use just as much
Unweighted base	575	32	12	20	335	84	251	180	84	96	7	1	6	66	13	53	452	419	33
Weighted base	546	31	13	17	314	77	237	171	75	95	5	1	4	63	16	48	429	396	33
NET: Any	450 82%	30 97%	13 97%	17 98%	269 86%	62 81%	207 87%	139 82%	56 75%	83 87%	4 90%	1 100%	4 89%	53 85%	13 81%	41 86%	363 85%	333 84%	30 90%
Enforcing tough discipline	137 25%	8 26%	5 38%	3 17%	82 26%	17 22%	65 27%	42 25%	17 22%	26 27%	* 5%	-	* 6%	19 30%	5 30%	15 31%	110 26%	103 26%	7 20%
Educating them about the consequences of using or consuming it	296 54%	8 27%	5 39%	3 18%	190 61%	41 54%	149 63%	94 55%	40 53%	54 56%	2 52%	1 100%	2 46%	38 60%	11 69%	27 57%	241 56%	225 57%	16 48%
Openly communicating with my children	311 57%	15 48%	7 50%	8 46%	197 63%	46 60%	151 64%	94 55%	36 48%	58 61%	1 18%	-	1 20%	40 63%	10 65%	30 62%	256 60%	235 59%	21 62%
Monitoring their peer group	148 27%	5 17%	4 28%	2 9%	95 30%	20 26%	75 32%	45 27%	20 27%	25 26%	1 20%	-	1 22%	21 33%	3 17%	18 38%	119 28%	110 28%	9 27%
Monitoring their online and social networking usage	122 22%	7 22%	3 21%	4 22%	84 27%	10 13%	74 31%	31 18%	11 15%	20 21%	1 14%	-	1 16%	12 19%	-	12 26%	107 25%	101 25%	6 19%
Instilling good morals	248 45%	10 31%	4 31%	6 32%	165 53%	32 42%	133 56%	70 41%	31 41%	40 41%	-	-	-	33 52%	3 19%	30 62%	205 48%	194 49%	11 33%
None of these, and I do intend to do something to limit my children's consumption	58 11%	-	-	-	35 11%	10 13%	25 10%	19 11%	10 14%	9 9%	-	-	-	8 12%	3 17%	5 10%	46 11%	43 11%	3 10%
None of these, and I do not intend to do anything to limit my children's consumption	37 7%	1 3%	* 3%	* 2%	10 3%	5 6%	5 2%	12 7%	9 12%	4 4%	* 10%	-	* 11%	2 3%	* 2%	2 4%	20 5%	20 5%	-

ComRes

Page 126

Absolutes/col percents

Table 115

Q.10 Which, if any, of the following do you intend to do, or have already done, with the aim of limiting your children's consumption of each of the following? Legal "highs"

Base: All respondents with children aged 16 or under

			L	lsage Dur	ing Prec	nancy - L	_egal "Hi	ghs" (Q4	4)				Usage	After Pr	egnancy	- Alcoho	ol (Q5)		
	Total	NET: Incr- eased	Incr- eased a great deal	Incr- eased a fair amount	NET: Decr- eased	Decr- eased a fair amount	Decr- eased a great deal	NET: Made no diff- <u>erence</u>	Made no diff- erence - I never used it <u>before</u>	Made no diff- erence - I cont- inued to use just as much	NET: Incr- eased	Incr- eased a great deal	Incr- eased a fair amount	NET: Decr- eased	Decr- eased a fair amount	Decr- eased a great deal	NET: Made no diff- <u>erence</u>	Made no diff- erence - I never used it before	inued to use just as
Unweighted base	575	6	2	4	39	11	28	475	442	33	93	17	76	236	106	130	212	82	130
Weighted base	546	3	1	2	37	11	27	449	414	34	94	17	77	217	99	118	196	71	125
NET: Any	450 82%	3 87%	1 100%	2 78%	31 82%	8 76%	23 84%	381 85%	350 85%	31 89%	78 83%	14 85%	63 82%	197 91%	90 91%	107 91%	154 5 78%	53 54%	101 81%
Enforcing tough discipline	137 25%	* 7%	-	* 12%	10 26%	3 24%	7 27%	118 26%	114 28%	4 11%	21 22%	4 24%	17 22%	62 29%	22 23%	39 33%	48 24%	16 23%	31 25%
Educating them about the consequences of using or consuming it	296 54%	2 53%	1 100%	* 22%	16 42%	1 13%	14 53%	262 58%	249 60%	13 38%	53 57%	9 50%	45 58%	129 60%	57 57%	73 62%	104 53%	33 47%	71 57%
Openly communicating with my children	311 57%	1 34%	-	1 56%	15 39%	2 22%	12 45%	277 62%	260 63%	17 48%	50 54%	8 48%	42 55%	143 66%	64 65%	79 67%	110 56%	36 50%	74 59%
Monitoring their peer group	148 27%	-	-	-	9 24%	4 33%	5 20%	129 29%	124 30%	5 16%	25 26%	3 19%	21 28%	70 32%	30 30%	40 34%	48 24%	16 22%	32 25%
Monitoring their online and social networking usage	122 22%	-	-	-	8 21%	3 30%	5 18%	111 25%	107 26%	4 11%	22 23%	4 21%	18 24%	56 26%	20 20%	36 31%	40 20%	13 5 18%	27 21%
Instilling good morals	248 45%	-	-	-	16 42%	1 7%	15 57%	220 49%	209 50%	11 32%	44 47%	5 27%	40 51%	113 52%	46 46%	68 57%	86 44%	33 46%	53 42%
None of these, and I do intend to do something to limit my children's consumption	58 11%	-	-	-	5 13%	3 24%	2 9%	47 11%	44 11%	3 10%	10 11%	2 9%	9 11%	17 8%	8 8%	9 8%	28 5 14%	11 5 15%	17 14%
None of these, and I do not intend to do anything to limit my children's consumption	37 7%	* 13%	-	* 22%	2 5%	-	2 7%	20 5%	20 5%	* 1%	6 6%	1 5%	5 6%	3 1%	1 1%	2 1%	14 5 7%	8 5 11%	7 5%

Absolutes/col percents

Absolutes/col percents

Parents Poll ONLINE Fieldwork : 24th-27th August 2012

Table 116

Q.10 Which, if any, of the following do you intend to do, or have already done, with the aim of limiting your children's consumption of each of the following? Legal "highs"

Base: All respondents with children aged 16 or under

				Usage Af	ter Preg	nancy - II	egal Dru	ıgs (Q5)				I	Jsage Af	er Pregr	nancy - Lo	egal "Hig	ghs" (Q5)	
	Total	NET: Incr- eased	Incr- eased a great deal	Incr- eased a fair amount	NET: Decr- eased	Decr- eased a fair amount	Decr- eased a great deal	NET: Made no diff- <u>erence</u>	Made no diff- erence - I never used it before	Made no diff- erence - I cont- inued to use just as much	NET: Incr- eased	Incr- eased a great deal	Incr- eased a fair amount	NET: Decr- eased	Decr- eased a fair amount	Decr- eased a great deal	NET: Made no diff- <u>erence</u>	Made no diff- erence - I never used it before	Made no diff- erence - I cont- inued to use just as much
Unweighted base	575	17	8	9	62	15	47	450	418	32	11	3	8	37	11	26	476	450	26
Weighted base	546	16	5	11	58	16	42	423	390	33	9	2	7	39	10	28	442	414	28
NET: Any	450 82%	11 71%	3 62%	8 75%	53 93%	15 96%	38 91%	354 84%	328 84%	26 80%	9 95%	2 100%	6 94%	35 89%	10 94%	25 88%	371 84%	349 84%	21 77%
Enforcing tough discipline	137 25%	4 26%	1 14%	3 32%	18 31%	2 12%	16 38%	108 25%	104 27%	3 10%	1 7%	-	1 9%	18 45%	6 57%	12 41%	111 25%	108 26%	3 10%
Educating them about the consequences of using or consuming it	296 54%	7 47%	2 43%	5 49%	36 63%	7 42%	29 71%	241 57%	221 57%	20 61%	4 47%	1 22%	4 56%	20 51%	5 50%	15 52%	259 59%	243 59%	17 59%
Openly communicating with my children	311 57%	6 37%	2 36%	4 37%	40 70%	10 60%	31 73%	250 59%	237 61%	14 42%	1 7%	-	1 9%	23 58%	6 57%	17 59%	271 61%	261 63%	9 34%
Monitoring their peer group	148 27%	1 8%	* 8%	1 9%	23 40%	3 16%	20 49%	117 28%	108 28%	9 26%	* 4%	-	* 6%	12 31%	2 15%	11 37%	125 28%	121 29%	5 16%
Monitoring their online and social networking usage	122 22%	1 7%	* 8%	1 6%	17 29%	3 20%	14 33%	99 23%	94 24%	5 15%	3 32%	2 62%	1 22%	9 22%	-	9 30%	104 24%	101 24%	4 13%
Instilling good morals	248 45%	3 18%	2 31%	1 11%	31 54%	2 14%	29 69%	205 48%	197 51%	8 24%	2 24%	* 17%	2 27%	18 45%	2 23%	15 53%	218 49%	212 51%	6 21%
None of these, and I do intend to do something to limit my children's consumption	58 11%	4 27%	2 38%	2 21%	2 4%	-	2 6%	48 11%	42 11%	6 19%	-	-	-	2 6%	-	2 8%	51 11%	44 11%	7 23%
None of these, and I do not intend to do anything to limit my children's consumption	37 7%	* 3%	-	* 4%	2 3%	1 4%	1 3%	20 5%	20 5%	* 1%	* 5%	-	* 6%	2 5%	1 6%	1 4%	20 5%	20 5%	-