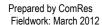
Q1 Whose responsibility do you think it is, if anyone's, to ensure that children are prevented from accessing pornographic content on the internet on a web-enabled device (this includes laptops, desktop computers, mobile phones, iPads etc.)?

Base: All Respondents

Unweighted Total Weighted Total
Parents
Internet Service Providers
Mobile phone network providers
The Government
Regulatory bodies
Children themselves
Other (please specify)
None of the above
Not stated
NET - Providers

			AGE			Ge	nder	Region													
Total	18-34	35-44	45-54	55-64	65+	Male	Female	Ang lia	Bor der	Cent ral	Gram pian	Gran ada	HTV West	HTV Wales	Meri dian	London	Scott ish	Tyne Tees	Uls ter	York shire	West Coun try
519	56	64	127	165	106	265	253	50	3	57	4	41	18	19	57	161	15	9	9	42	31
519	66	71	119	149	113	261	257	41	2	63	1	48	13	16	58	174	12	12	11	36	32
100%	100%	100%	100%	100%	100%	100%	100%	100%	100%	100%	100%	100%	100%	100%	100%	100%	100%	100%	100%	100%	100%
513	65	71	118	148	110	257	255	41	2	62	1	48	13	15	57	170	12	12	11	36	32
99%	98%	100%	99%	99%	97%	98%	99%	100%	100%	98%	100%	100%	100%	99%	99%	98%	99%	100%	100%	100%	100%
433	44	56	98	132	103	204	228	30	2	49	1	36	11	8	47	155	11	10	10	31	29
84%	66%	79%	82%	89%	91%	78%	89%	74%	100%	79%	100%	76%	84%	54%	82%	89%	95%	85%	92%	86%	91%
372	34	48	89	116	87	176	196	27	2	34	1	32	8	7	42	129	11	12	10	29	28
72%	51%	66%	74%	77%	77%	67%	76%	66%	100%	55%	75%	67%	64%	48%	72%	74%	89%	99%	92%	79%	89%
309	31	46	65	95	72	140	169	20	2	36	1	32	7	8	31	100	10	9	9	24	20
60%	47%	65%	55%	64%	63%	54%	66%	49%	90%	57%	75%	68%	54%	50%	53%	58%	86%	76%	86%	66%	63%
339	22	47	73	110	86	153	185	22	1	38	1	30	8	9	33	113	11	8	11	30	24
65%	34%	65%	62%	74%	76%	59%	72%	54%	71%	60%	100%	63%	58%	57%	58%	65%	91%	67%	98%	81%	75%
182	23	19	42	55	42	102	78	7	1	26	*	15	3	9	21	54	7	2	7	18	10
35%	35%	27%	36%	37%	37%	39%	30%	18%	71%	42%	25%	32%	22%	59%	37%	31%	60%	15%	66%	51%	32%
42 8%	2 3%	2 3%	11 9%	10 7%	16 14%	18 7%	24 9%	-	-	3 5%	-	7 16%	1 7%	1 7%	8 13%	13 8%	3 23%	2 14%	-	2 5%	2 6%
-	-	-	-	-	-	-	-	-	-	-	-	-	-	-	-	-	-	-	-	-	-
1 *	-	-	-	-	1 1%	1	-	-	-	-	-	-	-	-	-	1 1%	-	-	-	-	-
438	47	59	98	132	103	207	230	31	2	49	1	36	11	8	47	156	11	12	10	32	29
84%	70%	82%	82%	89%	91%	79%	90%	76%	100%	79%	100%	76%	84%	54%	82%	90%	95%	99%	92%	89%	91%
374	35	53	77	114	95	168	206	28	2	46	1	33	8	9	36	123	11	9	11	31	27
72%	52%	75%	64%	76%	85%	64%	80%	69%	100%	74%	100%	69%	58%	57%	62%	71%	91%	76%	98%	84%	84%



NET - Regulator/legislator

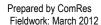


Q1 Whose responsibility do you think it is, if anyone's, to ensure that children are prevented from accessing pornographic content on the internet on a web-enabled device (this includes laptops, desktop computers, mobile phones, iPads etc.)?

Base: All Respondents

Unweighted Total Weighted Total
Parents
Internet Service Providers
Mobile phone network providers
The Government
Regulatory bodies
Children themselves
Other (please specify)
None of the above
Not stated
NET - Providers

				De	nominatio	on				CHURCHMANSHIP									
Total	Angl ican	Bapt ist	Indep endent	Metho dist	New Chur ches	Pente costal	Roman Cath olic	URC	Other	Anglo- Cath olic	Broad	Cath olic	Charis matic	Evan gelical	Liberal	Low Church	Ortho dox	Radical	Don't know
519	137	73	62	30	37	49	28	8	95	10	23	13	72	148	14	16	6	12	5
519	144	42	31	48	30	48	148	12	17	10	19	60	70	116	14	14	5	9	3
100%	100%	100%	100%	100%	100%	100%	100%	100%	100%	100%	100%	100%	100%	100%	100%	100%	100%	100%	100%
513	141	42	31	48	30	47	148	12	16	10	19	60	69	115	14	14	5	9	2
99%	98%	99%	100%	100%	97%	98%	100%	100%	96%	100%	100%	100%	99%	100%	100%	100%	100%	100%	69%
433	117	36	24	41	28	42	121	10	14	8	16	59	62	97	13	12	4	7	3
84%	81%	86%	77%	87%	92%	88%	82%	88%	82%	79%	87%	99%	88%	84%	92%	81%	88%	76%	85%
372	104	32	19	38	24	39	95	10	12	8	13	43	56	88	8	11	4	3	3
72%	72%	75%	60%	80%	78%	82%	64%	88%	73%	79%	71%	73%	79%	76%	55%	75%	88%	37%	85%
309	76	26	18	29	17	29	100	4	11	3	13	43	53	69	9	7	3	6	1
60%	53%	62%	56%	60%	57%	61%	68%	38%	63%	33%	70%	73%	75%	59%	63%	46%	59%	64%	22%
339	90	29	19	33	19	36	95	6	11	2	13	54	56	75	11	8	5	6	2
65%	63%	70%	61%	70%	62%	76%	64%	50%	65%	21%	69%	91%	80%	65%	79%	54%	100%	69%	54%
182	56	16	9	19	10	13	53	1	6	3	10	12	19	24	4	4	2	3	2
35%	39%	37%	27%	40%	32%	27%	36%	13%	37%	33%	53%	20%	27%	21%	32%	28%	45%	36%	48%
42 8%	9 7%	2 4%	4 13%	-	3 11%	6 12%	16 11%	-	2 9%	1 12%	2 12%	11 19%	18 26%	16 14%	2 17%	1 8%	2 33%	1 9%	-
	-	-	-	-	-	-	-	-	-	-	-	-	-	-	-	-	-	-	-
1	1 1%	-	-	-	-	-	-	-	-	-	-	-	-	-	-	-	-	-	-
438	119	37	25	43	28	42	121	10	14	9	16	59	63	100	13	13	4	7	3
84%	82%	88%	79%	90%	92%	88%	82%	88%	82%	90%	87%	99%	90%	86%	92%	92%	88%	76%	85%
374	95	32	22	35	22	39	111	7	12	3	13	54	60	84	11	8	5	6	2
72%	66%	75%	69%	73%	73%	82%	75%	63%	74%	33%	70%	91%	85%	73%	81%	55%	100%	71%	54%



NET - Regulator/legislator

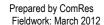


Q1 Whose responsibility do you think it is, if anyone's, to ensure that children are prevented from accessing pornographic content on the internet on a web-enabled device (this includes laptops, desktop computers, mobile phones, iPads etc.)?

Base: All Respondents

Unweighted Total Weighted Total
Parents
Internet Service Providers
Mobile phone network providers
The Government
Regulatory bodies
Children themselves
Other (please specify)
None of the above
Not stated
NET - Providers

	CHILDI	REN	Pornogra Regulat		Governmer force ISPs conte	to block	Pay more for	or opt-ins	Churches s		Effectiver waters	
Total	Yes	No	Opt -in	Opt -out	Yes	No	Yes	No	Yes	No	Yes	No
519	125	384	471	29	406	52	290	143	404	51	40	415
519	153	356	458	41	388	68	296	145	417	41	40	412
100%	100%	100%	100%	100%	100%	100%	100%	100%	100%	100%	100%	100%
513	152	351	454	40	383	68	294	143	413	41	40	407
99%	99%	98%	99%	99%	99%	100%	99%	98%	99%	100%	100%	99%
433	128	302	404	22	357	36	265	101	354	33	32	354
84%	84%	85%	88%	54%	92%	54%	90%	69%	85%	80%	80%	86%
372	108	261	352	14	312	25	237	75	307	24	28	302
72%	70%	73%	77%	33%	81%	37%	80%	52%	74%	57%	71%	73%
309	97	212	294	10	276	8	210	56	258	15	25	253
60%	63%	60%	64%	25%	71%	11%	71%	39%	62%	37%	63%	61%
339	100	236	318	18	289	22	216	75	277	22	28	273
65%	65%	66%	69%	44%	74%	32%	73%	51%	66%	54%	70%	66%
182	59	121	159	17	123	35	103	59	141	7	15	137
35%	38%	34%	35%	41%	32%	52%	35%	40%	34%	16%	37%	33%
42	10	32	36	6	36	3	19	11	35	4	-	38
8%	6%	9%	8%	14%	9%	4%	6%	8%	8%	10%		9%
-	-	-	-	-	-	-	-	-	-	-	-	-
-	-	-	-	-	-	-	-	-	-	-	-	-
1	-	1	-	-	-	-	-	-	-	-	-	-
438	130	305	408	23	359	37	266	102	359	33	33	356
84%	85%	86%	89%	57%	93%	55%	90%	70%	86%	80%	83%	86%
374	110	261	347	19	317	24	242	81	307	25	28	306
72%	72%	73%	76%	47%	82%	35%	82%	56%	74%	62%	71%	74%



NET - Regulator/legislator



Q2 Thinking about the regulation of access to pornographic content online, and specifically ways to prevent access by children and young people, which of the following would you prefer?
Base: All Respondents

Unweighted Total
Weighted Total
Pornographic content to be automatically blocked by Internet Service Providers, requiring customers aged 18 or over who want to view pornography to actively 'opt-in'
Pornographic content to be accessible to everyone on the internet, requiring a customer aged 18 or over who wants adult content blocked by their Internet Service Provider to actively 'opt-out'
Don't know
Not stated

			AGE			Ge	nder							Reg	gion						
Total	18-34	35-44	45-54	55-64	65+	Male	Female	Ang lia	Bor der	Cent ral	Gram pian	Gran ada	HTV West	HTV Wales	Meri dian	London	Scott ish	Tyne Tees	Uls ter	York shire	West Coun try
519	56	64	127	165	106	265	253	50	3	57	4	41	18	19	57	161	15	9	9	42	31
519 100%	66 100%	71 100%	119 100%	149 100%	113 100%	261 100%	257 100%	41 100%	2 100%	63 100%	1 100%	48 100%	13 100%	16 100%	58 100%	174 100%	12 100%	12 100%	11 100%	36 100%	32 100%
458 88%	52 78%	70 98%	105 88%	136 91%	96 86%	214 82%	243 95%	35 86%	2 100%	50 79%	* 50%	41 87%	13 96%	10 65%	48 82%	161 92%	11 94%	12 100%	10 92%	33 91%	31 97%
41 8%	10 15%	2 2%	10 8%	7 5%	13 11%	31 12%	10 4%	* 1%	-	12 19%	-	6 12%	-	5 35%	7 12%	7 4%	1 5%	-	1 8%	2 6%	-
18 3%	5 8%	-	4 3%	6 4%	2 2%	15 6%	3 1%	5 13%	-	1 2%	* 50%	1 1%	1 4%	-	3 5%	6 3%	* 1%	-	-	1 3%	1 3%
2 *	-	-	-	1	1 1%	1 *	1	-	-	-	-	-	-	-	1 1%	1 1%	-	-	-	-	-

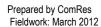




Q2 Thinking about the regulation of access to pornographic content online, and specifically ways to prevent access by children and young people, which of the following would you prefer?
Base: All Respondents

Unweighted Total Weighted Total
Pornographic content to be automatically blocked by Internet Service Providers, requiring customers aged 18 or over who want to view pornography to actively 'opt-in'
Pornographic content to be accessible to everyone on the internet, requiring a customer aged 18 or over who wants adult content blocked by their Internet Service Provider to actively 'opt-out'
Don't know
Not stated

				De	nominatio	on								CHURCH	MANSHII	Р			
Total	Angl ican	Bapt ist	Indep endent	Metho dist	New Chur ches	Pente costal	Roman Cath olic	URC	Other	Anglo- Cath olic	Broad	Cath olic	Charis matic	Evan gelical	Liberal	Low Church	Ortho dox	Radical	Don't know
519	137	73	62	30	37	49	28	8	95	10	23	13	72	148	14	16	6	12	5
519 100%	144 100%	42 100%	31 100%	48 100%	30 100%	48 100%	148 100%	12 100%	17 100%	10 100%	19 100%	60 100%	70 100%	116 100%	14 100%	14 100%	5 100%	9 100%	3 100%
458 88%	127 88%	40 95%	28 89%	45 93%	28 92%	46 96%	121 82%	9 75%	15 93%	10 100%	19 100%	49 82%	63 90%	102 89%	13 94%	13 92%	5 100%	7 83%	3 100%
41 8%	11 7%	2 4%	2 5%	2 3%	2 8%	-	21 14%	1 13%	1 4%	- -	-	11 18%	5 8%	10 8%	1 6%	1 7%	- -	-	- -
18 3%	5 4%	1 1%	2 5%	2 3%	-	2 4%	5 4%	1 13%	1 3%	-	-	-	1 2%	3 3%	-	* 1%	-	1 17%	-
2	1 1%	-	1 2%	-	-	-	-	-	-	-	-	-	-	1	-	-	-	-	-





Q2 Thinking about the regulation of access to pornographic content online, and specifically ways to prevent access by children and young people, which of the following would you prefer?
Base: All Respondents

		CHILE	REN	Pornog Regula		Government force ISPs t conte	o block	Pay more f		Churches s mor		Effectiveness of watershed	
	Total	Yes	No	Opt -in	Opt -out	Yes	No	Yes	No	Yes	No	Yes	No
Unweighted Total	519	125	384	471	29	406	52	290	143	404	51	40	415
Weighted Total	519 100%	153 100%	356 100%	458 100%	41 100%	388 100%	68 100%	296 100%	145 100%	417 100%	41 100%	40 100%	412 100%
Pornographic content to be automatically blocked by Internet Service Providers, requiring customers aged 18 or over who want to view pornography to actively 'opt-in'	458 88%	141 92%	308 86%	458 100%	-	370 96%	39 57%	283 95%	103 71%	375 90%	37 90%	38 94%	374 91%
Pornographic content to be accessible to everyone on the internet, requiring a customer aged 18 or over who wants adult content blocked by their Internet Service Provider to actively 'opt-out'	41 8%	10 6%	31 9%	-	41 100%	11 3%	26 39%	4 1%	36 25%	26 6%	4 9%	1 3%	26 6%
Don't know	18 3%	2 2%	15 4%	-		5 1%	3 4%	9 3%	7 5%	16 4%	- -	1 3%	12 3%
Not stated	2	-	2	-	-	1	-	1 *	-	- -	1 1%	-	1 *





Q3 Internet Service Providers (ISPs), such as BT or Virgin Media, are able to block pornographic content on devices that use the internet on your personal web-enabled devices (including laptops, desktop computers, mobile phones, IPads, etc.), but they have expressed strong reservations about doing so. Should the Government act to force ISPs to block such content, or not?

Base: All Respondents

Unweighted Total Weighted Total

Yes

No

Don't know

			AGE			Ge	nder							Re	gion						
Total	18-34	35-44	45-54	55-64	65+	Male	Female	Ang lia	Bor der	Cent ral	Gram pian	Gran ada	HTV West	HTV Wales	Meri dian	London	Scott ish	Tyne Tees	Uls ter	York shire	West Coun try
519	56	64	127	165	106	265	253	50	3	57	4	41	18	19	57	161	15	9	9	42	31
519 100%	66 100%	71 100%	119 100%	149 100%	113 100%	261 100%	257 100%	41 100%	2 100%	63 100%	1 100%	48 100%	13 100%	16 100%	58 100%	174 100%	12 100%	12 100%	11 100%	36 100%	32 100%
388 75%	34 51%	63 88%	82 69%	116 78%	93 82%	174 67%	213 83%	30 73%	2 100%	46 74%	1 100%	26 54%	10 74%	9 60%	45 78%	134 77%	10 87%	10 87%	10 92%	28 76%	25 80%
68 13%	18 26%	3 4%	18 15%	19 13%	10 9%	45 17%	21 8%	2 5%	-	12 19%	-	7 15%	1 11%	5 35%	7 12%	25 15%	-	-	-	6 17%	1 3%
63 12%	15 23%	6 9%	19 16%	14 9%	9 8%	40 15%	22 9%	9 22%	-	5 7%	-	15 31%	2 15%	1 5%	6 11%	13 8%	1 13%	2 13%	1 8%	2 6%	5 17%
1 *	-	-	-	-	1 1%	1 *	-	-	-	-	-	-	-	-	-	1 1%	-	-	-	-	-



Q3 Internet Service Providers (ISPs), such as BT or Virgin Media, are able to block pornographic content on devices that use the internet on your personal web-enabled devices (including laptops, desktop computers, mobile phones, IPads, etc.), but they have expressed strong reservations about doing so. Should the Government act to force ISPs to block such content, or not?

Base: All Respondents

Unweighted Total
Weighted Total

Yes

No

Don't know

				De	nominati	on								CHURC	HMANSHII	P			
Total	Angl ican	Bapt ist	Indep endent	Metho dist	New Chur ches	Pente costal	Roman Cath olic	URC	Other	Anglo- Cath olic	Broad	Cath olic	Charis matic	Evan gelical	Liberal	Low Church	Ortho dox	Radical	Don't know
519	137	73	62	30	37	49	28	8	95	10	23	13	72	148	14	16	6	12	5
519 100%	144 100%	42 100%	31 100%	48 100%	30 100%	48 100%	148 100%	12 100%	17 100%	10 100%	19 100%	60 100%	70 100%	116 100%	14 100%	14 100%	5 100%	9 100%	3 100%
388 75%	105 73%	34 81%	25 79%	35 73%	23 76%	42 88%	100 68%	10 88%	14 83%	8 79%	16 86%	49 82%	60 86%	93 81%	12 84%	10 69%	5 96%	7 83%	3 83%
68 13%	20 14%	3 7%	3 8%	5 10%	3 11%	1 2%	32 21%	-	2 9%	1 10%	1 6%	11 18%	5 7%	7 6%	-	2 15%	-	1 11%	-
63 12%	18 12%	5 12%	4 13%	8 17%	4 14%	5 10%	16 11%	1 13%	1 7%	1 10%	2 9%	-	5 7%	16 14%	2 16%	2 16%	* 4%	1 6%	1 17%
1 *	1 1%	-	-	-	-	-	-	-	-	-	-	-	-	-	-	-	-	-	-





Q3 Internet Service Providers (ISPs), such as BT or Virgin Media, are able to block pornographic content on devices that use the internet on your personal web-enabled devices (including laptops, desktop computers, mobile phones, IPads, etc.), but they have expressed strong reservations about doing so. Should the Government act to force ISPs to block such content, or not?

Base: All Respondents


Unweighted Total
Weighted Total

Yes

No

Don't know

	CHILD	REN	Pornogi Regula		Governme force ISPs conf	to block	Pay more t	for opt-ins	Churches mo		Effective water	eness of shed
Total	Yes	No	Opt -in	Opt -out	Yes	No	Yes	No	Yes	No	Yes	No
519	125	384	471	29	406	52	290	143	404	51	40	415
519 100%	153 100%	356 100%	458 100%	41 100%	388 100%	68 100%	296 100%	145 100%	417 100%	41 100%	40 100%	412 100%
388 75%	111 73%	269 76%	370 81%	11 28%	388 100%	-	250 84%	83 57%	325 78%	23 57%	33 82%	327 79%
68 13%	22 15%	44 12%	39 8%	26 65%		68 100%	16 5%	44 31%	44 10%	12 28%	2 6%	50 12%
63 12%	19 13%	42 12%	49 11%	3 8%		-	31 10%	18 13%	48 12%	6 15%	5 12%	35 9%
1	-	1	-	-		-		-	- -	-	-	-





Q4 Internet Service Providers have said that it will be expensive to apply filter technology which would block pornography on web enabled devices, (with an option to actively 'opt-in' to access such content for over 18s). Would you be prepared to pay more for your internet usage, in order to fund the cost of this kind of 'opt-in' scheme, or not?

Base: All Respondents

Unweighted Total
Weighted Total
Yes, I would be prepared to pay more
No, I would not be prepared to pay more
Don't know
Not stated

			AGE			Ge	nder							Reç	gion						
Total	18-34	35-44	45-54	55-64	65+	Male	Female	Ang lia	Bor der	Cent ral	Gram pian	Gran ada	HTV West	HTV Wales	Meri dian	London	Scott ish	Tyne Tees	Uls ter	York shire	West Coun try
519	56	64	127	165	106	265	253	50	3	57	4	41	18	19	57	161	15	9	9	42	31
519 100%	66 100%	71 100%	119 100%	149 100%	113 100%	261 100%	257 100%	41 100%	2 100%	63 100%	1 100%	48 100%	13 100%	16 100%	58 100%	174 100%	12 100%	12 100%	11 100%	36 100%	32 100%
296 57%	34 52%	48 68%	72 60%	78 52%	64 57%	143 55%	153 60%	26 63%	1 39%	35 55%	1 100%	31 66%	6 43%	5 35%	31 54%	90 51%	8 69%	8 69%	8 74%	24 66%	21 66%
145 28%	21 32%	15 20%	33 28%	45 30%	31 28%	89 34%	55 21%	10 26%	1 61%	22 35%	-	12 24%	5 36%	8 51%	15 25%	58 34%	1 11%	-	1 9%	8 21%	4 13%
76 15%	10 16%	8 12%	14 12%	27 18%	16 14%	28 11%	48 19%	5 11%	-	6 10%	-	5 10%	3 21%	2 14%	12 21%	25 14%	2 20%	4 31%	2 17%	5 13%	7 21%
1	-	-	-	-	1 1%	1	*	-	-	-	-	-	-	-	-	1 1%	-	-	-	-	-



Q4 Internet Service Providers have said that it will be expensive to apply filter technology which would block pornography on web enabled devices, (with an option to actively 'opt-in' to access such content for over 18s). Would you be prepared to pay more for your internet usage, in order to fund the cost of this kind of 'opt-in' scheme, or not?

Base: All Respondents

Unweighted Total
Weighted Total
Yes, I would be prepared to pay more
No, I would not be prepared to pay more
Don't know
Not stated

				De	nominatio	on								CHURCH	MANSHI	P			
Total	Angl ican	Bapt ist	Indep endent	Metho dist	New Chur ches	Pente costal	Roman Cath olic	URC	Other	Anglo- Cath olic	Broad	Cath olic	Charis matic	Evan gelical	Liberal	Low Church	Ortho dox	Radical	Don't know
519	137	73	62	30	37	49	28	8	95	10	23	13	72	148	14	16	6	12	5
519 100%	144 100%	42 100%	31 100%	48 100%	30 100%	48 100%	148 100%	12 100%	17 100%	10 100%	19 100%	60 100%	70 100%	116 100%	14 100%	14 100%	5 100%	9 100%	3 100%
296 57%	75 52%	23 55%	20 65%	27 57%	19 62%	25 53%	95 64%	3 25%	9 56%	5 52%	12 64%	38 64%	39 56%	64 55%	9 68%	10 72%	4 85%	5 60%	3 83%
145 28%	41 28%	13 30%	7 23%	8 17%	7 24%	16 33%	42 29%	7 63%	4 26%	5 47%	5 27%	21 35%	21 29%	30 26%	3 19%	-	-	2 23%	-
76 15%	27 19%	6 15%	4 13%	13 27%	4 14%	7 14%	11 7%	1 13%	3 17%	* 2%	2 10%	1 1%	11 15%	22 19%	2 13%	4 28%	1 15%	1 16%	1 17%
1 *	1 1%	-	-	-	-	-	-	-	* 1%	-	-	-	-	-	-	-	-	-	-



Q4 Internet Service Providers have said that it will be expensive to apply filter technology which would block pornography on web enabled devices, (with an option to actively 'opt-in' to access such content for over 18s). Would you be prepared to pay more for your internet usage, in order to fund the cost of this kind of 'opt-in' scheme, or not?

Base: All Respondents

Unweighted Total
Weighted Total
Yes, I would be prepared to pay more
No, I would not be prepared to pay more
Don't know
Not stated

	CHILDI	REN	Pornogr Regula		Governme force ISPs con	s to block		for opt-ins	Churches mo		Effective waters	
Total	Yes	No	Opt -in	Opt -out	Yes	No	Yes	No	Yes	No	Yes	No
519	125	384	471	29	406	52	290	143	404	51	40	415
519 100%	153 100%	356 100%	458 100%	41 100%	388 100%	68 100%	296 100%	145 100%	417 100%	41 100%	40 100%	412 100%
296 57%	99 65%	190 53%	283 62%	4 11%	250 64%	16 23%	296 100%	-	249 60%	19 45%	25 64%	243 59%
145 28%	38 25%	104 29%	103 22%	36 87%	83 21%	44 66%	-	145 100%	105 25%	20 47%	12 30%	109 26%
76 15%	16 10%	60 17%	73 16%	1 3%	55 14%	8 11%		-	63 15%	3 8%	3 7%	60 15%
1 *	-	1 *	*	-	*	-		-	-	-	-	*



Q5 Do you think that churches should do more to support parents to educate their children about sex, or not?

Base: All Respondents

Unweighted Total
Weighted Total
Yes
No
Don't know
Not stated

			AGE			Ge	ender							Reg	gion						
Total	18-34	35-44	45-54	55-64	65+	Male	Female	Ang lia	Bor der	Cent ral	Gram pian	Gran ada	HTV West	HTV Wales	Meri dian	London	Scott ish	Tyne Tees	Uls ter	York shire	West Coun trv
519	56	64	127	165	106	265	253	50	3	57	4	41	18	19	57	161	15	9	9	42	31
519 100%	66 100%	71 100%	119 100%	149 100%	113 100%	261 100%	257 100%	41 100%	2 100%	63 100%	1 100%	48 100%	13 100%	16 100%	58 100%	174 100%	12 100%	12 100%	11 100%	36 100%	32 100%
417 80%	53 80%	63 88%	85 72%	119 80%	95 84%	213 81%	203 79%	28 69%	2 100%	52 83%	1 100%	41 86%	12 90%	7 45%	41 70%	151 87%	5 45%	11 91%	9 85%	33 90%	24 75%
41 8%	2 4%	1 1%	14 12%	17 11%	7 6%	16 6%	26 10%	7 17%	-	5 8%	-	3 7%	1 4%	1 4%	6 11%	9 5%	1 9%	-	-	1 3%	6 18%
60 12%	11 16%	7 10%	19 16%	13 9%	10 9%	32 12%	28 11%	6 14%	-	5 9%	-	3 7%	1 6%	8 51%	11 19%	13 7%	5 46%	1 9%	2 15%	3 7%	2 7%
1 *	-	-	-	-	1 1%	1	*	-	-	-	-	-	-	-	-	1 1%	-	-	-	-	-



Q5 Do you think that churches should do more to support parents to educate their children about sex, or not?

Base: All Respondents

Unweighted Total
Weighted Total
Yes
No
Don't know

				De	nominati	on								CHURCH	MANSHI	P			
Total	Angl ican	Bapt ist	Indep endent	Metho dist	New Chur ches	Pente costal	Roman Cath olic	URC	Other	Anglo- Cath olic	Broad	Cath olic	Charis matic	Evan gelical	Liberal	Low Church	Ortho dox	Radical	Don't know
519	137	73	62	30	37	49	28	8	95	10	23	13	72	148	14	16	6	12	5
519 100%	144 100%	42 100%	31 100%	48 100%	30 100%	48 100%	148 100%	12 100%	17 100%	10 100%	19 100%	60 100%	70 100%	116 100%	14 100%	14 100%	5 100%	9 100%	3 100%
417 80%	109 76%	33 78%	24 77%	38 80%	25 81%	40 84%	126 86%	9 75%	12 74%	7 67%	14 71%	54 91%	60 85%	98 85%	9 64%	12 83%	4 75%	6 74%	2 69%
41 8%	15 10%	4 10%	4 13%	3 7%	4 14%	1 2%	5 4%	3 25%	2 12%	2 21%	3 17%	5 9%	6 8%	10 9%	2 15%	1 7%	1 22%	1 12%	-
60 12%	19 13%	5 12%	3 10%	6 13%	2 5%	7 14%	16 11%	-	2 14%	1 12%	2 12%	-	5 7%	7 6%	3 21%	1 10%	* 4%	1 14%	1 31%
1 *	1 1%	-	-	-	-	-	-	-	* 1%		-	-	-	-	-	-	-	-	-



Q5 Do you think that churches should do more to support parents to educate their children about sex, or not?

Base: All Respondents

Unweighted Total
Weighted Total
Yes
No
Don't know
Not stated

	CHILDI	REN	Pornogr Regula		Governme force ISPs con	s to block	Pay more	for opt-ins	Churches mo	should do ore	Effective waters	
Total	Yes	No	Opt -in	Opt -out	Yes	No	Yes	No	Yes	No	Yes	No
519	125	384	471	29	406	52	290	143	404	51	40	415
519 100%	153 100%	356 100%	458 100%	41 100%	388 100%	68 100%	296 100%	145 100%	417 100%	41 100%	40 100%	412 100%
417 80%	118 77%	290 81%	375 82%	26 64%	325 84%	44 65%	249 84%	105 72%	417 100%	-	35 87%	331 80%
41 8%	13 9%	27 8%	37 8%	4 9%	23 6%	12 17%	19 6%	20 13%		41 100%	2 5%	36 9%
60 12%	22 14%	38 11%	47 10%	11 27%	40 10%	12 18%	29 10%	21 14%	-	-	3 8%	46 11%
1	-	1 *	*	-	*	-	-	-		-	-	*



Q6 With new technology such as iPlayer, ITV Player and 4OD, do you think that the 9pm watershed on TV is effective at protecting children from inappropriate television material, or not?

Base: All Respondents

Unweighted Total
Weighted Total
Yes, it is effective
No, it is not effective
Don't know
Not stated

			AGE			Ge	ender							Reg	jion						
Total	18-34	35-44	45-54	55-64	65+	Male	Female	Ang lia	Bor der	Cent ral	Gram pian	Gran ada	HTV West	HTV Wales	Meri dian	London	Scott ish	Tyne Tees	Uls ter	York shire	West Coun try
519	56	64	127	165	106	265	253	50	3	57	4	41	18	19	57	161	15	9	9	42	31
519 100%	66 100%	71 100%	119 100%	149 100%	113 100%	261 100%	257 100%	41 100%	2 100%	63 100%	1 100%	48 100%	13 100%	16 100%	58 100%	174 100%	12 100%	12 100%	11 100%	36 100%	32 100%
40 8%	6 9%	6 8%	11 10%	6 4%	11 9%	24 9%	16 6%	5 12%	-	2 3%	* 25%	2 5%	1 4%	1 7%	3 6%	16 9%	-	-	5 48%	2 7%	1 4%
412 79%	49 73%	61 85%	86 72%	128 86%	88 78%	196 75%	215 84%	35 85%	1 71%	53 85%	1 75%	33 68%	12 88%	6 41%	47 80%	140 80%	10 87%	9 78%	5 42%	32 87%	28 89%
65 12%	12 18%	5 7%	21 18%	15 10%	12 10%	39 15%	25 10%	1 3%	1 29%	8 12%	-	13 27%	1 8%	8 52%	8 14%	16 9%	1 13%	3 22%	1 10%	2 6%	2 7%
2	-	-	-	-	2 2%	1	1	-	-	-	-	-	-	-	-	2 1%	-	-	-	-	-



Q6 With new technology such as iPlayer, ITV Player and 4OD, do you think that the 9pm watershed on TV is effective at protecting children from inappropriate television material, or not?

Base: All Respondents

Unweighted Total
Weighted Total
Yes, it is effective
No, it is not effective
Don't know
Not stated

				De	nomination	on								CHURCH	HMANSHII	P			
Total	Angl ican	Bapt ist	Indep endent	Metho dist	New Chur ches	Pente costal	Roman Cath olic	URC	Other	Anglo- Cath olic	Broad	Cath olic	Charis matic	Evan gelical	Liberal	Low Church	Ortho dox	Radical	Don't know
519	137	73	62	30	37	49	28	8	95	10	23	13	72	148	14	16	6	12	5
519 100%	144 100%	42 100%	31 100%	48 100%	30 100%	48 100%	148 100%	12 100%	17 100%	10 100%	19 100%	60 100%	70 100%	116 100%	14 100%	14 100%	5 100%	9 100%	3 100%
40 8%	11 7%	3 8%	3 8%	5 10%	3 11%	4 8%	11 7%	-	1 6%	2 16%	* 1%	11 18%	4 5%	11 9%	-	-	-	* 2%	1 17%
412 79%	114 80%	33 79%	25 79%	38 80%	25 81%	37 78%	116 79%	10 88%	14 82%	7 72%	17 90%	44 73%	62 88%	89 77%	13 91%	10 69%	5 100%	8 96%	3 78%
65 12%	17 12%	5 12%	4 13%	5 10%	2 8%	7 14%	21 14%	1 13%	2 12%	1 12%	2 10%	5 9%	5 7%	16 14%	1 9%	4 31%	-	* 2%	* 5%
2	2 1%	-	-	-	-	-	-	-	-	-	-	-	-	-	-	-	-	-	-





Prepared by ComRes Fieldwork: March 2012

Q6 With new technology such as iPlayer, ITV Player and 4OD, do you think that the 9pm watershed on TV is effective at protecting children from inappropriate television material, or not?

Base: All Respondents

Not stated

Unweighted Total
Weighted Total
Yes, it is effective
No, it is not effective
Don't know

	CHILDI	REN	Pornogr Regula		Governme force ISPs con	to block	Pay more	for opt-ins	Churches mo		Effective waters	
Total	Yes	No	Opt -in	Opt -out	Yes	No	Yes	No	Yes	No	Yes	No
519	125	384	471	29	406	52	290	143	404	51	40	415
519 100%	153 100%	356 100%	458 100%	41 100%	388 100%	68 100%	296 100%	145 100%	417 100%	41 100%	40 100%	412 100%
40 8%	11 7%	29 8%	38 8%	1 3%	33 8%	2 3%	25 9%	12 8%	35 8%	2 5%	40 100%	-
412 79%	122 80%	281 79%	374 82%	26 63%	327 84%	50 74%	243 82%	109 75%	331 79%	36 87%	-	412 100%
65 12%	20 13%	44 12%	45 10%	14 34%	28 7%	14 21%	27 9%	25 17%	50 12%	3 8%	-	-
2	-	2 1%	1	-	-	1 2%	-	-	1 *	-	-	-



Q7 From what age, if at all, do you think someone should be able to watch pornography, given that the age of consent in the UK is 16 years old?

Base: All Respondents

					AGE			Gen	der							Reg	jion						
		Total	18-34	35-44	45-54	55-64	65+	Male F	emale	Ang lia	Bor der	Cent ral	Gram pian	Gran ada	HTV West	HTV Wales	Meri dian	London	Scott ish	Tyne Tees	Uls ter	York shire	West Coun try
Unweighted Total		519	56	64	127	165	106	265	253	50	3	57	4	41	18	19	57	161	15	9	9	42	31
Weighted Total		519 100%	66 100%	71 100%	119 100%	149 100%	113 100%	261 100%	257 100%	41 100%	2 100%	63 100%	1 100%	48 100%	13 100%	16 100%	58 100%	174 100%	12 100%	12 100%	11 100%	36 100%	32 100%
Under 14	(13.0)	1 *	-	-	-	1 1%	-	1 *	-	-	-	-	-	-	-	-	-	-	-	-	-	-	1 3%
14	(14.0)	-	-	-	-	-	-	-	-	-	-	-	-	-	-	-	-	-	-	-	-	-	-
15	(15.0)	*	-	-	-	-	*	*	-	-	-	-	-	-	-	-	-	-	* 1%	-	-	-	-
16	(16.0)	56 11%	7 11%	6 8%	12 10%	19 12%	13 12%	44 17%	12 5%	3 7%	-	6 10%	-	8 17%	1 11%	* 1%	11 19%	19 11%	2 13%	-	-	4 12%	1 3%
17	(17.0)	4 1%	-	1 1%	-	1 1%	2 2%	2 1%	2 1%	2 5%	-	1 2%	-	-	-	-	-	1	-	-	-	-	-
18	(18.0)	138 27%	20 30%	15 20%	42 35%	38 25%	24 21%	68 26%	69 27%	14 35%	1 39%	12 19%	* 25%	5 11%	2 19%	8 48%	20 34%	55 32%	2 17%	2 14%	5 48%	8 22%	4 14%
19	(19.0)	1		-	-	1 1%	-	1	-	-	-	-	-	-	-	-	-	1 1%	-	-	-	-	-
20	(20.0)	3 1%		-	-	2 1%	1 1%	2 1%	1	-	-	1 1%	-	1 1%	-	1 3%	-	1 1%	-	-	-	-	-
21	(21.0)	46 9%	2 2%	2 3%	8 7%	15 10%	19 17%	18 7%	28 11%	2 6%	-	16 25%	* 25%	-	2 15%	-	2 3%	15 9%	-	-	2 22%	1 4%	4 13%
22	(22.0)	*	*	-	-	-	*	*	*	-	-	-	-	-	-	-	-	*	-	-	-	-	-
23	(23.0)	-	-	-	-	-	-	-	-	-	-	-	-	-	-	-	-	-	-	-	-	-	-
24	(24.0)	-	-	-	-	-	-	-	-	-	-	-	-	-	-	-	-	-	-	-	-	-	-
25	(25.0)	2	-	1 1%	1	1	-	1	2 1%	-	-	-	-	1 2%	-	-	-	-	-	-	-	1 1%	1 2%
Over 25	(26.0)	13 2%	1 2%	1 1%	8 7%	1	2 1%	7 3%	6 2%	3 6%	-	-	-	-	-	-	1 1%	2 1%	5 44%	-	1 10%	-	1 3%
Don't know		33 6%	6 10%	3 5%	13 11%	6 4%	4 3%	29 11%	4 1%	6 14%	-	2 3%	-	3 5%	1 8%	2 10%	5 9%	11 7%	*	2 13%			1 3%
Pornography should be banned altogether		220 42%	30 45%	43 61%	34 28%	65 44%	47 42%	87 33%	132 52%	11 27%	1 61%	25 40%	* 50%	30	6 47%	6 37%	20 34%	67 38%	2	9 73%	2 20%	22 61%	17 54%
Prepared by ComRes Fieldwork: March 2012																	ſ			_		4	
Page 19																	U	or		/C	Э,		

Q7 From what age, if at all, do you think someone should be able to watch pornography, given that the age of consent in the UK is 16 years old?

Base: All Respondents

Unweighted Total Weighted Total Not stated Mean Score Std Deviation Std Error

			AGE			Ge	ender							Re	gion						
																					West
								Ang	Bor	Cent	Gram	Gran	HTV	HTV	Meri		Scott	Tyne	Uls	York	Coun
Total	18-34	35-44	45-54	55-64	65+	Male	Female	lia	der	ral	pian	ada	West	Wales	dian	London	ish	Tees	ter	shire	try
519	56	64	127	165	106	265	253	50	3	57	4	41	18	19	57	161	15	9	9	42	31
519	66	71	119	149	113	261	257	41	2	63	1	48	13	16	58	174	12	12	11	36	32
100%	100%	100%	100%	100%	100%	100%	100%	100%	100%	100%	100%	100%	100%	100%	100%	100%	100%	100%	100%	100%	100%
3	-	-	2	-	1	1	2	-	-	-	-	-	-	-	-	1	-	-	-	*	2
1%	-	-	1%	-	1%	*	1%	-	-	-	-	-	-	-	-	1%	-	-	-	*	5%
18.53	18.06	18.40	18.99	18.20	18.68	18.16	18.97	18.85	18.00	18.97	19.50	17.48	18.55	18.08	17.71	18.30	22.25	18.00	19.79	17.95	19.32
2.40	2.16	2.52	2.93	1.98	2.26	2.42	2.33	2.84	-	1.99	-	2.42	2.12	.61	1.85	1.93	4.74	-	2.81	2.03	3.34
.147	.415	.439	.343	.217	.317	.194	.222	.518	-	.357	-	.624	.705	.231	.312	.208	1.580	-	1.403	.433	.963



Q7 From what age, if at all, do you think someone should be able to watch pornography, given that the age of consent in the UK is 16 years old?

Base: All Respondents

					De	nominatio	on								CHURCH	IMANSHII	)			
	Total	Angl ican	Bapt ist	Indep endent	Metho dist	New Chur ches	Pente costal	Roman Cath olic	URC	Other	Anglo- Cath olic	Broad	Cath olic	Charis matic	Evan gelical	Liberal	Low Church	Ortho dox	Radical	Don't know
Unweighted Total	519	137	73	62	30	37	49	28	8	95	10	23	13	72	148	14	16	6	12	5
Weighted Total	519 100%	144 100%	42 100%	31 100%	48 100%	30 100%	48 100%	148 100%	12 100%	17 100%	10 100%	19 100%	60 100%	70 100%	116 100%	14 100%	14 100%	5 100%	9 100%	3 100%
Under 14 (13.0)	1 *	-	-	-	-	-	1 2%	-	-	-	-	-	-	1 1%	-	-	-	-	1 11%	-
14 (14.0)	-	-	-	-	-	-	-	-	-	-	-	-	-	-	-	-	-	-	-	-
15 (15.0)	*	-	-	-	-	-	-	-	-	* 1%	-	-	-	-	-	-	-	-	-	-
16 (16.0)	56 11%	22 15%	5 11%	2 6%	10 20%	3 11%	2 4%	11 7%	1 13%	1 5%	2 21%	1 6%	-	8 11%	16 13%	3 22%	2 15%	-	2 18%	1 15%
17 (17.0)	4 1%	3 2%	-	1 2%	-	-	-	-	-	-	-	-	-	-	-	-	1 7%	-	1 12%	-
18 (18.0)	138 27%	37 26%	16 37%	13 42%	11 23%	11 38%	12 24%	32 21%	3 25%	4 24%	3 31%	5 28%	22 36%	15 21%	27 23%	4 27%	2 16%	2 49%	3 33%	* 5%
19 (19.0)	1	-	-	-	-	-	1 2%	-	-	-	-	-	-	-	-	-	-	-	-	-
20 (20.0)	3 1%	-	1 3%	1 2%	-	-	1 2%	-	-	-	-	1 3%	-	-	-	-	-	-	-	-
21 (21.0)	46 9%	16 11%	2 4%	-	6 13%	3 11%	2 4%	16 11%	-	1 5%	3 26%	1 6%	17 28%	3 5%	7 6%	2 15%	1 7%	1 22%	-	-
22 (22.0)	*	-	-	-	-	-	-	-	-	* 2%	-	-	-	-	*	-	-	-	-	-
23 (23.0)	-	-	-	-	-	-	-	-	-	-	-	-	-	-	-	-	-	-	-	-
24 (24.0)		-	-	-	-	-	-	-	-	-	-	-	-	-	-	-	-	-	-	-
25 (25.0)	2	1 1%	-	1 3%	-	-	-	-	-	-	-	-	-	1 1%	1 1%	-	-	-	-	-
Over 25 (26.0)	13 2%	2 1%	1 3%	1 2%	-	2 5%	2 4%	5 4%	-	-	-	1 6%	-	-	1	-	-	-	-	-
Don't know	33 6%	8 6%	2 5%	2	2	1 3%	1 2%	16 11%	-	1 4%	1 10%	2 9%	-	2 3%	3 2%	-	2 11%			2 48%

Prepared by ComRes Fieldwork: March 2012



Q7 From what age, if at all, do you think someone should be able to watch pornography, given that the age of consent in the UK is 16 years old?

Base: All Respondents

Unweighted Total Weighted Total
Pornography should be banned altogether
Not stated
Mean Score Std Deviation Std Error

				De	nominatio	on								CHURCH	HMANSHII	Р			
Total	Angl ican	Bapt ist	Indep endent	Metho dist	New Chur ches	Pente costal	Roman Cath olic	URC	Other	Anglo- Cath olic	Broad	Cath olic	Charis matic	Evan gelical	Liberal	Low Church	Ortho dox	Radical	Don't know
519	137	73	62	30	37	49	28	8	95	10	23	13	72	148	14	16	6	12	5
519 100%	144 100%	42 100%	31 100%	48 100%	30 100%	48 100%	148 100%	12 100%	17 100%	10 100%	19 100%	60 100%	70 100%	116 100%	14 100%	14 100%	5 100%	9 100%	3 100%
220 42%	54 37%	16 37%	12 37%	18 37%	10 32%	26 55%	69 46%	7 63%	9 57%	1 12%	8 44%	21 35%	40 57%	60 52%	5 36%	6 44%	1 30%	2 26%	1 31%
3 1%	1 1%	-	-	2 3%	-	-	-	-	* 1%	-	-	-	-	2 1%	-	-	-	-	-
18.53	18.30	18.31	18.43	18.00	18.83	18.76	19.08	17.33	18.28	18.47	19.17	19.31	17.90	18.05	18.03	17.66	18.92	16.60	16.51
2.40 .147	2.27 .259	2.18 .336	2.31 .391	1.91 .464	2.68 .547	2.93 .640	2.68 .774	1.07 .621	1.85 .308	2.10 .794	2.96 .821	1.51 .503	2.25 .417	2.07 .251	1.99 .664	1.82 .689	1.64 .735	1.86 .703	-



Q7 From what age, if at all, do you think someone should be able to watch pornography, given that the age of consent in the UK is 16 years old?

Base: All Respondents

			CHILD	REN	Pornogi Regula	tion	Government force ISPs cont	to block	Pay more	for opt-ins	Churches s		Effective water	
		Total	Yes	No	Opt -in	Opt -out	Yes	No	Yes	No	Yes	No	Yes	No
Unweighted Total		519	125	384	471	29	406	52	290	143	404	51	40	415
Weighted Total		519 100%	153 100%	356 100%	458 100%	41 100%	388 100%	68 100%	296 100%	145 100%	417 100%	41 100%	40 100%	412 100%
Under 14	(13.0)	1 *	-	1	-	-		1 1%	-	1 1%	1 *	-	-	1
14	(14.0)	-	-	-	-	-		-		-		-	-	-
15	(15.0)	*	-	*	*	-	*	-		*		*	-	*
16	(16.0)	56 11%	19 12%	37 10%	47 10%	8 18%	34 9%	14 21%	27 9%	25 17%	41 10%	10 25%	6 16%	46 11%
17	(17.0)	4 1%	1	3 1%	2	2 4%	3 1%	1 2%	2 1%	1 1%	1 *	1 3%	-	4 1%
18	(18.0)	138 27%	35 23%	102 29%	126 27%	11 28%	107 28%	13 20%	78 26%	47 32%	110 26%	10 25%	21 54%	96 23%
19	(19.0)	1 *	-	1	1	-	1 *	-	-	1 1%	1 *	-	-	1
20	(20.0)	3 1%	-	2 1%	3 1%	-	3 1%	-	2 1%	1 1%	2 *	1 1%	-	3 1%
21	(21.0)	46 9%	11 7%	35 10%	38 8%	8 19%	30 8%	13 19%	24 8%	19 13%	39 9%	5 13%	2 4%	36 9%
22	(22.0)	*	*	*	*	-	*	-	*	*		* 1%	-	*
23	(23.0)	-	-	-	-	-		-		-		-	-	-
24	(24.0)	-	-	-	-	-		-		-		-	-	-
25	(25.0)	2	-	2 1%	2	-	2 *	-	2 1%	-	2 *	1 1%	-	2
Over 25	(26.0)	13 2%	9 6%	4 1%	13 3%	-	11 3%	2 2%	10 3%	2 1%	3 1%	1 3%	2 6%	8 2%
Don't know		33 6%	13 9%	19 5%	19 4%	6 14%	7 2%	13 20%	16 5%	10 7%	24 6%	2 5%	2 4%	24 6%

Prepared by ComRes Fieldwork: March 2012



Q7 From what age, if at all, do you think someone should be able to watch pornography, given that the age of consent in the UK is 16 years old?

Base: All Respondents

Unweighted Total
Weighted Total
Pornography should be banned altogether
Not stated
Mean Score
Std Deviation
Std Error

	CHILD	REN	Pornog Regula		Governme force ISPs conf	to block		for opt-ins	Churches :		Effective waters	
Total	Yes	No	Opt -in	Opt -out	Yes	No	Yes	No	Yes	No	Yes	No
519	125	384	471	29	406	52	290	143	404	51	40	415
519 100%	153 100%	356 100%	458 100%	41 100%	388 100%	68 100%	296 100%	145 100%	417 100%	41 100%	40 100%	412 100
220 42%	66 43%	146 41%	206 45%	7 17%	189 49%	10 15%	136 46%	37 25%	192 46%	9 22%	7 16%	190 46
3 1%	-	3 1%	2	-	*	-	*	2 1%	2 *	-	-	2
18.53 2.40	18.89 3.07	18.38 2.09	18.59 2.42	18.23 1.91	18.65 2.44	18.36 2.61	18.78 2.59	18.21 2.12	18.34 2.00	18.36 2.69	18.32 2.44	18.46 2.39
.147	.365	.151	.157	.399	.174	.434	.210	.227	.141	.454	.462	.167



# Q8 Do you think that schools or parents should have the greater role to play in teaching children to read? Base: All Respondents

Unweighted Total Weighted Total Schools Parents They both have an equally important role Don't know Not stated

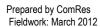
			AGE			Ge	nder							Reg	gion						
Total	18-34	35-44	45-54	55-64	65+	Male	Female	Ang lia	Bor der	Cent ral	Gram pian	Gran ada	HTV West	HTV Wales	Meri dian	London	Scott ish	Tyne Tees	Uls ter	York shire	West Coun try
519	56	64	127	165	106	265	253	50	3	57	4	41	18	19	57	161	15	9	9	42	31
519 100%	66 100%	71 100%	119 100%	149 100%	113 100%	261 100%	257 100%	41 100%	2 100%	63 100%	1 100%	48 100%	13 100%	16 100%	58 100%	174 100%	12 100%	12 100%	11 100%	36 100%	32 100%
32 6%	1 1%	*	13 11%	15 10%	3 2%	8 3%	24 9%	2 4%	-	-	-	1 2%	4 28%	* 1%	2 4%	18 11%	1 8%	-	2 15%	2 5%	-
68 13%	23 35%	9 13%	15 12%	10 6%	12 10%	43 17%	25 10%	6 16%	-	9 14%	* 25%	13 28%	-	8 49%	3 5%	17 10%	* 1%	5 44%	1 7%	3 10%	3 8%
406 78%	43 64%	56 78%	91 76%	119 80%	97 86%	202 77%	202 79%	33 80%	2 100%	54 86%	1 75%	33 70%	9 72%	8 50%	47 82%	133 76%	11 90%	7 56%	9 78%	31 84%	29 92%
12 2%	- -	6 9%	1	5 4%	-	7 3%	5 2%	-	-	-	-	-	-	-	5 9%	5 3%	-	-	-	1 1%	-
1 *	-	-	-	-	1 1%	1	- -	-	-	-	-	-	-	-	-	1 1%	-	-	-	-	-



# Q8 Do you think that schools or parents should have the greater role to play in teaching children to read? Base: All Respondents

Unweighted Total Weighted Total Schools Parents They both have an equally important role Don't know Not stated

				De	nomination	on								CHURCI	HMANSHI	P			
Total	Angl ican	Bapt ist	Indep endent	Metho dist	New Chur ches	Pente costal	Roman Cath olic	URC	Other	Anglo- Cath olic	Broad	Cath olic	Charis matic	Evan gelical	Liberal	Low Church	Ortho dox	Radical	Don't know
519	137	73	62	30	37	49	28	8	95	10	23	13	72	148	14	16	6	12	5
519 100%	144 100%	42 100%	31 100%	48 100%	30 100%	48 100%	148 100%	12 100%	17 100%	10 100%	19 100%	60 100%	70 100%	116 100%	14 100%	14 100%	5 100%	9 100%	3 100%
32 6%	9 7%	3 8%	1 3%	2 3%	1 3%	5 10%	11 7%	-	* 2%	-	-	11 18%	-	4 3%	-	1 8%	* 4%	-	-
68 13%	15 10%	3 7%	3 10%	5 10%	4 14%	9 18%	26 18%	1 13%	2 13%	-	3 18%	11 18%	6 9%	13 11%	1 4%	3 19%	-	3 33%	-
406 78%	119 82%	36 85%	27 85%	41 87%	25 84%	33 69%	100 68%	10 88%	14 85%	10 100%	16 82%	39 65%	64 91%	98 85%	13 96%	11 73%	5 96%	6 67%	3 100%
12 2%	-	-	1 2%	-	-	1 2%	11 7%	-	-	-	-	-	-	1	-	-	-	-	-
1	1	-	Z 70 -	-	-	Z 70 -	-	-	-	-	-	-	-	_	-	-	-	-	_
*	1%	-	-	-	-	-	-	-	-	-	-	-	-	-	-	-	-	-	-





Q8 Do you think that schools or parents should have the greater role to play in teaching children to read?

Base: All Respondents

Unweighted Total Weighted Total Schools Parents They both have an equally important role Don't know Not stated

	CHILDI	DENI	Pornogr Regula		Governmer force ISPs conte	to block	Pay more f	or ont-ine	Churches s		Effective:	
	CHILD	VEIV	Opt	Opt	Conte	511L	r ay more i	or opt-ins	1110	16	Waters	iicu
otal	Yes	No	-in	-out	Yes	No	Yes	No	Yes	No	Yes	No
519	125	384	471	29	406	52	290	143	404	51	40	415
519 100%	153 100%	356 100%	458 100%	41 100%	388 100%	68 100%	296 100%	145 100%	417 100%	41 100%	40 100%	412 100
32 6%	11 7%	21 6%	29 6%	1 3%	20 5%	10 14%	18 6%	12 8%	21 5%	9 23%	6 15%	21 5
68 13%	26 17%	41 12%	55 12%	10 24%	43 11%	11 17%	37 12%	26 18%	53 13%	4 9%	7 18%	42 10
406 78%	109 71%	287 81%	363 79%	30 73%	314 81%	47 69%	229 77%	108 74%	331 79%	28 68%	27 67%	338 82
12 2%	6 4%	6 2%	12 3%	-	12 3%	-	12 4%	-	12 3%	-	-	12 3
1	-	1	-	-	-	-	-	-	-	-	-	



Prepared by ComRes Fieldwork: March 2012

Page 27




Q9 From the following list, which, if any, do you think have a particular responsibility to teach children about Christianity?

Base: All Respondents

Unweighted Total Weighted Total
Parents
Churches
Schools
Their peers
Don't know
No person or organisation has a particular responsibility to teach children about Christianity
Not stated

			AGE			Ge	nder							Re	gion						
Total	18-34	35-44	45-54	55-64	65+	Male	Female	Ang lia	Bor der	Cent ral	Gram pian	Gran ada	HTV West	HTV Wales	Meri dian	London	Scott ish	Tyne Tees	Uls ter	York shire	West Coun try
519	56	64	127	165	106	265	253	50	3	57	4	41	18	19	57	161	15	9	9	42	31
519 100%	66 100%	71 100%	119 100%	149 100%	113 100%	261 100%	257 100%	41 100%	2 100%	63 100%	1 100%	48 100%	13 100%	16 100%	58 100%	174 100%	12 100%	12 100%	11 100%	36 100%	32 100%
488 94%	64 97%	69 96%	112 94%	137 92%	107 95%	246 94%	241 94%	40 97%	2 100%	60 96%	1 100%	46 96%	11 84%	15 94%	54 93%	166 95%	11 89%	11 90%	11 100%	33 90%	27 87%
485 93%	58 87%	69 97%	111 94%	144 96%	103 92%	249 95%	235 92%	40 97%	2 100%	52 84%	1 100%	44 93%	13 100%	16 100%	52 90%	166 95%	11 96%	9 77%	11 100%	35 95%	32 100%
311 60%	28 41%	37 52%	80 68%	91 61%	74 66%	157 60%	153 60%	20 49%	* 10%	31 49%	* 25%	25 53%	6 49%	13 82%	31 53%	119 69%	9 79%	7 58%	8 76%	17 46%	23 72%
91 18%	13 19%	20 28%	18 15%	23 15%	18 16%	43 17%	48 19%	4 9%	1 71%	11 18%	* 25%	13 28%	2 16%	8 50%	3 6%	24 14%	1 10%	5 44%	3 25%	4 12%	10 31%
1 *	-	-	1 1%	*	-	-	1	- -	-	-	-	-	-	-	1 1%	*	-	* 1%	-	-	-
5 1%	-	1 1%	1 *	2 1%	2 2%	4 1%	2 1%	1 2%	-	1 2%	-	-	-	-	*	1	-	1 9%	-	2 5%	-
1	-	-	-	-	1 1%	1	-	-	-	-	-	-	-	-	-	1 1%	-	-	-	-	-






Q9 From the following list, which, if any, do you think have a particular responsibility to teach children about Christianity?

Base: All Respondents

Unweighted Total Weighted Total	
Parents	
Churches	
Schools	
Their peers	
Don't know	
No person or organisation has a particular responsibility to teach children about Christianity	
Not stated	

	Denomination							CHURCHMANSHIP											
Total	Angl ican	Bapt ist	Indep endent	Metho dist	New Chur ches	Pente costal	Roman Cath olic	URC	Other	Anglo- Cath olic	Broad	Cath olic	Charis matic	Evan gelical	Liberal	Low Church	Ortho dox	Radical	Don't know
519	137	73	62	30	37	49	28	8	95	10	23	13	72	148	14	16	6	12	5
519 100%	144 100%	42 100%	31 100%	48 100%	30 100%	48 100%	148 100%	12 100%	17 100%	10 100%	19 100%	60 100%	70 100%	116 100%	14 100%	14 100%	5 100%	9 100%	3 100%
488 94%	132 92%	39 92%	29 94%	41 87%	26 86%	47 98%	148 100%	12 100%	14 86%	9 84%	17 91%	60 100%	68 96%	109 94%	14 100%	14 100%	5 100%	9 100%	3 95%
485 93%	133 93%	37 88%	29 92%	45 93%	29 95%	46 96%	142 96%	10 88%	14 86%	10 100%	17 91%	60 100%	66 93%	106 92%	14 100%	14 100%	5 100%	9 100%	3 85%
311 60%	88 61%	18 44%	14 45%	26 53%	10 32%	31 65%	105 71%	9 75%	9 57%	6 64%	14 75%	53 88%	43 61%	64 56%	10 75%	6 45%	3 63%	3 36%	2 54%
91 18%	34 23%	5 12%	7 23%	11 23%	2 8%	6 12%	21 14%	1 13%	3 18%	* 2%	5 29%	16 27%	20 28%	28 24%	2 13%	1 8%	1 30%	* 2%	1 17%
1 *	-	-	-	-	1 3%	-	-	-	* 2%	-	-	-	-	-	-	-	-	-	-
5 1%	2 1%	1 3%	-	2 3%	-	-	-	-	1 3%	-	2 9%	-	-	-	-	-	-	-	-
1 *	1 1%	-	-	-	-	-	-	-	-	-	-	-	-	-	-	-	-	-	-





Q9 From the following list, which, if any, do you think have a particular responsibility to teach children about Christianity?

Base: All Respondents

Unweighted Total Weighted Total	
Parents	
Churches	
Schools	
Their peers	
Don't know	
No person or organisation has a particular responsibility to teach children about Christianity	

	CHILD	Pornogi Regula		Governme force ISPs conf	to block	Pay more	for opt-ins	Churches mo		Effectiveness of watershed		
Total	Yes	No	Opt -in	Opt -out	Yes	No	Yes	No	Yes	No	Yes	No
519	125	384	471	29	406	52	290	143	404	51	40	415
519 100%	153 100%	356 100%	458 100%	41 100%	388 100%	68 100%	296 100%	145 100%	417 100%	41 100%	40 100%	412 100%
488 94%	149 98%	329 92%	430 94%	40 98%	368 95%	62 91%	284 96%	137 94%	394 95%	38 93%	35 88%	393 95%
485 93%	146 95%	329 92%	425 93%	41 100%	359 93%	65 96%	276 93%	141 97%	392 94%	37 91%	38 94%	387 94%
311 60%	99 65%	208 58%	276 60%	31 76%	240 62%	45 66%	167 57%	98 67%	239 57%	29 71%	25 63%	245 60%
91 18%	28 18%	62 18%	75 16%	14 34%	73 19%	9 13%	51 17%	27 19%	72 17%	6 14%	2 5%	77 19%
1 *	1 1%	*	1	-	*	-	*	-	1 *	-	-	*
5 1%	*	5 1%	5 1%	-	4 1%	2 2%	2 1%	2 1%	5 1%	*	1 3%	4 1%
1	-	1	-	-	-	-		-		-	-	-



