

British Library – Discovering Literature

METHODOLOGY NOTE

ComRes interviewed English teachers between 16th April and 2nd May 2014. ComRes is a member of the British Polling Council and abides by its rules.

All press releases or other publications must be checked with ComRes before use. ComRes requires 48 hours to check a press release unless otherwise agreed.

To commission a voting intention poll or a public opinion survey please contact Katharine Peacock: katharine.peacock@comres.co.uk

To register for Pollwatch, a monthly newsletter update on the polls, please email: pollwatch@comres.co.uk

1. To what extent do you agree or disagree with the following statements about students?

Students tend to find it difficult to engage with the English literature curriculum Base: All English teachers

		Ger	nder			Ag	je								Region						Schoo	I type
	Total	Male F	emale	18-24	25-34	35-44	45-54	55-64	65+	East	East Mid- lands	London	North East	North West	Scot -land	South East	South West	Wales		orks / Humb	Public	Priv -ate
Significance Level: 90% Significance Level: 95%		a A	b B	c C	d D	e E	f F	g G	h H	i	j J	k K	I L	m M	n N	0	p P	q Q	r R	s S	t T	u U
Total	520 100%	229 100%	291 100%	20 100%	143 100%	154 100%	101 100%	93 100%	9 100%	55 100%	30 100%	179 100%	26 100%	41 100%	21 100%	69 100%	28 100%	7 100%	29 100%	35 100%	321 100%	199 100%
Strongly agree	95 18%	55 24% B	40 14%	2 10%	38 27% Fg	29 19% f	10 10%	15 16%	1 11%	3 5%	3 10%	53 30% IJImOP Rs	3 12%	6 15%	4 19% ir	10 14%	3 11%	4 57% IJLMn OPR S	1 3%	5 14%	55 17%	40 20%
Tend to agree	267 51%	119 52%	148 51%	10 50%	62 43%	91 59% DG	60 59% DG	40 43%	4 44%	34 62% MPq	18 60% mp	91 51%	14 54%	16 39%	10 48%	33 48%	10 36%	2 29%	18 62% mp	21 60% mp	153 48%	114 57% T
Tend to disagree	132 25%	46 20%	86 30% A	7 35%	37 26%	30 19%	26 26%	29 31% E	3 33%	15 27% k	8 27%	28 16%	6 23%	16 39% KS	6 29%	23 33% Ks	15 54% IJKLno grS	1 14%	8 28%	6 17%	92 29% U	40 20%
Strongly disagree	14 3%	3 1%	11 4% a	1 5%	4 3%	2 1%	3 3%	4 4%	-	- -	-	4 2%	2 8% I	2 5%	1 5%	3 4%	-	-	1 3%	1 3%	12 4% u	2 1%
Don't know	12 2%	6 3%	6 2%	-	2 1%	2 1%	2 2%	5 5% de	1 11% DE	3 5% o	1 3%	3 2%	1 4%	1 2%	-	-	-	-	1 3%	2 6% O	9 3%	3 2%
Nets																						
Agree	362 70%	174 76% B	188 65%	12 60%	100 70% 9	120 78% cG	70 69%	55 59%	5 56%	37 67% p	21 70% p	144 80% IIMOPr	17 65%	22 54%	14 67%	43 62%	13 46%	6 86% p	19 66%	26 74% mP	208 65%	154 77% T
Disagree	146 28%	49 21%	97 33% A	8 40% e	41 29%	32 21%	29 29%	33 35% E	3 33%	15 27%	8 27%	32 18%	8 31%	18 44% iKS	7 33% k	26 38% Ks	15 54% IJKlqrS	1 14%	9 31%	7 20%	104 32% U	42 21%



1. To what extent do you agree or disagree with the following statements about students?

Students tend to find it hard to connect with older literary texts Base: All English teachers

		Ge	ender			A	ge								Region						Schoo	ol type
	Total	Male	Female	18-24	25-34	35-44	45-54	55-64	65+	East	East Mid- lands	London	North East	North West	Scot -land	South East	South West	Wales	West Mid- lands	Yorks / Humb	Public	Priv -ate
Significance Level: 90% Significance Level: 95%		a A	b B	c C	d D	e E	f F	g G	h H	i	j J	k K	I L	m M	n N	0 O	p P	q Q	r R	s S	t T	u U
Total	520 100%	229 100%	291 100%	20 100%	143 100%	154 100%	101 100%	93 100%	9 100%	55 100%	30 100%	179 100%	26 100%	41 100%	21 100%	69 100%	28 100%	7 100%	29 100%	35 100%	321 100%	199 100%
Strongly agree	150 29%	65 28%	85 29%	6 30% h	44 31% h	42 27% h	30 30% h	28 30% h	-	13 24%	9 30%	58 32% M	6 23%	6 15%	5 24%	22 32% M	11 39% M	4 57% ilMs	8 28%	8 23%	97 30%	53 27%
Tend to agree	279 54%	125 55%	154 53%	8 40%	73 51%	89 58%	53 52%	50 54%	6 67%	33 60%	16 53%	93 52%	13 50%	23 56%	14 67%	33 48%	12 43%	3 43%	16 55%	23 66% op	171 53%	108 54%
Tend to disagree	80 15%	34 15%	46 16%	5 25%	23 16%	22 14%	16 16%	12 13%	2 22%	8 15%	5 17%	25 14%	4 15%	12 29% iKnS	2 10%	13 19% s	5 18%	-	4 14%	2 6%	44 14%	36 18%
Strongly disagree	8 2%	3 1%	5 2%	1 5% e	3 2%	1 1%	1 1%	2 2%	-	1 2%	-	2 1%	2 8% Km	-	-	1 1%	-	-	1 3%	1 3%	7 2%	1 1%
Don't know	3 1%	2 1%	1 *	-	-	-	1 1%	1 1% I	1 11% DEFG	-	-	1 1%	1 4%	-	-	-	-	-	-	1 3%	2 1%	1 1%
Nets																						
Agree	429 83%	190 83%	239 82%	14 70%	117 82%	131 85% c	83 82%	78 84%	6 67%	46 84%	25 83%	151 84% M	19 73%	29 71%	19 90% m	55 80%	23 82%	7 100%	24 83%	31 89% m	268 83%	161 81%
Disagree	88 17%	37 16%	51 18%	6 30% e	26 18%	23 15%	17 17%	14 15%	2 22%	9 16%	5 17%	27 15%	6 23%	12 29% KnS	2 10%	14 20%	5 18%	-	5 17%	3 9%	51 16%	37 19%



1. To what extent do you agree or disagree with the following statements about students?

Students generally prefer digital media to reading books Base: All English teachers

		Ge	ender			Ą	ge								Region						Schoo	I type
	Total	Male	Female	18-24	25-34	35-44	45-54	55-64	65+	East	East Mid- lands	London	North East	North West	Scot -land	South East	South West	Wales	West Mid- lands	Yorks / Humb	Public	Priv -ate
Significance Level: 90% Significance Level: 95%		a A	b B	c C	d D	e E	f F	g G	h H	i	j J	k K	l L	m M	n N	0 0	p P	q Q	r R	s S	t T	u U
Total	520 100%	229 100%	291 100%	20 100%	143 100%	154 100%	101 100%	93 100%	9 100%	55 100%	30 100%	179 100%	26 100%	41 100%	21 100%	69 100%	28 100%	7 100%	29 100%	35 100%	321 100%	199 100%
Strongly agree	163 31%	76 33%	87 30%	5 25%	56 39% egh	45 29%	31 31%	25 27%	1 11%	12 22%	8 27%	66 37% I	6 23%	10 24%	7 33%	22 32%	11 39% i	2 29%	10 34%	9 26%	102 32%	61 31%
Tend to agree	271 52%	122 53%	149 51%	12 60%	71 50%	87 56% f	46 46%	50 54%	5 56%	27 49%	19 63%	95 53%	14 54%	25 61%	12 57%	32 46%	13 46%	3 43%	15 52%	16 46%	164 51%	107 54%
Tend to disagree	68 13%	22 10%	46 16% A	3 15%	11 8%	20 13%	18 18% D	13 14%	3 33% De	15 27% jKNopr	3 10%	14 8%	4 15%	6 15%	1 5%	10 14%	3 11%	-	3 10%	9 26% Kn	41 13%	27 14%
Strongly disagree	8 2%	4 2%	4 1%	-	2 1%	1 1%	4 4% e	1 1%	-	1 2%	-	2 1%	1 4%	-	-	3 4%	1 4%	-	-		7 2%	1 1%
Don't know	10 2%	5 2%	5 2%		3 2%	1 1%	2 2%	4 4% E	-	-	-	2 1%	1 4%	-	1 5%	2 3%		2 29% IJKIMnO P RS	1 3%	1 3%	7 2%	3 2%
Nets																						
Agree	434 83%	198 86%	236 81%	17 85%	127 89% Fgh	132 86% f	77 76%	75 81%	6 67%	39 71%	27 90% Is	161 90% IIOS	20 77%	35 85% i	19 90% is	54 78%	24 86%	5 71%	25 86%	25 71%	266 83%	168 84%
Disagree	76 15%	26 11%	50 17% a	3 15%	13 9%	21 14%	22 22% De	14 15%	3 33% D	16 29% JKmNr	3 10%	16 9%	5 19%	6 15%	1 5%	13 19% K	4 14%	-	3 10%	9 26% Kn	48 15%	28 14%



1. To what extent do you agree or disagree with the following statements about students?

Students find it hard to identify with many of the celebrated classic authors of English literature (e.g. Dickens, Bronte, Wordsworth, Shelley, Austen)
Base: All English teachers

		Ge	ender			Aç	ge								Region						Schoo	l type
	Total	Male	Female	18-24	25-34	35-44	45-54	55-64	65+	East	East Mid- lands	London	North East	North West	Scot -land	South East	South West	Wales	West Mid- lands	Yorks / Humb	Public	Priv -ate
Significance Level: 90% Significance Level: 95%		a A	b B	c C	d D	e E	f F	g G	h H	i	j J	k K	l L	m M	n N	0 0	p P	q Q	r R	s S	t T	u U
Total	520 100%	229 100%	291 100%	20 100%	143 100%	154 100%	101 100%	93 100%	9 100%	55 100%	30 100%	179 100%	26 100%	41 100%	21 100%	69 100%	28 100%	7 100%	29 100%	35 100%	321 100%	199 100%
Strongly agree	132 25%	64 28%	68 23%	6 30%	39 27%	38 25%	29 29%	19 20%	1 11%	15 27%	7 23%	55 31% mr	4 15%	7 17%	4 19%	18 26%	9 32%	3 43% r	4 14%	6 17%	86 27%	46 23%
Tend to agree	293 56%	120 52%	173 59%	8 40%	81 57%	90 58%	51 50%	57 61% c	6 67%	26 47%	18 60%	96 54%	14 54%	23 56%	15 71% i	36 52%	16 57%	4 57%	18 62%	27 77% IKImOp	183 57%	110 55%
Tend to disagree	84 16%	40 17%	44 15%	6 30%	22 15%	24 16%	16 16%	14 15%	2 22%	14 25% kS	4 13%	26 15%	6 23% s	10 24% S	2 10%	12 17%	3 11%	-	5 17%	2 6%	46 14%	38 19%
Strongly disagree	5 1%	2 1%	3 1%	-	1 1%	1 1%	2 2%	1 1%	-	- -	-	-	1 4% K	1 2% K	-	2 3% K	-	-	1 3% K	-	3 1%	2 1%
Don't know	6 1%	3 1%	3 1%	-	-	1 1%	3 3% D	2 2% d	-	-	1 3%	2 1%	1 4%	-	-	1 1%	-	-	1 3%	-	3 1%	3 2%
Nets																						
Agree	425 82%	184 80%	241 83%	14 70%	120 84%	128 83%	80 79%	76 82%	7 78%	41 75%	25 83%	151 84% ilm	18 69%	30 73%	19 90% I	54 78%	25 89% I	7 100%	22 76%	33 94% ILMOR	269 84%	156 78%
Disagree	89 17%	42 18%	47 16%	6 30%	23 16%	25 16%	18 18%	15 16%	2 22%	14 25% kS	4 13%	26 15%	7 27% S	11 27% kS	2 10%	14 20% s	3 11%	-	6 21% s	2 6%	49 15%	40 20%



1. To what extent do you agree or disagree with the following statements about students?

Students find it difficult to perceive the classic authors of English literature as 'real people' Base: All English teachers

		Ge	nder			Α	ge								Regio	n					Schoo	l type
	Total	Male	Female	18-24	25-34	35-44	45-54	55-64	65+	East	East Mid- lands	London	North East	North West	Scot -land	South East	South West	Wales	West Mid- lands	Yorks / Humb	Public	Priv -ate
Significance Level: 90% Significance Level: 95%	Total	a A	b B	c C	d D	e E	f F	g G	h H	i	j J	k K	l L	m M	n N	0 0	p P	q Q	r R	s S	t T	u U
Total	520 100%	229 100%	291 100%	20 100%	143 100%	154 100%	101 100%	93 100%	9 100%	55 100%	30 100%	179 100%	26 100%	41 100%	21 100%	69 100%	28 100%	7 100%	29 100%	35 100%	321 100%	199 100%
Strongly agree	126 24%	58 25%	68 23%	5 25%	41 29% g	36 23%	26 26%	17 18%	1 11%	8 15%	7 23%	56 31% IM	5 19%	6 15%	4 19%	16 23%	5 18%	4 57% IjIMnoPR	5 17%	10 29%	79 25%	47 24%
Tend to agree	267 51%	117 51%	150 52%	9 45%	68 48%	89 58% d	51 50%	46 49%	4 44%	36 65% jlOq	13 43%	95 53%	11 42%	20 49%	12 57%	30 43%	14 50%	2 29%	14 48%	20 57%	161 50%	106 53%
Tend to disagree	103 20%	46 20%	57 20%	6 30%	28 20%	25 16%	16 16%	25 27% Ef	3 33%	9 16%	8 27% k	23 13%	8 31% Ks	12 29% Ks	4 19%	18 26% Ks	8 29% Ks	-	9 31% Kqs	4 11%	64 20%	39 20%
Strongly disagree	14 3%	4 2%	10 3%	-	4 3%	3 2%	4 4%	3 3%	-	2 4%	1 3%	2 1%	1 4%	3 7% K	-	4 6% K	1 4%	-	-		11 3%	3 2%
Don't know	10 2%	4 2%	6 2%	-	2 1%	1 1%	4 4% e	2 2%	1 11% DE	-	1 3%	3 2%	1 4%	-	1 5%	1 1%	-	1 14% IKMOp	1 3%	1 3%	6 2%	4 2%
Nets																						
Agree	393 76%	175 76%	218 75%	14 70%	109 76%	125 81% Gh	77 76%	63 68%	5 56%	44 80% Im	20 67%	151 84% JLMOPR	16 62%	26 63%	16 76%	46 67%	19 68%	6 86%	19 66%	30 86% jLMOpr	240 75%	153 77%
Disagree	117 23%	50 22%	67 23%	6 30%	32 22%	28 18%	20 20%	28 30% Ef	3 33%	11 20%	9 30% Ks	25 14%	9 35% KqS	15 37% iKqS	4 19%	22 32% KqS	9 32% KqS	-	9 31% Kqs	4 11%	75 23%	42 21%



1. To what extent do you agree or disagree with the following statements about students?

Net: Agree Base: All English teachers

		Ge	ender			Α	ge								Region						Schoo	ol type
	Total	Male	Female	18-24	25-34	35-44	45-54	55-64	65+	East	East Mid- lands	London	North East	North West	Scot -land	South East	South West	Wales	West Mid- lands	Yorks / Humb	Public	Priv -ate
Significance Level: 90% Significance Level: 95%		a A	b B	c C	d D	e E	f F	g G	h H	i	j J	k K	I L	m M	n N	0 O	p P	q Q	r R	s S	t T	u U
Total	520 100%	229 100%	291 100%	20 100%	143 100%	154 100%	101 100%	93 100%	9 100%	55 100%	30 100%	179 100%	26 100%	41 100%	21 100%	69 100%	28 100%	7 100%	29 100%	35 100%	321 100%	199 100%
Students generally prefer digital media to reading books	434 83%	198 86%	236 81%	17 85%	127 89% Fgh	132 86% f	77 76%	75 81%	6 67%	39 71%	27 90% Is	161 90% IIOS	20 77%	35 85% i	19 90% is	54 78%	24 86%	5 71%	25 86%	25 71%	266 83%	168 84%
Students tend to find it hard to connect with older literary texts	429 83%	190 83%	239 82%	14 70%	117 82%	131 85% c	83 82%	78 84%	6 67%	46 84%	25 83%	151 84% M	19 73%	29 71%	19 90% m	55 80%	23 82%	7 100%	24 83%	31 89% m	268 83%	161 81%
Students find it hard to identify with many of the celebrated classic authors of English literature (e.g. Dickens, Bronte, Wordsworth, Shelley, Austen)	425 82%	184 80%	241 83%	14 70%	120 84%	128 83%	80 79%	76 82%	7 78%	41 75%	25 83%	151 84% ilm	18 69%	30 73%	19 90%	54 78%	25 89%	7 100%	22 76%	33 94% ILMOR	269 84%	156 78%
Students find it difficult to perceive the classic authors of English literature as 'real people'	393 76%	175 76%	218 75%	14 70%	109 76%	125 81% Gh	77 76%	63 68%	5 56%	44 80% Im	20 67%	151 84% JLMOPR	16 62%	26 63%	16 76%	46 67%	19 68%	6 86%	19 66%	30 86% jLMOpr	240 75%	153 77%
Students tend to find it difficult to engage with the English literature curriculum	362 70%	174 76% B	188 65%	12 60%	100 70% g	120 78% cG	70 69%	55 59%	5 56%	37 67% p	21 70% p	144 80% IIMOPr	17 65%	22 54%	14 67%	43 62%	13 46%	6 86% p	19 66%	26 74% mP	208 65%	154 77% T



2. To what extent do you agree or disagree with the following statements about sources of information for students?

Students have access to the resources that they need to help them achieve the best possible exam grades

Base: All English teachers

		Ge	nder			A	ge	-							Region						Schoo	l type
	Total	Male	Female	18-24	25-34	35-44	45-54	55-64	65+	East	East Mid- lands	London	North East	North West	Scot -land	South East	South West	Wales	West Mid- lands	Yorks / Humb	Public	Priv -ate
Significance Level: 90% Significance Level: 95%		a A	b B	c C	d D	e E	f F	g G	h H	i I	j J	k K	I L	m M	n N	0 O	p P	q Q	r R	s S	t T	u U
Total	520 100%	229 100%	291 100%	20 100%	143 100%	154 100%	101 100%	93 100%	9 100%	55 100%	30 100%	179 100%	26 100%	41 100%	21 100%	69 100%	28 100%	7 100%	29 100%	35 100%	321 100%	199 100%
Strongly agree	158 30%	88 38% B	70 24%	5 25%	59 41% FGH	54 35% FGH	19 19%	21 23%	-	13 24%	8 27%	80 45% IjLMNOPr	4 15%	6 15%	3 14%	16 23%	6 21%	1 14%	8 28%	13 37% IMn	81 25%	77 39% T
Tend to agree	256 49%	106 46%	150 52%	11 55%	65 45%	65 42%	59 58% DE	49 53%	7 78% dE	29 53%	13 43%	78 44%	15 58%	24 59% k	13 62%	39 57% k	11 39%	4 57%	15 52%	15 43%	165 51%	91 46%
Tend to disagree	82 16%	26 11%	56 19% A	4 20%	15 10%	29 19% D	16 16%	16 17%	2 22%	10 18%	8 27% K	18 10%	3 12%	8 20% k	3 14%	12 17%	7 25% K	2 29%	5 17%	6 17%	56 17%	26 13%
Strongly disagree	13 3%	4 2%	9 3%	-	3 2%	3 2%	5 5%	2 2%	-	-	1 3%	2 1%	2 8% IK	2 5%	1 5%	1 1%	3 11% IKOr	-	-	1 3%	12 4% U	1 1%
Don't know	11 2%	5 2%	6 2%	-	1 1%	3 2%	2 2%	5 5% D	-	3 5% K	-	1 1%	2 8% K	1 2%	1 5% k	1 1%	1 4%	-	1 3%	-	7 2%	4 2%
Nets																						
Agree	414 80%	194 85% B	220 76%	16 80%	124 87% EfG	119 77%	78 77%	70 75%	7 78%	42 76%	21 70%	158 88% IJLMoP	19 73%	30 73%	16 76%	55 80% p	17 61%	5 71%	23 79%	28 80% p	246 77%	168 84% T
Disagree	95 18%	30 13%	65 22% A	4 20%	18 13%	32 21% d	21 21% d	18 19%	2 22%	10 18%	9 30% K	20 11%	5 19%	10 24% K	4 19%	13 19%	10 36% iKo	2 29%	5 17%	7 20%	68 21% U	27 14%



2. To what extent do you agree or disagree with the following statements about sources of information for students?

Students tend to leave school with very little experience of seeing original hand-written drafts or historical documents Base: All English teachers

		Ge	ender			Αç	je								Regio	n					Schoo	l type
	Total	Male	Female	18-24	25-34	35-44	45-54	55-64	65+	East	East Mid- lands	London	North East	North West	Scot -land	South East	South West	Wales	West Mid- lands	Yorks / Humb	Public	Priv -ate
Significance Level: 90% Significance Level: 95%		a A	b B	c C	d D	e E	f F	g G	h H	i I	j J	k K	l L	m M	n N	0 O	p P	q Q	r R	s S	t T	u U
Total	520 100%	229 100%	291 100%	20 100%	143 100%	154 100%	101 100%	93 100%	9 100%	55 100%	30 100%	179 100%	26 100%	41 100%	21 100%	69 100%	28 100%	7 100%	29 100%	35 100%	321 100%	199 100%
Strongly agree	218 42%	91 40%	127 44%	5 25%	66 46% c	59 38%	45 45%	39 42%	4 44%	21 38% j	6 20%	83 46% Jm	12 46% J	13 32%	8 38%	31 45% J	12 43% j	2 29%	11 38%	19 54% Jm	131 41%	87 44%
Tend to agree	223 43%	97 42%	126 43%	6 30%	53 37%	76 49% D	44 44%	40 43%	4 44%	24 44%	17 57%	74 41%	9 35%	16 39%	12 57%	28 41%	13 46%	4 57%	13 45%	13 37%	135 42%	88 44%
Tend to disagree	61 12%	34 15% b	27 9%	6 30% dEFG	20 14%	16 10%	8 8%	10 11%	1 11%	7 13% p	5 17% P	18 10% p	3 12% p	10 24% KnPs	1 5%	10 14% P	-	-	4 14% P	3 9%	39 12%	22 11%
Strongly disagree	10 2%	4 2%	6 2%	2 10% DEg	1 1%	2 1%	3 3%	2 2%	-	1 2%	2 7% KO	1 1%	2 8% KO	1 2%	-	-	2 7% KO	-	1 3%	-	9 3% u	1 1%
Don't know	8 2%	3 1%	5 2%	1 5% e	3 2%	1 1%	1 1%	2 2%	-	2 4%	-	3 2%	-	1 2%	-	-	1 4%	1 14% JKInORS	-	-	7 2%	1 1%
Nets																						
Agree	441 85%	188 82%	253 87%	11 55%	119 83% C	135 88% C	89 88% C	79 85% C	8 89% c	45 82%	23 77%	157 88% M	21 81%	29 71%	20 95% jM	59 86% m	25 89% m	6 86%	24 83%	32 91% M	266 83%	175 88%
Disagree	71 14%	38 17% b	33 11%	8 40% DEFG	21 15%	18 12%	11 11%	12 13%	1 11%	8 15%	7 23% knp	19 11%	5 19%	11 27% KNPS	1 5%	10 14%	2 7%	-	5 17%	3 9%	48 15%	23 12%



2. To what extent do you agree or disagree with the following statements about sources of information for students?

It is inspiring for students to experience original manuscripts and drafts Base: All English teachers

		Ge	ender			Α	ge								Region						Schoo	l type
	Total	Male	Female	18-24	25-34	35-44	45-54	55-64	65+	East	East Mid- lands	London	North East	North West	Scot -land	South East	South West	Wales	West Mid- lands	Yorks / Humb	Public	Priv -ate
Significance Level: 90% Significance Level: 95%		a A	b B	c C	d D	e E	f F	g G	h H	i I	j J	k K	I L	m M	n N	0 O	p P	q Q	r R	s S	t T	u U
Total	520 100%	229 100%	291 100%	20 100%	143 100%	154 100%	101 100%	93 100%	9 100%	55 100%	30 100%	179 100%	26 100%	41 100%	21 100%	69 100%	28 100%	7 100%	29 100%	35 100%	321 100%	199 100%
Strongly agree	181 35%	103 45% B	78 27%	5 25%	59 41% FG	61 40% fg	28 28%	26 28%	2 22%	14 25%	7 23%	87 49% IJOPR	10 38% R	15 37% R	7 33% r	17 25%	6 21%	3 43% R	3 10%	12 34% R	92 29%	89 45% T
Tend to agree	244 47%	92 40%	152 52% A	8 40%	64 45%	73 47%	52 51%	41 44%	6 67%	31 56% KL	17 57% kl	70 39%	8 31%	19 46%	10 48%	37 54% KL	15 54% I	2 29%	19 66% KLq	16 46%	162 50% U	82 41%
Tend to disagree	64 12%	21 9%	43 15% a	6 30% DEF	14 10%	15 10%	10 10%	18 19% DEf	1 11%	5 9%	6 20% k	17 9%	5 19%	4 10%	2 10%	11 16%	4 14%	1 14%	5 17%	4 11%	44 14%	20 10%
Strongly disagree	6 1%	2 1%	4 1%	1 5% De	-	1 1%	2 2% d	2 2% d	-	- -	-	1 1%	2 8% IKO	1 2%	1 5% ko	-	-	-	1 3%	-	4 1%	2 1%
Don't know	25 5%	11 5%	14 5%	-	6 4%	4 3%	9 9% E	6 6%	-	5 9% jK	-	4 2%	1 4%	2 5%	1 5%	4 6%	3 11% jK	1 14% Jk	1 3%	3 9% k	19 6%	6 3%
Nets																						
Agree	425 82%	195 85% b	230 79%	13 65%	123 86% CG	134 87% CfG	80 79%	67 72%	8 89%	45 82%	24 80%	157 88% Lopr	18 69%	34 83%	17 81%	54 78%	21 75%	5 71%	22 76%	28 80%	254 79%	171 86% t
Disagree	70 13%	23 10%	47 16% A	7 35% DEF	14 10%	16 10%	12 12%	20 22% DEf	1 11%	5 9%	6 20%	18 10%	7 27% IK	5 12%	3 14%	11 16%	4 14%	1 14%	6 21% k	4 11%	48 15%	22 11%



2. To what extent do you agree or disagree with the following statements about sources of information for students?

It is difficult to inspire students with the literary resources currently available Base: All English teachers

		G	ender			Age)							ı	Region						Schoo	I type
	Total	Male	Female	18-24	25-34	35-44	45-54	55-64	65+	East	East Mid- lands	London	North East	North West	Scot -land	South East	South West	Wales	West Mid- lands	Yorks / Humb	Public	Priv -ate
Significance Level: 90%	TOtal	iviale	remale b	10-24 C	25-54 d	33-44 e	40-04 f	9 g	h	East	ianus	k	⊑ası 	m	-iaiiu n	0	n	q	r	S	t	u -ale
Significance Level: 95%		Ä	В	č	Ď	Ē	F	Ğ	H	i	Ĵ	K	Ĺ	M	N	Ö	P	Q	R	Š	Ť	Ü
Total	520 100%	229 100%	291 100%	20 100%	143 100%	154 100%	101 100%	93 100%	9 100%	55 100%	30 100%	179 100%	26 100%	41 100%	21 100%	69 100%	28 100%	7 100%	29 100%	35 100%	321 100%	199 100%
Strongly agree	91 18%	58 25% B	33 11%	-	46 32% CEFGH	30 19% CFG	9 9%	6 6%	-	12 22% OPRS	3 10%	59 33% JLMNOPq RS	2 8%	4 10%	2 10%	5 7%	1 4%	-	1 3%	2 6%	39 12%	52 26% T
Tend to agree	207 40%	99 43%		9 45%	56 39%	72 47% G	38 38%	29 31%	3 33%	20 36%	10 33%	66 37%		18 44%	10 48%	29 42%	10 36%	4 57%	13 45%	17 49%	125 39%	82 41%
Tend to disagree	175 34%	52 23%	Α	10 50% DE	31 22%	39 25%	45 45% DE	46 49% DE	4 44%	20 36% K	13 43% K	39 22%	10 38% k	17 41% K	7 33%	29 42% K	13 46% K	2 29%	13 45% K	12 34%	119 37% U	56 28%
Strongly disagree	37 7%	15 7%	22 8%	1 5%	8 6%	11 7%	8 8%	8 9%	1 11%	3 5%	3 10%	11 6%	3 12%	2 5%	2 10%	6 9%	3 11%	1 14%	1 3%	2 6%	30 9% U	7 4%
Don't know	10 2%	5 2%	5 2%	-	2 1%	2 1%	1 1%	4 4%	1 11% DEF	-	1 3%	4 2%	1 4%	-	-	-	1 4%	-	1 3%	2 6% iO	8 2%	2 1%
Nets																						
Agree	298 57%	157 69% B	141 48%	9 45%	102 71% CFGH	102 66% cFGH	47 47%	35 38%	3 33%	32 58%	13 43%	125 70% JLMOPRs	12 46%	22 54%	12 57%	34 49%	11 39%	4 57%	14 48%	19 54%	164 51%	134 67% T
Disagree	212 41%	67 29%	145 50% A	11 55% DE	39 27%	50 32%	53 52% DE	54 58% DE	5 56% d	23 42% k	16 53% K	50 28%	13 50% K	19 46% K	9 43%	35 51% K	16 57% K	3 43%	14 48% K	14 40%	149 46% U	63 32%

Columns Tested: A,B - C,D,E,F,G,H - I,J,K,L,M,N,O,P,Q,R,S - T,U



2. To what extent do you agree or disagree with the following statements about sources of information for students?

Students often rely on online sources when conducting research Base: All English teachers

		Ge	ender			Α	ge								Region						Schoo	ol type
	Total	Male	Female	18-24	25-34	35-44	45-54	55-64	65+	East	East Mid- lands	London	North East	North West	Scot -land	South East	South West	Wales	West Mid- lands	Yorks / Humb	Public	Priv -ate
Significance Level: 90% Significance Level: 95%		a A	b B	c C	d D	e E	f F	g G	h H	i I	j J	k K	I L	m M	n N	0 O	p P	q Q	r R	s S	t T	u U
Total	520 100%	229 100%	291 100%	20 100%	143 100%	154 100%	101 100%	93 100%	9 100%	55 100%	30 100%	179 100%	26 100%	41 100%	21 100%	69 100%	28 100%	7 100%	29 100%	35 100%	321 100%	199 100%
Strongly agree	299 58%	116 51%	183 63% A	7 35%	86 60% C	87 56% c	55 54%	59 63% C	5 56%	26 47%	18 60%	100 56%	13 50%	22 54%	11 52%	41 59%	21 75% Iklm	6 86% il	19 66%	22 63%	192 60%	107 54%
Tend to agree	182 35%	92 40% B	90 31%	5 25%	46 32%	58 38%	38 38%	31 33%	4 44%	26 47% jPr	8 27%	63 35%	9 35%	16 39%	10 48% p	24 35%	6 21%	1 14%	8 28%	11 31%	109 34%	73 37%
Tend to disagree	28 5%	15 7%	13 4%	3 15% eG	8 6%	8 5%	7 7%	2 2%	-	3 5%	2 7%	12 7%	1 4%	2 5%	-	4 6%	1 4%	-	2 7%	1 3%	11 3%	17 9% T
Strongly disagree	4 1%	1 *	3 1%	-	2 1%	1 1%	1 1%	-	-	-	1 3% K	-	1 4% K	1 2% K	-	-	-	-	-	1 3% K	3 1%	1 1%
Don't know	7 1%	5 2%	2 1%	5 25% DEFG	1 1%	-	-	1 1%	-	-	1 3%	4 2%	2 8% ImO	-	-	-	-	-	-	-	6 2%	1 1%
Nets																						
Agree	481 93%	208 91%	273 94%	12 60%	132 92% C	145 94% C	93 92% C	90 97% C	9 100% C	52 95%	26 87%	163 91%	22 85%	38 93%	21 100% jl	65 94%	27 96%	7 100%	27 93%	33 94%	301 94%	180 90%
Disagree	32 6%	16 7%	16 5%	3 15% G	10 7% g	9 6%	8 8% g	2 2%	-	3 5%	3 10%	12 7%	2 8%	3 7%	-	4 6%	1 4%	-	2 7%	2 6%	14 4%	18 9% T



2. To what extent do you agree or disagree with the following statements about sources of information for students?

Students would benefit from being taught using material that brings to life the historical, social and political contexts in which classic literary texts were written Base: All English teachers

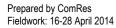
		G	ender			Α	ge								Region						Schoo	I type
	Total	Male	Female	18-24	25-34	35-44	45-54	55-64	65+	East	East Mid- lands	London	North East	North West	Scot -land	South East	South West	Wales	West Mid- lands	Yorks / Humb	Public	Priv -ate
Significance Level: 90%		а	b	C	d	е	f	g	h	i	j	k		m	n	0	р	q	r	S	t	u
Significance Level: 95%		Α	В	С	D	Е	F	G	Н	1	J	K	L	М	N	0	Р	Q	R	S	Т	U
Total	520 100%	229 100%	291 100%	20 100%	143 100%	154 100%	101 100%	93 100%	9 100%	55 100%	30 100%	179 100%	26 100%	41 100%	21 100%	69 100%	28 100%	7 100%	29 100%	35 100%	321 100%	199 100%
Strongly agree	248 48%	106 46%	142 49%	7 35%	72 50% H	70 45% H	54 53% H	44 47% H	1 11%	24 44%	9 30%	92 51% J	13 50%	19 46%	8 38%	37 54% J	13 46%	4 57%	13 45%	16 46%	147 46%	101 51%
Tend to agree	232 45%	101 44%	131 45%	11 55%	59 41%	72 47%	39 39%	44 47%	7 78% DeFg	27 49%	16 53%	75 42%	9 35%	20 49%	13 62% kl	29 42%	12 43%	3 43%	11 38%	17 49%	156 49% U	76 38%
Tend to disagree	31 6%	17 7%	14 5%	1 5%	10 7%	10 6%	6 6%	3 3%	1 11%	4 7%	4 13% mnOS	12 7%	1 4%	1 2%	-	2 3%	3 11% s	-	4 14% mnOS	-	12 4%	19 10% T
Strongly disagree	4 1%	2 1%	2 1%	1 5% EG	1 1%	-	2 2% e	-	-	-	-	-	2 8% IKO	1 2% K	-	-	-	-	-	1 3% K	3 1%	1 1%
Don't know	5 1%	3 1%	2 1%	-	1 1%	2 1%	-	2 2%	-	-	1 3% K	-	1 4% K	-	-	1 1%	-	-	1 3% K	1 3% K	3 1%	2 1%
Nets																						
Agree	480 92%	207 90%	273 94%	18 90%	131 92%	142 92%	93 92%	88 95%	8 89%	51 93%	25 83%	167 93% jr	22 85%	39 95% r	21 100% jlr	66 96% JIR	25 89%	7 100%	24 83%	33 94%	303 94% U	177 89%
Disagree	35 7%	19 8%	16 5%	2 10%	11 8%	10 6%	8 8%	3 3%	1 11%	4 7%	4 13% nO	12 7%	3 12% o	2 5%	-	2 3%	3 11%	-	4 14% nO	1 3%	15 5%	20 10% T



2. To what extent do you agree or disagree with the following statements about sources of information for students?

The easily accessible resources tend to be uninteresting for students Base: All English teachers

		Ge	ender			A	ge								Region)					Schoo	I type
	Total	Male	Female	18-24	25-34	35-44	45-54	55-64	65+	East	East Mid- lands	London	North East	North West	Scot -land	South East	South West	Wales	West Mid- lands	Yorks / Humb	Public	Priv -ate
Significance Level: 90% Significance Level: 95%		a A	b B	c C	d D	e E	f F	g G	h H	i I	j J	k K	I L	m M	n N	0	p P	q Q	r R	s S	t T	u U
Total	520 100%	229 100%	291 100%	20 100%	143 100%	154 100%	101 100%	93 100%	9 100%	55 100%	30 100%	179 100%	26 100%	41 100%	21 100%	69 100%	28 100%	7 100%	29 100%	35 100%	321 100%	199 100%
Strongly agree	105 20%	68 30% B	37 13%	2 10%	45 31% CFG	37 24% FG	11 11%	9 10%	1 11%	11 20% Mo	2 7%	64 36% IJMnOqRS	6 23% jMo	1 2%	3 14% m	6 9%	6 21% Mo	-	3 10%	3 9%	46 14%	59 30% T
Tend to agree	200 38%	86 38%	114 39%	7 35%	54 38%	66 43% G	43 43% G	26 28%	4 44%	20 36%	9 30%	68 38%	11 42%	20 49% p	6 29%	27 39%	7 25%	6 86% IJKLmNO P Rs	10 34%	16 46% p	119 37%	81 41%
Tend to disagree	160 31%	51 22%	109 37% A	7 35%	38 27%	38 25%	35 35% e	41 44% DEh	1 11%	15 27%	15 50% IKLq	39 22%	5 19%	15 37% K	8 38% k	25 36% K	10 36%	1 14%	13 45% KL	14 40% KI	111 35% U	49 25%
Strongly disagree	37 7%	13 6%	24 8%	2 10%	4 3%	10 6%	9 9% D	10 11% D	2 22% De	5 9% K	3 10% K	4 2%	3 12% K	4 10% K	3 14% K	8 12% K	3 11% K	-	2 7%	2 6%	31 10% U	6 3%
Don't know	18 3%	11 5%	7 2%	2 10% DE	2 1%	3 2%	3 3%	7 8% DE	1 11% De	4 7% k	1 3%	4 2%	1 4%	1 2%	1 5%	3 4%	2 7%	-	1 3%	-	14 4%	4 2%
Nets																						
Agree	305 59%	154 67% B	151 52%	9 45%	99 69% CFG	103 67% cFG	54 53% G	35 38%	5 56%	31 56% j	11 37%	132 74% IJMNOPR S	17 65% J	21 51%	9 43%	33 48%	13 46%	6 86% Jmnopr	13 45%	19 54%	165 51%	140 70% T
Disagree	197 38%	64 28%	133 46% A	9 45%	42 29%	48 31%	44 44% DE	51 55% DE	3 33%	20 36% k	18 60% IKLQ	43 24%	8 31%	19 46% K	11 52% Kq	33 48% Kq	13 46% K	1 14%	15 52% Kq	16 46% K	142 44% U	55 28%





Survey of English Teachers 2. To what extent do you agree or disagree with the following statements about sources of information for students?

Net: Agree Base: All English teachers

		G	ender			Α	ge								Region						Schoo	l type
	Total	Male	Female	18-24	25-34	35-44	45-54	55-64	65+	East	East Mid- lands	London	North East	North West	Scot -land	South East	South West	Wales	West Mid- lands	Yorks / Humb	Public	Priv -ate
Significance Level: 90% Significance Level: 95%		a A	b B	c C	d D	e E	f F	g G	h H	i I	j J	k K	I L	m M	n N	0 0	p P	q Q	r R	s S	t T	u U
Total	520 100%	229 100%	291 100%	20 100%	143 100%	154 100%	101 100%	93 100%	9 100%	55 100%	30 100%	179 100%	26 100%	41 100%	21 100%	69 100%	28 100%	7 100%	29 100%	35 100%	321 100%	199 100%
Students often rely on online sources when conducting research	481 93%	208 91%	273 94%	12 60%	132 92% C	145 94% C	93 92% C	90 97% C	9 100% C	52 95%	26 87%	163 91%	22 85%	38 93%	21 100% jl	65 94%	27 96%	7 100%	27 93%	33 94%	301 94%	180 90%
Students would benefit from being taught using material that brings to life the historical, social and political contexts in which classic literary texts were written Students tend to leave school with very little	480 92%	207 90%	273 94%	18 90%	131 92%	142 92%	93 92%	88 95%	8 89%	51 93%	25 83%	167 93% jr	22 85%	39 95% r	21 100% jlr	66 96% JIR	25 89%	7 100%	24 83%	33 94%	303 94% U	177 89%
experience of seeing original hand-written drafts or historical documents	441 85%	188 82%	253 87%	11 55%	119 83% C	135 88% C	89 88% C	79 85% C	8 89% c	45 82%	23 77%	157 88% M	21 81%	29 71%	20 95% jM	59 86% m	25 89% m	6 86%	24 83%	32 91% M	266 83%	175 88%
It is inspiring for students to experience original manuscripts and drafts	425 82%	195 85% b	230 79%	13 65%	123 86% CG	134 87% CfG	80 79%	67 72%	8 89%	45 82%	24 80%	157 88% Lopr	18 69%	34 83%	17 81%	54 78%	21 75%	5 71%	22 76%	28 80%	254 79%	171 86% t
Students have access to the resources that they need to help them achieve the best possible exam grades	414 80%	194 85% B	220 76%	16 80%	124 87% EfG	119 77%	78 77%	70 75%	7 78%	42 76%	21 70%	158 88% IJLMoP	19 73%	30 73%	16 76%	55 80% p	17 61%	5 71%	23 79%	28 80% p	246 77%	168 84% T
The easily accessible resources tend to be uninteresting for students	305 59%	154 67% B	151 52%	9 45%	99 69% CFG	103 67% cFG	54 53% G	35 38%	5 56%	31 56% j	11 37%	132 74% IJMNOP R S	17 65% J	21 51%	9 43%	33 48%	13 46%	6 86% Jmnopr	13 45%	19 54%	165 51%	140 70%

Columns Tested: A,B - C,D,E,F,G,H - I,J,K,L,M,N,O,P,Q,R,S - T,U



2. To what extent do you agree or disagree with the following statements about sources of information for students?

Net: Agree Base: All English teachers

Significance Level: 90% Significance Level: 95% Total It is difficult to inspire students with the literary resources currently available

	Ge	nder			Αç	ge								Region						Schoo	l type
Total	Male	Female	18-24	25-34	35-44	45-54	55-64	65+	East	East Mid- lands	London	North East	North West	Scot -land	South East	South West	Wales	West Mid- lands	Yorks / Humb	Public	Priv -ate
	а	b	С	d	е	f	g	h	i	j	k	I	m	n	0	р	q	r	s	t	u
	A	В	С	D	Ε	F	G	Н	l	J	K	L	M	N	0	Р	Q	R	S	Т Т	U
520	229	291	20	143	154	101	93	9	55	30	179	26	41	21	69	28	7	29	35	321	199
100%	100%	100%	100%	100%	100%	100%	100%	100%	100%	100%	100%	100%	100%	100%	100%	100%	100%	100%	100%	100%	100%
298	157	141	9	102	102	47	35	3	32	13	125	12	22	12	34	11	4	14	19	164	134
57%	69%	48%	45%	71%	66%	47%	38%	33%	58%	43%	70%	46%	54%	57%	49%	39%	57%	48%	54%	51%	67%
	В			CFGH	cFGH						JLMOPRs										Т



3. To what extent do you agree or disagree with the following statements as a teacher?

I often do not have enough time to collate the materials I want to make my lessons inspiring Base: All English teachers

		Ge	ender			Α	ge								Region						Schoo	ol type
	Total	Male	Female	18-24	25-34	35-44	45-54	55-64	65+	East	East Mid- lands	London	North East	North West	Scot -land	South East	South West	Wales	West Mid- lands	Yorks / Humb	Public	Priv -ate
Significance Level: 90% Significance Level: 95%		a A	b B	c C	d D	e E	f F	g G	h H	i	j J	k K	l L	m M	n N	0 O	p P	q Q	r R	s S	t T	u U
Total	520 100%	229 100%	291 100%	20 100%	143 100%	154 100%	101 100%	93 100%	9 100%	55 100%	30 100%	179 100%	26 100%	41 100%	21 100%	69 100%	28 100%	7 100%	29 100%	35 100%	321 100%	199 100%
Strongly agree	170 33%	75 33%	95 33%	4 20%	51 36%	45 29%	35 35%	33 35%	2 22%	15 27%	5 17%	71 40% iJM	10 38% j	9 22%	7 33%	22 32%	9 32%	3 43%	7 24%	12 34%	105 33%	65 33%
Tend to agree	223 43%	94 41%	129 44%	9 45%	63 44%	66 43%	39 39%	41 44%	5 56%	25 45%	14 47%	74 41%	8 31%	19 46%	11 52%	27 39%	12 43%	4 57%	12 41%	17 49%	142 44%	81 41%
Tend to disagree	95 18%	43 19%	52 18%	6 30% d	21 15%	27 18%	23 23%	16 17%	2 22%	14 25% K	6 20%	23 13%	4 15%	11 27% K	3 14%	17 25% K	6 21%	-	6 21%	5 14%	57 18%	38 19%
Strongly disagree	28 5%	15 7%	13 4%	1 5% G	8 6% G	15 10% fG	4 4% g	-	-	1 2%	5 17% IKnOPs	11 6%	3 12% iop	2 5%	-	2 3%	-	-	3 10% ip	1 3%	15 5%	13 7%
Don't know	4 1%	2 1%	2 1%	-	-	1 1%	-	3 3% Df	-	- -	-	-	1 4% K	-	-	1 1%	1 4% K	-	1 3% K	-	2 1%	2 1%
Nets																						
Agree	393 76%	169 74%	224 77%	13 65%	114 80%	111 72%	74 73%	74 80%	7 78%	40 73%	19 63%	145 81% Jmor	18 69%	28 68%	18 86% j	49 71%	21 75%	7 100% jmr	19 66%	29 83% j	247 77%	146 73%
Disagree	123 24%	58 25%	65 22%	7 35% g	29 20%	42 27% g	27 27%	16 17%	2 22%	15 27%	11 37% Knqs	34 19%	7 27%	13 32% kq	3 14%	19 28%	6 21%	-	9 31% q	6 17%	72 22%	51 26%



3. To what extent do you agree or disagree with the following statements as a teacher?

I would like more resources to enable me to bring my lessons to life Base: All English teachers

		Ge	ender			A	ge								Region						Schoo	ol type
	Total	Male	Female	18-24	25-34	35-44	45-54	55-64	65+	East	East Mid- lands	London	North East	North West	Scot -land	South East	South West	Wales	West Mid- lands	Yorks / Humb	Public	Priv -ate
Significance Level: 90% Significance Level: 95%		a A	b B	c C	d D	e E	f F	g G	h H	i	j J	k K	I L	m M	n N	0 O	p P	q Q	r R	s S	t T	u U
Total	520 100%	229 100%	291 100%	20 100%	143 100%	154 100%	101 100%	93 100%	9 100%	55 100%	30 100%	179 100%	26 100%	41 100%	21 100%	69 100%	28 100%	7 100%	29 100%	35 100%	321 100%	199 100%
Strongly agree	217 42%	104 45%	113 39%	6 30%	69 48% G	71 46% G	39 39%	30 32%	2 22%	17 31%	8 27%	91 51% IJnO	10 38%	19 46% jo	6 29%	20 29%	13 46%	3 43%	12 41%	18 51% iJO	121 38%	96 48% T
Tend to agree	250 48%	100 44%	150 52% a	10 50%	66 46%	67 44%	50 50%	50 54%	7 78% dE	28 51%	17 57%	76 42%	11 42%	17 41%	13 62% k	43 62% KIMp	12 43%	3 43%	14 48%	16 46%	168 52% U	82 41%
Tend to disagree	42 8%	19 8%	23 8%	1 5%	7 5%	15 10%	10 10%	9 10%	-	10 18% KoS	4 13% kS	9 5%	3 12% S	3 7%	2 10% s	5 7%	3 11% s	1 14% S	2 7%	-	25 8%	17 9%
Strongly disagree	5 1%	2 1%	3 1%	1 5% e	1 1%	1 1%	1 1%	1 1%	-	- -	-	1 1%	1 4%	1 2%	-	1 1%	-	-	-	1 3%	3 1%	2 1%
Don't know	6 1%	4 2%	2 1%	2 10% DEF	-	-	1 1%	3 3% DE	-	-	1 3%	2 1%	1 4%	1 2%	-	-	-	-	1 3%	-	4 1%	2 1%
Nets																						
Agree	467 90%	204 89%	263 90%	16 80%	135 94% CfG	138 90%	89 88%	80 86%	9 100%	45 82%	25 83%	167 93% IjL	21 81%	36 88%	19 90%	63 91%	25 89%	6 86%	26 90%	34 97% IjL	289 90%	178 89%
Disagree	47 9%	21 9%	26 9%	2 10%	8 6%	16 10%	11 11%	10 11%	-	10 18% KS	4 13%	10 6%	4 15% ks	4 10%	2 10%	6 9%	3 11%	1 14%	2 7%	1 3%	28 9%	19 10%



3. To what extent do you agree or disagree with the following statements as a teacher?

I find it difficult to keep up with digital technology Base: All English teachers

		G	ender			-	\ge								Region						Schoo	l type
	Total	Mala	Famala	18-24	25-34	35-44	45-54	55-64	65+	Foot	East Mid-	London	North East	North West	Scot -land	South East	South West	Wales	West Mid-	Yorks / Humb	Public	Priv
Significance Level: 90%	Total	Male	Female b	10-24 C	25-34 d	33-44 e	45-54 f	g g	h	East	lands	London	East	west	-iariu n	East 0	vvest	vvales	lands	S	Public	-ate u
Significance Level: 95%		A	В	č	Ď	Ĕ	F	Ğ	H	i	Ĵ	K	Ĺ	M	N	ŏ	P	Q	R	S	Ť	U
Total	520 100%	229 100%	291 100%	20 100%	143 100%	154 100%	101 100%	93 100%	9 100%	55 100%	30 100%	179 100%	26 100%	41 100%	21 100%	69 100%	28 100%	7 100%	29 100%	35 100%	321 100%	199 100%
Strongly agree	100 19%	61 27% B	39 13%	2 10%	41 29% ceFG	31 20% g	14 14%	10 11%	2 22%	7 13%	1 3% I	63 35% JMnOPqR S	5 19% i	3 7%	3 14%	6 9%	4 14%	-	2 7%	6 17% i	42 13%	58 29%
Tend to agree	160 31%	70 31%	90 31%	4 20%	40 28%	49 32%	29 29%	32 34%	6 67% CDEFg	19 35% L	13 43% Lr	52 29% L	2 8%	14 34% L	11 52% KLopR	21 30% L	7 25% I	4 57% Lr	6 21%	11 31% L	99 31%	61 31%
Tend to disagree	168 32%	59 26%	109 37% A	8 40% d	32 22%	48 31% d	44 44% DEh	35 38% D	1 11%	25 45% K	10 33%	42 23%	12 46% K	15 37% k	6 29%	28 41% K	9 32%	1 14%	9 31%	11 31%	108 34%	60 30%
Strongly disagree	88 17%	38 17%	50 17%	6 30% fgh	30 21%	26 17%	13 13%	13 14%	-	3 5%	5 17% i	22 12%	6 23% In	9 22% In	1 5%	14 20% In	8 29% IKN	2 29% In	11 38% IjKNo	7 20% I	69 21% U	19 10%
Don't know	4 1%	1 *	3 1%	-	-	-	1 1%	3 3% DE	-	1 2% k	1 3% K	-	1 4% K	-	-	-	-	-	1 3% K	-	3 1%	1 1%
Nets																						
Agree	260 50%	131 57% B	129 44%	6 30%	81 57% CFg	80 52% c	43 43%	42 45%	8 89% CdEFG	26 47% Ir	14 47%	115 64% IjLMOPRs	7 27%	17 41%	14 67% LmOpR	27 39%	11 39%	4 57%	8 28%	17 49% Ir	141 44%	119 60% T
Disagree	256 49%	97 42%	159 55% A	14 70% DeH	62 43% h	74 48% H	57 56% DH	48 52% H	1 11%	28 51% K	15 50%	64 36%	18 69% KN	24 59% Kn	7 33%	42 61% KN	17 61% Kn	3 43%	20 69% KN	18 51% k	177 55% U	79 40%



3. To what extent do you agree or disagree with the following statements as a teacher?

It is difficult to find reliable and trustworthy resources online Base: All English teachers

		G	ender			A	ge								Region						Schoo	l type
	Total	Male	Female	18-24	25-34	35-44	45-54	55-64	65+	East	East Mid- lands	London	North East	North West	Scot -land	South East	South West	Wales	West Mid- lands	Yorks / Humb	Public	Priv -ate
Significance Level: 90% Significance Level: 95%	Total	a A	b B	C C	d D	e E	f F	g G	h H	i	j J	k K	I L	m M	n N	0 O	p P	q Q	r R	s S	t T	u U
Total	520 100%	229 100%	291 100%	20 100%	143 100%	154 100%	101 100%	93 100%	9 100%	55 100%	30 100%	179 100%	26 100%	41 100%	21 100%	69 100%	28 100%	7 100%	29 100%	35 100%	321 100%	199 100%
Strongly agree	115 22%	70 31% B	45 5 15%	4 20% G	49 34% FG	44 29% FG	12 12%	5 5%	1 11%	10 18% Nr	3 10%	68 38% IJLMNO P QRS	4 15% n	5 12%	-	12 17% Nr	5 18% Nr	-	1 3%	7 20% Nr	52 16%	63 32% T
Tend to agree	199 38%	90 39%	109 37%	7 35%	57 40%	62 40%	32 32%	36 39%	5 56%	23 42% L	11 37%	71 40% L	5 19%	15 37%	9 43% I	21 30%	11 39%	5 71% kLmO	14 48% Lo	14 40% I	120 37%	79 40%
Tend to disagree	160 31%	49 21%	111 38% A	7 35% d	25 17%	35 23%	50 50% DE	41 44% DE	2 22%	19 35% K	14 47% Kr	29 16%	11 42% K	17 41% K	11 52% KR	29 42% Kr	9 32% K	2 29%	7 24%	12 34% K	116 36% U	44 22%
Strongly disagree	37 7%	16 7%	21 7%	-	11 8%	12 8%	7 7%	7 8%	-	2 4%	2 7%	8 4%	5 19% IKS	3 7%	1 5%	6 9%	3 11%	-	6 21% IKS	1 3%	27 8%	10 5%
Don't know	9 2%	4 2%	5 2%	2 10% DEF	1 1%	1 1%	-	4 4% dEF	1 11% DEF	1 2%	-	3 2%	1 4%	1 2%	-	1 1%	-	-	1 3%	1 3%	6 2%	3 2%
Nets																						
Agree	314 60%	160 70% B	154 53%	11 55%	106 74% cFG	106 69% FG	44 44%	41 44%	6 67%	33 60% L	14 47%	139 78% IJLMNO P	9 35%	20 49%	9 43%	33 48%	16 57%	5 71%	15 52%	21 60%	172 54%	142 71%
D'access	407	0.5	400	_	20	47		40	0	04	40	RS	40	00	40	25	40	1	40	10	440	T
Disagree	197 38%	65 28%	132 45% A	7 35%	36 25%	47 31%	57 56% cDEh	48 52% DEh	2 22%	21 38% K	16 53% K	37 21%	16 62% iKs	20 49% K	12 57% K	35 51% K	12 43% K	2 29%	13 45% K	13 37% K	143 45% U	54 27%

Columns Tested: A,B - C,D,E,F,G,H - I,J,K,L,M,N,O,P,Q,R,S - T,U



3. To what extent do you agree or disagree with the following statements as a teacher?

Digital resources available for teachers need improving Base: All English teachers

		Ge	ender			Ag	e								Region						Schoo	l type
	Total	Male	Female	18-24	25-34	35-44	45-54	55-64	65+	East	East Mid- lands	London	North East	North West	Scot -land	South East	South West	Wales	West Mid- lands	Yorks / Humb	Public	Priv -ate
Significance Level: 90% Significance Level: 95%		a A	b B	c C	d D	e E	f F	g G	h H	i I	j J	k K	l L	m M	n N	0 0	p P	q Q	r R	s S	t T	u U
Total	520 100%	229 100%	291 100%	20 100%	143 100%	154 100%	101 100%	93 100%	9 100%	55 100%	30 100%	179 100%	26 100%	41 100%	21 100%	69 100%	28 100%	7 100%	29 100%	35 100%	321 100%	199 100%
Strongly agree	181 35%	98 43% B	83 29%	4 20%	61 43% cFGh	74 48% CFGH	19 19%	22 24%	1 11%	15 27%	7 23%	87 49% IJLmORS	5 19%	14 34%	8 38%	18 26%	9 32%	2 29%	6 21%	10 29%	93 29%	88 44% T
Tend to agree	243 47%	99 43%	144 49%	10 50%	63 44%	55 36%	53 52% E	56 60% DE	6 67% e	27 49%	13 43%	71 40%	15 58% k	21 51%	9 43%	41 59% KP	10 36%	5 71% kp	13 45%	18 51%	165 51% U	78 39%
Tend to disagree	76 15%	25 11%	51 18% A	4 20%	15 10%	21 14%	24 24% DEG	10 11%	2 22%	11 20% K	8 27% Kl	16 9%	2 8%	5 12%	4 19%	10 14%	7 25% Kl	-	9 31% KLmoqs	4 11%	50 16%	26 13%
Strongly disagree	6 1%	3 1%	3 1%	2 10% DEfG	-	2 1%	2 2% d	-	-	- -	-	2 1%	3 12% IjKMOrS	-	-	-	1 4%	-	-	-	4 1%	2 1%
Don't know	14 3%	4 2%	10 3%	-	4 3%	2 1%	3 3%	5 5% e	-	2 4%	2 7% kO	3 2%	1 4%	1 2%	-	-	1 4%	-	1 3%	3 9% KO	9 3%	5 3%
Nets																						
Agree	424 82%	197 86% B	227 78%	14 70%	124 87% cF	129 84% F	72 71%	78 84% F	7 78%	42 76%	20 67%	158 88% IJPR	20 77%	35 85% jpr	17 81%	59 86% JpR	19 68%	7 100% jpr	19 66%	28 80%	258 80%	166 83%
Disagree	82 16%	28 12%	54 19% A	6 30% DeG	15 10%	23 15%	26 26% DEG	10 11%	2 22%	11 20% k	8 27% K	18 10%	5 19%	5 12%	4 19%	10 14%	8 29% Kms	- -	9 31% Kmoqs	4 11%	54 17%	28 14%

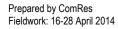
Columns Tested: A,B - C,D,E,F,G,H - I,J,K,L,M,N,O,P,Q,R,S - T,U



3. To what extent do you agree or disagree with the following statements as a teacher?

I find it hard to keep up with contemporary research in my subject area $\mbox{\scriptsize Base: All English teachers}$

		Ge	ender			Ag	ge								Region						Schoo	I type
	Total	Male	Female	18-24	25-34	35-44	45-54	55-64	65+	East	East Mid- lands	London	North East	North West	Scot -land	South East	South West	Wales	West Mid- lands	Yorks / Humb	Public	Priv -ate
Significance Level: 90% Significance Level: 95%	Total	a A	b B	C C	d D	e E	f F	g G	h H	i	j J	k K	I L	m M	n N	0 0	p P	q Q	r R	s S	t T	u U
Total	520 100%	229 100%	291 100%	20 100%	143 100%	154 100%	101 100%	93 100%	9 100%	55 100%	30 100%	179 100%	26 100%	41 100%	21 100%	69 100%	28 100%	7 100%	29 100%	35 100%	321 100%	199 100%
Strongly agree	121 23%	77 34% B	44 15%	2 10%	47 33% CFG	44 29% cfG	19 19% G	8 9%	1 11%	8 15%	1 3%	74 41% IJMNOP Q	7 27%	5 12%	2 10%	11 16%	5 18%	-	3 10%	5 14%	49 15%	72 36%
Tend to agree	198 38%	76 33%	122 42% A	8 40%	54 38%	61 40%	34 34%	36 39%	5 56%	23 42%	11 37%	RS 66 37%	6 23%	17 41%	10 48% I	J 27 39%	J 11 39%	2 29%	10 34%	15 43%	129 40%	69 35%
Tend to disagree	148 28%	56 24%	92 32% a	10 50% DE	31 22%	33 21%	39 39% DE	32 34% DE	3 33%	17 31% K	13 43% KP	31 17%	9 35% K	16 39% Kp	8 38% K	22 32% K	5 18%	4 57% KP	11 38% Kp	12 34% K	102 32% U	46 23%
Strongly disagree	38 7%	14 6%	24 8%	-	10 7%	13 8%	6 6%	9 10%	-	2 4%	4 13% iK	6 3%	3 12% k	3 7%	1 5%	8 12% K	6 21% IKmS	1 14%	3 10% k	1 3%	29 9% u	9 5%
Don't know	15 3%	6 3%	9 3%	-	1 1%	3 2%	3 3%	8 9% DEf	-	5 9% Kmo	1 3%	2 1%	1 4%	-	-	1 1%	1 4%	-	2 7% Km	2 6% k	12 4%	3 2%
Nets																						
Agree	319 61%	153 67% B	166 57%	10 50%	101 71% cFG	105 68% FG	53 52%	44 47%	6 67%	31 56%	12 40% I.	140 78% JLMNOP QRS	13 50%	22 54%	12 57%	38 55%	16 57%	2 29%	13 45%	20 57%	178 55%	141 71% T
Disagree	186 36%	70 31%	116 40% A	10 50% de	41 29%	46 30%	45 45% DE	41 44% DE	3 33%	19 35% K	17 57% iK	37 21%	12 46% K	19 46% K	9 43% K	30 43% K	11 39% K	5 71% iK	14 48% K	13 37% K	131 41% U	55 28%





3. To what extent do you agree or disagree with the following statements as a teacher?

The teaching of English literature needs to embrace digital technology in order to continue to inspire young people Base: All English teachers

		Ge	ender			Αç	je								Region						Schoo	l type
	Total	Male	Female	18-24	25-34	35-44	45-54	55-64	65+	East	East Mid- lands	London	North East	North West	Scot -land	South East	South West	Wales	West Mid- lands	Yorks / Humb	Public	Priv -ate
Significance Level: 90% Significance Level: 95%		a A	b B	c C	d D	e E	f F	g G	h H	i	j J	k K	I L	m M	n N	0 O	p P	q Q	r R	s S	t T	u U
Total	520 100%	229 100%	291 100%	20 100%	143 100%	154 100%	101 100%	93 100%	9 100%	55 100%	30 100%	179 100%	26 100%	41 100%	21 100%	69 100%	28 100%	7 100%	29 100%	35 100%	321 100%	199 100%
Strongly agree	168 32%	83 36% b	85 29%	5 25%	57 40% Fgh	52 34%	26 26%	27 29%	1 11%	12 22%	5 17%	82 46% IJLMOR	6 23%	9 22%	7 33%	17 25%	9 32%	1 14%	6 21%	14 40% iJm	85 26%	83 42% T
Tend to agree	278 53%	114 50%	164 56%	8 40%	76 53%	76 49%	60 59%	51 55%	7 78% ce	31 56% k	20 67% K	74 41%	14 54%	28 68% Kp	12 57%	42 61% K	13 46%	6 86% Kp	19 66% K	19 54%	191 60% U	87 44%
Tend to disagree	54 10%	22 10%	32 11%	4 20% D	7 5%	21 14% D	11 11% d	10 11% d	1 11%	10 18% S	5 17% s	18 10%	3 12%	3 7%	2 10%	6 9%	4 14%	-	2 7%	1 3%	32 10%	22 11%
Strongly disagree	8 2%	2 1%	6 2%	1 5% D	-	2 1%	4 4% D	1 1%	-	2 4% k	-	1 1%	2 8% Km	-	-	1 1%	1 4%	-	-	1 3%	6 2%	2 1%
Don't know	12 2%	8 3%	4 1%	2 10% dEF	3 2%	3 2%	-	4 4% F	-	-	-	4 2%	1 4%	1 2%	-	3 4%	1 4%	-	2 7% i	-	7 2%	5 3%
Nets																						
Agree	446 86%	197 86%	249 86%	13 65%	133 93% CEFG	128 83% c	86 85% C	78 84% c	8 89%	43 78%	25 83%	156 87%	20 77%	37 90%	19 90%	59 86%	22 79%	7 100%	25 86%	33 94% Ilp	276 86%	170 85%
Disagree	62 12%	24 10%	38 13%	5 25% D	7 5%	23 15% D	15 15% D	11 12% d	1 11%	12 22% KmorS	5 17%	19 11%	5 19%	3 7%	2 10%	7 10%	5 18%	-	2 7%	2 6%	38 12%	24 12%



3. To what extent do you agree or disagree with the following statements as a teacher?

The teaching of English Literature is too often confined to the reading of a small number of set texts Base: All English teachers

		Ge	ender			A	ge								Regio	n					Schoo	l type
	Total	Male	Female	18-24	25-34	35-44	45-54	55-64	65+	East	East Mid- lands	London	North East	North West	Scot -land	South East	South West	Wales	West Mid- lands	Yorks / Humb	Public	Priv -ate
Significance Level: 90% Significance Level: 95%		a A	b B	c C	d D	e E	f F	g G	h H	i I	j J	k K	I L	m M	n N	0 0	p P	q Q	r R	s S	t T	u U
Total	520 100%	229 100%	291 100%	20 100%	143 100%	154 100%	101 100%	93 100%	9 100%	55 100%	30 100%	179 100%	26 100%	41 100%	21 100%	69 100%	28 100%	7 100%	29 100%	35 100%	321 100%	199 100%
Strongly agree	172 33%	84 37%	88 30%	7 35%	57 40% fG	54 35% 9	29 29%	23 25%	2 22%	12 22%	7 23%	76 42% IJLMoR	4 15%	9 22%	7 33%	20 29%	12 43% ILmr	5 71% IJLMnOR	6 21%	14 40% iLm	89 28%	83 42% T
Tend to agree	259 50%	104 45%	155 53% a	10 50%	69 48%	72 47%	51 50%	52 56%	5 56%	30 55% P	18 60% P	85 47% p	12 46%	23 56% P	10 48%	38 55% P	8 29%	2 29%	15 52% p	18 51% p	175 55% U	84 42%
Tend to disagree	67 13%	31 14%	36 12%	2 10%	14 10%	21 14%	15 15%	13 14%	2 22%	11 20% Ks	4 13%	13 7%	5 19% K	7 17% K	4 19% k	10 14% k	7 25% KS	-	4 14%	2 6%	43 13%	24 12%
Strongly disagree	13 3%	5 2%	8 3%	- -	2 1%	6 4% g	5 5% G	-	-	2 4%	1 3%	3 2%	3 12% KOpS	2 5% o	-	-	-	-	2 7% kO	-	8 2%	5 3%
Don't know	9 2%	5 2%	4 1%	1 5% e	1 1%	1 1%	1 1%	5 5% DEf	-	- -	-	2 1%	2 8% IKm	-	-	1 1%	1 4%	-	2 7% iKm	1 3%	6 2%	3 2%
Nets																						
Agree	431 83%	188 82%	243 84%	17 85%	126 88% f	126 82%	80 79%	75 81%	7 78%	42 76%	25 83% I	161 90% ILMPR	16 62%	32 78%	17 81%	58 84% L	20 71%	7 100% I	21 72%	32 91% iLPR	264 82%	167 84%
Disagree	80 15%	36 16%	44 15%	2 10%	16 11%	27 18%	20 20% d	13 14%	2 22%	13 24% KS	5 17%	16 9%	8 31% KoS	9 22% KS	4 19%	10 14%	7 25% KS	- -	6 21% ks	2 6%	51 16%	29 15%

Columns Tested: A,B - C,D,E,F,G,H - I,J,K,L,M,N,O,P,Q,R,S - T,U



3. To what extent do you agree or disagree with the following statements as a teacher?

I would like to have more time for research in order to develop my own subject knowledge Base: All English teachers

		Ge	nder			A	ge								Region						Schoo	ol type
	Total	Male	Female	18-24	25-34	35-44	45-54	55-64	65+	East	East Mid- lands	London	North East	North West	Scot -land	South East	South West	Wales	West Mid- lands	Yorks / Humb	Public	Priv -ate
Significance Level: 90% Significance Level: 95%		a A	b B	c C	d D	e E	f F	g G	h H	i I	j J	k K	I L	m M	n N	0 O	p P	q Q	r R	s S	t T	u U
Total	520 100%	229 100%	291 100%	20 100%	143 100%	154 100%	101 100%	93 100%	9 100%	55 100%	30 100%	179 100%	26 100%	41 100%	21 100%	69 100%	28 100%	7 100%	29 100%	35 100%	321 100%	199 100%
Strongly agree	217 42%	105 46% b	112 38%	4 20%	71 50% CG	65 42% c	42 42% c	33 35%	2 22%	17 31%	10 33%	92 51% IjmNPR	12 46% r	15 37%	6 29%	29 42% r	8 29%	4 57% r	7 24%	17 49% iR	117 36%	100 50% T
Tend to agree	246 47%	106 46%	140 48%	12 60%	63 44%	67 44%	46 46%	51 55% e	7 78% dEf	29 53%	15 50%	74 41%	9 35%	21 51%	13 62% kl	33 48%	15 54%	3 43%	18 62% KL	16 46%	166 52% U	80 40%
Tend to disagree	40 8%	11 5%	29 10% A	2 10%	8 6%	18 12% dG	8 8%	4 4%	-	7 13% k	2 7%	10 6%	2 8%	3 7%	2 10%	6 9%	4 14% k	-	2 7%	2 6%	24 7%	16 8%
Strongly disagree	8 2%	3 1%	5 2%	1 5% D	-	2 1%	3 3% D	2 2% d	-	- -	1 3%	2 1%	2 8% IK	1 2%	-	1 1%	1 4%	-	-	-	6 2%	2 1%
Don't know	9 2%	4 2%	5 2%	1 5%	1 1%	2 1%	2 2%	3 3%	-	2 4% k	2 7% KO	1 1%	1 4%	1 2%	-	-	-	-	2 7% KO	-	8 2% u	1 1%
Nets																						
Agree	463 89%	211 92% B	252 87%	16 80%	134 94% CEf	132 86%	88 87%	84 90%	9 100%	46 84%	25 83%	166 93% IjLp	21 81%	36 88%	19 90%	62 90%	23 82%	7 100%	25 86%	33 94%	283 88%	180 90%
Disagree	48 9%	14 6%	34 12% A	3 15%	8 6%	20 13% D	11 11%	6 6%	-	7 13%	3 10%	12 7%	4 15%	4 10%	2 10%	7 10%	5 18% K	-	2 7%	2 6%	30 9%	18 9%

Columns Tested: A,B - C,D,E,F,G,H - I,J,K,L,M,N,O,P,Q,R,S - T,U



3. To what extent do you agree or disagree with the following statements as a teacher?

I would like to bring contemporary research and new ideas into my teaching and planning Base: All English teachers

		Ge	ender			A	ge								Regio	1					Schoo	ol type
	Total	Male	Female	18-24	25-34	35-44	45-54	55-64	65+	East	East Mid- lands	London	North East	North West	Scot -land	South East	South West	Wales	West Mid- lands	Yorks / Humb	Public	Priv -ate
Significance Level: 90% Significance Level: 95%		a A	b B	c C	d D	e E	f F	g G	h H	i I	j J	k K	I L	m M	n N	0 O	p P	q Q	r R	s S	t T	u U
Total	520 100%	229 100%	291 100%	20 100%	143 100%	154 100%	101 100%	93 100%	9 100%	55 100%	30 100%	179 100%	26 100%	41 100%	21 100%	69 100%	28 100%	7 100%	29 100%	35 100%	321 100%	199 100%
Strongly agree	207 40%	101 44% b	106 36%	5 25%	71 50% CFG	66 43% G	35 35%	28 30%	2 22%	17 31%	10 33%	92 51% IjlmOqr	8 31%	15 37%	8 38%	21 30%	10 36%	1 14%	10 34%	15 43%	109 34%	98 49% T
Tend to agree	262 50%	108 47%	154 53%	11 55%	66 46%	74 48%	52 51%	52 56%	7 78% de	32 58% k	18 60% k	78 44%	10 38%	22 54%	13 62%	39 57% k	11 39%	6 86% KLPr	14 48%	19 54%	180 56% U	82 41%
Tend to disagree	38 7%	14 6%	24 8%	3 15% D	6 4%	13 8%	9 9%	7 8%	-	4 7%	1 3%	7 4%	4 15% Kns	3 7%	-	8 12% K	6 21% iJKmNS	-	4 14% Kn	1 3%	22 7%	16 8%
Strongly disagree	4 1%	3 1%	1	-	-	1 1%	2 2% d	1 1%	-	1 2% k	-	-	1 4% K	-	-	1 1%	1 4% K	-	-	-	4 1%	-
Don't know	9 2%	3 1%	6 2%	1 5% DE	-	-	3 3% DE	5 5% DE	-	1 2%	1 3%	2 1%	3 12% iKOpS	1 2%	-	-		-	1 3%	-	6 2%	3 2%
Nets																						
Agree	469 90%	209 91%	260 89%	16 80%	137 96% CeFG	140 91%	87 86%	80 86%	9 100%	49 89% Lp	28 93% Lp	170 95% LOPR	18 69%	37 90% Lp	21 100% LoPr	60 87% L	21 75%	7 100%	24 83%	34 97% LoPr	289 90%	180 90%
Disagree	42 8%	17 7%	25 9%	3 15% D	6 4%	14 9% d	11 11% D	8 9%	- -	5 9%	1 3%	7 4%	5 19% jKNS	3 7%	-	9 13% Kns	7 25% iJKMNS	<u>-</u>	4 14% Kn	1 3%	26 8%	16 8%

Columns Tested: A,B - C,D,E,F,G,H - I,J,K,L,M,N,O,P,Q,R,S - T,U



3. To what extent do you agree or disagree with the following statements as a teacher?

Net: Agree Base: All English teachers

		G	ender			A	ge								Region						Schoo	l type
	Total	Male	Female	18-24	25-34	35-44	45-54	55-64	65+	East	East Mid- lands	London	North East	North West	Scot -land	South East	South West	Wales	West Mid- lands	Yorks / Humb	Public	Priv -ate
Significance Level: 90% Significance Level: 95%		a A	b B	c C	d D	e E	f F	g G	h H	i I	j J	k K	I L	m M	n N	0 O	p P	q Q	r R	s S	t T	u U
Total	520 100%	229 100%	291 5 100%	20 100%	143 100%	154 100%	101 100%	93 100%	9 100%	55 100%	30 100%	179 100%	26 100%	41 100%	21 100%	69 100%	28 100%	7 100%	29 100%	35 100%	321 100%	199 100%
I would like to bring contemporary research and new ideas into my teaching and planning	469 90%	209 91%	260 5 89%	16 80%	137 96% CeFG	140 91%	87 86%	80 86%	9 100%	49 89% Lp	28 93% Lp	170 95% LOPR	18 69%	37 90% Lp	21 100% LoPr	60 87% L	21 75%	7 100%	24 83%	34 97% LoPr	289 90%	180 90%
I would like more resources to enable me to bring my lessons to life	467 90%	204 89%	263 5 90%	16 80%	135 94% CfG	138 90%	89 88%	80 86%	9 100%	45 82%	25 83%	167 93% IjL	21 81%	36 88%	19 90%	63 91%	25 89%	6 86%	26 90%	34 97% IjL	289 90%	178 89%
I would like to have more time for research in order to develop my own subject knowledge	463 89%	211 92% B	252 5 87%	16 80%	134 94% CEf	132 86%	88 87%	84 90%	9 100%	46 84%	25 83%	166 93% ljLp	21 81%	36 88%	19 90%	62 90%	23 82%	7 100%	25 86%	33 94%	283 88%	180 90%
The teaching of English literature needs to embrace digital technology in order to continue to inspire young people	446 86%	197 86%	249 5 86%	13 65%	133 93% CEFG	128 83% c	86 85% C	78 84% c	8 89%	43 78%	25 83%	156 87%	20 77%	37 90%	19 90%	59 86%	22 79%	7 100%	25 86%	33 94% IIp	276 86%	170 85%
The teaching of English Literature is too often confined to the reading of a small number of set texts	431 83%	188 82%	243 5 84%	17 85%	126 88% f	126 82%	80 79%	75 81%	7 78%	42 76%	25 83% I	161 90% ILMPR	16 62%	32 78%	17 81%	58 84% L	20 71%	7 100% I	21 72%	32 91% iLPR	264 82%	167 84%
Digital resources available for teachers need improving	424 82%	197 86% B	227 5 78%	14 70%	124 87% cF	129 84% F	72 71%	78 84% F	7 78%	42 76%	20 67%	158 88% IJPR	20 77%	35 85% jpr	17 81%	59 86% JpR	19 68%	7 100% jpr	19 66%	28 80%	258 80%	166 83%
I often do not have enough time to collate the materials I want to make my lessons inspiring	393 76%	169 74%	224 5 77%	13 65%	114 80%	111 72%	74 73%	74 80%	7 78%	40 73%	19 63%	145 81% Jmor	18 69%	28 68%	18 86% j	49 71%	21 75%	7 100% jmr	19 66%	29 83% j	247 77%	146 73%

Columns Tested: A,B - C,D,E,F,G,H - I,J,K,L,M,N,O,P,Q,R,S - T,U



3. To what extent do you agree or disagree with the following statements as a teacher?

Net: Agree Base: All English teachers

		G	ender				Age								Region						Schoo	l type
	Total	Male	Female	18-24	25-34	35-44	45-54	55-64	65+	East	East Mid- lands	London	North East	North West	Scot -land	South East	South West	Wales	West Mid- lands	Yorks / Humb	Public	Priv -ate
Significance Level: 90% Significance Level: 95%	lotai	a A	b B	C C	d D	e E	f F	g G	h H	i	j J	k K	I L	m M	n N	0 0	p P	q Q	r R	s S	t T	u U
Total	520 100%	229 100%	291 100%	20 100%	143 100%	154 100%	101 100%	93 100%	9 100%	55 100%	30 100%	179 100%	26 100%	41 100%	21 100%	69 100%	28 100%	7 100%	29 100%	35 100%	321 100%	199 100%
I find it hard to keep up with contemporary research in my subject area	319 61%	153 67% B	166 57%	10 50%	101 71% cFG	105 68% FG	53 52%	44 47%	6 67%	31 56%	12 40%	140 78% IJLMNOP QRS	13 50%	22 54%	12 57%	38 55%	16 57%	2 29%	13 45%	20 57%	178 55%	141 71% T
It is difficult to find reliable and trustworthy resources online	314 60%	160 70% B	154 53%	11 55%	106 74% cFG	106 69% FG	44 44%	41 44%	6 67%	33 60% L	14 47%	139 78% IJLMNOP RS	9 35%	20 49%	9 43%	33 48%	16 57%	5 71% I	15 52%	21 60%	172 54%	142 71% T
I find it difficult to keep up with digital technology	260 50%	131 57% B	129 44%	6 30%	81 57% CFg	80 52% c	43 43%		8 89% CdEFG	26 47% Ir	14 47%	115 64% IjLMOPRs	7 27%	17 41%	14 67% LmOpR	27 39%	11 39%	4 57%	8 28%	17 49% Ir	141 44%	119 60% T



4. To what extent do you agree or disagree with the following statements about literature in the UK?

English literature is an important part of the UK's rich cultural heritage and our international reputation Base: All English teachers

		Ge	ender			A	ge								Region	1					Schoo	l type
	Total	Male	Female	18-24	25-34	35-44	45-54	55-64	65+	East	East Mid- lands	London	North East	North West	Scot -land	South East	South West	Wales	West Mid- lands	Yorks / Humb	Public	Priv -ate
Significance Level: 90% Significance Level: 95%		a A	b B	c C	d D	e E	f F	g G	h H	i	j J	k K	I L	m M	n N	0 O	p P	q Q	r R	s S	t T	u U
Total	520 100%	229 100%	291 100%	20 100%	143 100%	154 100%	101 100%	93 100%	9 100%	55 100%	30 100%	179 100%	26 100%	41 100%	21 100%	69 100%	28 100%	7 100%	29 100%	35 100%	321 100%	199 100%
Strongly agree	311 60%	121 53%	190 65% A	13 65%	83 58% E	70 45%	68 67% E	70 75% DE	7 78% e	28 51%	16 53%	97 54%	12 46%	30 73% IjKLn	10 48%	50 72% IjKLN	21 75% IjKLn	7 100% IJKLNrS	19 66%	21 60%	211 66% U	100 50%
Tend to agree	176 34%	87 38% b	89 31%	3 15%	52 36% cfG	72 47% CdFG	26 26%	21 23%	2 22%	23 42% MOpQ	12 40% moQ	69 39% MOpQ	10 38% mq	8 20%	11 52% MOPQ	15 22%	6 21%	-	9 31% q	13 37% moq	96 30%	80 40% T
Tend to disagree	24 5%	14 6%	10 3%	4 20% DeFG	5 3% g	11 7% G	4 4% 9	-	-	4 7%	1 3%	10 6%	3 12% o	1 2%	-	2 3%	1 4%	-	1 3%	1 3%	8 2%	16 8% T
Strongly disagree	4 1%	3 1%	1	-	1 1%	1 1%	2 2%	-	-	-	-	1 1%	-	1 2%	-	2 3%	-	-	-	-	2 1%	2 1%
Don't know	5 1%	4 2%	1	-	2 1%	-	1 1%	2 2% e	-	-	1 3%	2 1%	1 4%	1 2%	-	-	-	-	-	-	4 1%	1 1%
Nets																						
Agree	487 94%	208 91%	279 96% A	16 80%	135 94% C	142 92% c	94 93% c	91 98% Ce	9 100%	51 93%	28 93%	166 93%	22 85%	38 93%	21 100% I	65 94%	27 96%	7 100%	28 97%	34 97% I	307 96% U	180 90%
Disagree	28 5%	17 7% b	11 4%	4 20% DeFG	6 4% G	12 8% G	6 6% G	-	-	4 7%	1 3%	11 6%	3 12%	2 5%	-	4 6%	1 4%	-	1 3%	1 3%	10 3%	18 9% T



4. To what extent do you agree or disagree with the following statements about literature in the UK?

English literature and the UK's literary heritage is accessible for young people Base: All English teachers

		G	ender			A	ge								Region						Schoo	l type
	Total	Male	Female	18-24	25-34	35-44	45-54	55-64	65+	East	East Mid- lands	London	North East	North West	Scot -land	South East	South West	Wales	West Mid- lands	Yorks / Humb	Public	Priv -ate
Significance Level: 90% Significance Level: 95%		a A	b B	c C	d D	e E	f F	g G	h H	i	j J	k K	I L	m M	n N	0 O	p P	q Q	r R	s S	t T	u U
Total	520 100%	229 100%	291 100%	20 100%	143 100%	154 100%	101 100%	93 100%	9 100%	55 100%	30 100%	179 100%	26 100%	41 100%	21 100%	69 100%	28 100%	7 100%	29 100%	35 100%	321 100%	199 100%
Strongly agree	104 20%	67 29% B	37 13%	4 20% g	44 31% FG	35 23% fG	13 13%	6 6%	2 22% g	4 7%	5 17%	64 36% IJLMNOP RS	4 15%	5 12%	2 10%	8 12%	3 11%	1 14%	3 10%	5 14%	55 17%	49 25% T
Tend to agree	246 47%	108 47%	138 47%	10 50%	67 47%	74 48%	42 42%	49 53%	4 44%	34 62% JKs	11 37%	78 44%	12 46%	21 51%	12 57%	33 48%	13 46%	3 43%	14 48%	15 43%	144 45%	102 51%
Tend to disagree	147 28%	46 20%	101 35% A	4 20%	29 20%	42 27%	37 37% D	33 35% D	2 22%	16 29% k	13 43% K	32 18%	7 27%	12 29%	5 24%	24 35% K	11 39% K	3 43% k	10 34% K	14 40% K	104 32% U	43 22%
Strongly disagree	8 2%	4 2%	4 1%	-	2 1%	1 1%	5 5% EG	-	-		1 3%	2 1%	2 8% IKm	-	-	2 3%	1 4%	-	-	-	5 2%	3 2%
Don't know	15 3%	4 2%	11 4%	2 10% DE	1 1%	2 1%	4 4% d	5 5% De	1 11% DE	1 2%	-	3 2%	1 4%	3 7% K	2 10% jK	2 3%	-	-	2 7% k	1 3%	13 4% U	2 1%
Nets																						
Agree	350 67%	175 76% B	175 60%	14 70%	111 78% FG	109 71% Fg	55 54%	55 59%	6 67%	38 69%	16 53%	142 79% JLMOPRS	16 62%	26 63%	14 67%	41 59%	16 57%	4 57%	17 59%	20 57%	199 62%	151 76% T
Disagree	155 30%	50 22%	105 36% A	4 20%	31 22%	43 28%	42 42% cDE	33 35% D	2 22%	16 29%	14 47% K	34 19%	9 35% k	12 29%	5 24%	26 38% K	12 43% K	3 43%	10 34% k	14 40% K	109 34% U	46 23%

Columns Tested: A,B - C,D,E,F,G,H - I,J,K,L,M,N,O,P,Q,R,S - T,U



4. To what extent do you agree or disagree with the following statements about literature in the UK?

Teachers and students across the UK should have access to the nation's literary treasures

Base: All English teachers

		Ge	ender			Ą	ge								Regio	on					Schoo	l type
	Total	Male	Female	18-24	25-34	35-44	45-54	55-64	65+	East	East Mid- lands	London	North East	North West	Scot	South East	South West	Wales	West Mid- lands	Yorks / Humb	Public	Priv -ate
Significance Level: 90% Significance Level: 95%	Total	a A	b B	C C	d D	e E	f F	g G	h H	i	j J	k K	Last L	m M	n N	0 0	p P	q Q	r R	s S	t T	u U
Total	520 100%	229 100%	291 100%	20 100%	143 100%	154 100%	101 100%	93 100%	9 100%	55 100%	30 100%	179 100%	26 100%	41 100%	21 100%	69 100%	28 100%	7 100%	29 100%	35 100%	321 100%	199 100%
Strongly agree	259 50%	114 50%	145 50%	9 45%	77 54% E	61 40%	57 56% E	52 56% E	3 33%	21 38%	18 60% i	81 45%	13 50%	22 54%	9 43%	37 54% i	17 61% i	7 100% IJKLMNOp RS	15 52%	19 54%	171 53% U	88 44%
Tend to agree	219 42%	93 41%	126 43%	9 45%	57 40%	79 51% DFG	33 33%	35 38%	6 67% Fg	29 53% jIMQ	10 33% q	81 45% mQ	8 31%	12 29%	10 48% Q	29 42% Q	11 39% q	-	13 45% Q	16 46% Q	131 41%	88 44%
Tend to disagree	26 5%	12 5%	14 5%	1 5%	3 2%	13 8% DG	7 7% d	2 2%	-	5 9% jos	-	10 6%	4 15% JkOPS	3 7%	2 10% jos	1 1%	-	-	1 3%	-	7 2%	19 10% T
Strongly disagree	6 1%	5 2% b	1	-	3 2%	1 1%	2 2%	-	-	-	-	3 2%	-	1 2%	-	2 3%	-	-	-	-	3 1%	3 2%
Don't know	10 2%	5 2%	5 2%	1 5% E	3 2% e	-	2 2% e	4 4% E	-	-	2 7% iO	4 2%	1 4%	3 7% IkO	-	-	-	-	-	-	9 3% u	1 1%
Nets																						
Agree	478 92%	207 90%	271 93%	18 90%	134 94%	140 91%	90 89%	87 94%	9 100%	50 91%	28 93%	162 91%	21 81%	34 83%	19 90%	66 96% LM	28 100% kLM	7 100%	28 97% Im	35 100% ikLMn	302 94% U	176 88%
Disagree	32 6%	17 7%	15 5%	1 5%	6 4%	14 9% dG	9 9% G	2 2%	-	5 9% js	-	13 7%	4 15% JoPS	4 10% jps	2 10% js	3 4%	-	-	1 3%	-	10 3%	22 11% T



4. To what extent do you agree or disagree with the following statements about literature in the UK?

English Literature risks becoming outdated unless it becomes easier for students and teachers to engage with it in new ways Base: All English teachers


		Ge	nder			A	ge								Region						Schoo	l type
	Total	Male	Female	18-24	25-34	35-44	45-54	55-64	65+	East	East Mid- lands	London	North East	North West	Scot -land	South East	South West	Wales	West Mid- lands	Yorks / Humb	Public	Priv -ate
Significance Level: 90% Significance Level: 95%		a A	b B	c C	d D	e E	f F	g G	h H	i	j J	k K	I L	m M	n N	0	p P	q Q	r R	s S	t T	u U
Total	520 100%	229 100%	291 100%	20 100%	143 100%	154 100%	101 100%	93 100%	9 100%	55 100%	30 100%	179 100%	26 100%	41 100%	21 100%	69 100%	28 100%	7 100%	29 100%	35 100%	321 100%	199 100%
Strongly agree	154 30%	69 30%	85 29%	7 35%	48 34% g	45 29%	32 32%	21 23%	1 11%	13 24%	9 30%	64 36% iMo	8 31%	8 20%	5 24%	17 25%	9 32%	2 29%	9 31%	10 29%	90 28%	64 32%
Tend to agree	261 50%	115 50%	146 50%	6 30%	71 50%	87 56% Cf	45 45%	46 49%	6 67% c	27 49%	17 57% p	90 50% p	10 38%	23 56% p	10 48%	33 48%	9 32%	5 71% p	15 52%	22 63% IP	154 48%	107 54%
Tend to disagree	83 16%	33 14%	50 17%	5 25%	21 15%	20 13%	16 16%	19 20%	2 22%	11 20%	4 13%	21 12%	5 19%	7 17%	6 29% Ks	13 19%	9 32% jKqS	-	4 14%	3 9%	60 19% U	23 12%
Strongly disagree	13 3%	6 3%	7 2%	-	1 1%	2 1%	6 6% DE	4 4% d	-	2 4% k	-	1 1%	2 8% K	1 2%	-	5 7% K	1 4%	-	1 3%	-	10 3%	3 2%
Don't know	9 2%	6 3%	3 1%	2 10% DEf	2 1%	-	2 2% e	3 3% E	-	2 4%	-	3 2%	1 4%	2 5%	-	1 1%	-	-	-	-	7 2%	2 1%
Nets																						
Agree	415 80%	184 80%	231 79%	13 65%	119 83% cG	132 86% CfG	77 76%	67 72%	7 78%	40 73%	26 87% p	154 86% ILnOP	18 69%	31 76%	15 71%	50 72%	18 64%	7 100% p	24 83%	32 91% ILmnOP	244 76%	171 86% T
Disagree	96 18%	39 17%	57 20%	5 25%	22 15%	22 14%	22 22%	23 25% dE	2 22%	13 24% Ks	4 13%	22 12%	7 27% Ks	8 20%	6 29% Ks	18 26% KS	10 36% jKqS	-	5 17%	3 9%	70 22% U	26 13%



4. To what extent do you agree or disagree with the following statements about literature in the UK?

English literature risks being underappreciated by today's students unless more is done to inspire them Base: All English teachers

		Gen	der			Αç	je								Region						Schoo	l type
	Total	Male Fe	emale	18-24	25-34	35-44	45-54	55-64	65+	East	East Mid- lands	London	North East	North West	Scot -land	South East	South West	Wales		orks / Humb	Public	Priv -ate
Significance Level: 90% Significance Level: 95%		a A	b B	c C	d D	e E	f F	g G	h H	i I	j J	k K	l L	m M	n N	0 0	p P	q Q	r R	s S	t T	u U
Total	520 100%	229 100%	291 100%	20 100%	143 100%	154 100%	101 100%	93 100%	9 100%	55 100%	30 100%	179 100%	26 100%	41 100%	21 100%	69 100%	28 100%	7 100%	29 100%	35 100%	321 100%	199 100%
Strongly agree	183 35%	76 33%	107 37%	4 20%	54 38%	48 31%	43 43% ceh	33 35%	1 11%	14 25%	7 23%	64 36%	10 38%	15 37%	6 29%	22 32%		5 71% IJkmnO r	10 34%	14 40%	120 37%	63 32%
Tend to agree	264 51%	116 51%	148 51%	10 50%	68 48%	84 55% f	44 44%	50 54% cl	8 89% DEFG	30 55% I	19 63% LP	91 51%	9 35%	20 49%	15 71% kLmoP q	34 49%	10 36%	2 29%	16 55%	18 51%	159 50%	105 53%
Tend to disagree	62 12%	29 13%	33 11%	4 20%	18 13%	21 14%	11 11%	8 9%	-	11 20% kNs	4 13% n	18 10%	5 19% N	6 15% n	-	11 16% n	2 7%	-	3 10%	2 6%	34 11%	28 14%
Strongly disagree	3 1%	3 1% b	-	-	1 1%	-	2 2% e	-	-	-	-	1 1%	1 4%	-	-	1 1%	-	-	-	-	3 1%	-
Don't know	8 2%	5 2%	3 1%	2 10% DEFg	2 1%	1 1%	1 1%	2 2%	-	-	-	5 3%	1 4%	-	-	1 1%	-	-	-	1 3%	5 2%	3 2%
Nets																						
Agree	447 86%	192 84%	255 88%	14 70%	122 85% c	132 86% c	87 86% c	83 89% C	9 100% c	44 80%	26 87%	155 87% I	19 73%	35 85%	21 100% ljkLmO	56 81%	26 93% I	7 100%	26 90%	32 91% I	279 87%	168 84%
Disagree	65 13%	32 14%	33 11%	4 20%	19 13%	21 14%	13 13%	8 9%	-	11 20% kNs	4 13% n	19 11%	6 23% kNs	6 15% n	-	12 17% N	2 7%	-	3 10%	2 6%	37 12%	28 14%





4. To what extent do you agree or disagree with the following statements about literature in the UK?

Net: Agree Base: All English teachers

		G	ender			Α	ge								Region						Schoo	l type
	Total	Male	Female	18-24	25-34	35-44	45-54	55-64	65+	East	East Mid- lands	London	North East	North West	Scot -land	South East	South West	Wales	West Mid- lands	Yorks / Humb	Public	Priv -ate
Significance Level: 90% Significance Level: 95%		a A	b B	c C	d D	e E	f F	g G	h H	i	j J	k K	I L	m M	n N	0	p P	q Q	r R	s S	t T	u U
Total	520 100%	229 100%	291 100%	20 100%	143 100%	154 100%	101 100%	93 100%	9 100%	55 100%	30 100%	179 100%	26 100%	41 100%	21 100%	69 100%	28 100%	7 100%	29 100%	35 100%	321 100%	199 100%
English literature is an important part of the UK's rich cultural heritage and our international reputation	487 94%	208 91%	279 96% A	16 80%	135 94% C	142 92% c	94 93% c	91 98% Ce	9 100%	51 93%	28	166 93%	22 85%	38 93%	21 100% I	65 94%	27 96%	7 100%	28 97%	34 97% I	307 96% U	180 90%
Teachers and students across the UK should have access to the nation's literary treasures	478 92%	207 90%	271 93%	18 90%	134 94%	140 91%	90 89%	87 94%	9 100%	50 91%	28 93%	162 91%	21 81%	34 83%	19 90%	66 96% LM	28 100% kLM	7 100%	28 97% Im	35 100% ikLMn	302 94% U	176 88%
English literature risks being underappreciated by today's students unless more is done to inspire them	447 86%	192 84%	255 88%	14 70%	122 85% c	132 86% c	87 86% c	83 89% C	9 100% c	44 80%	26 87%	155 87% I	19 73%	35 85%	21 100% IjkLmO	56 81%	26 93% I	7 100%	26 90%	32 91% I	279 87%	168 84%
English Literature risks becoming outdated unless it becomes easier for students and teachers to engage with it in new ways	415 80%	184 80%	231 79%	13 65%	119 83% cG	132 86% CfG	77 76%	67 72%	7 78%	40 73%	26 87% p	154 86% ILnOP	18 69%	31 76%	15 71%	50 72%	18 64%	7 100% p	24 83%	32 91% ILmnOP	244 76%	171 86% T
English literature and the UK's literary heritage is accessible for young people	350 67%	175 76% B	175 60%	14 70%	111 78% FG	109 71% Fg	55 54%	55 59%	6 67%	38 69%		142 79% JLMOPRS	16 62%	26 63%	14 67%	41 59%	16 57%	4 57%	17 59%	20 57%	199 62%	151 76% T



5. Which of the following, if any, do you think would help you to support your students? Base: All English teachers

		G	ender			Ag	je								Regio	n					Schoo	l type
	Total	Male	Female	18-24	25-34	35-44	45-54	55-64	65+	East	East Mid- lands	London	North East	North West	Scot -land	South East	South West	Wales	West Mid- lands	Yorks / Humb	Public	Priv -ate
Significance Level: 90% Significance Level: 95%		a A	b B	c C	d D	e E	f F	g G	h H	i	j J	k K	L	m M	n N	0 O	p P	q Q	r R	s S	t T	u U
Total	520 100%	229 100%	291 100%	20 100%	143 100%	154 100%	101 100%	93 100%	9 100%	55 100%	30 100%	179 100%	26 100%	41 100%	21 100%	69 100%	28 100%	7 100%	29 100%	35 100%	321 100%	199 100%
Greater access to free resources	209 40%	78 34%	131 45% A	5 25%	45 31%	58 38%	47 47% cD	51 55% CDE	3 33%	23 42%	13 43%	57 32%	12 46%	17 41%	6 29%	40 58% iKmNRS	14 50% k	5 71% Knrs	10 34%	12 34%	149 46% U	60 30%
More school trips to venues such as libraries, museums, galleries, theatres, etc.	185 36%	65 28%	120 41% A	4 20%	47 33%	57 37%	45 45% CdG	27 29%	5 56% c	23 42%	11 37%	60 34%	9 35%	13 32%	8 38%	24 35%	10 36%	3 43%	11 38%	13 37%	121 38%	64 32%
Greater access to engaging digital resources	168 32%	83 36% b	85 29%	4 20%	40 28%	53 34%	30 30%	38 41% cD	3 33%	21 38%	10 33%	57 32%	6 23%	14 34%	4 19%	19 28%	11 39%	2 29%	15 52% KLNOS	9 26%	100 31%	68 34%
More trustworthy and reliable online resources for students	167 32%	74 32%	93 32%	10 50% df	41 29%	54 35%	28 28%	31 33%	3 33%	13 24%	7 23%	60 34%	5 19%	12 29%	8 38%	30 43% IjLP	6 21%	4 57% ijlp	8 28%	14 40% I	97 30%	70 35%
Easier access to high-quality film and video content	149 29%	61 27%	88 30%	3 15%	49 34% cf	40 26%	23 23%	31 33%	3 33%	17 31%	9 30%	61 34% IMS	4 15%	7 17%	5 24%	22 32% m	9 32%	1 14%	8 28%	6 17%	85 26%	64 32%
More resources designed to work well on smartphones and tablets	137 26%	62 27%	75 26%	3 15%	44 31% h	36 23%	33 33% H	21 23%	-	12 22%	10 33%	46 26%	5 19%	10 24%	6 29%	17 25%	7 25%	2 29%	13 45% IKLmo	9 26%	90 28%	47 24%
More access to the historic and cultural collections of libraries, museums, galleries, theatres etc.	132 25%	57 25%	75 26%	4 20%	44 31% fg	42 27%	20 20%	19 20%	3 33%	22 40% jlmOPQR	6 20%	51 28% q	5 19%	9 22%	7 33% q	13 19%	5 18%	- -	5 17%	9 26%	73 23%	59 30% t
Greater support from cultural organisations such as libraries, museums, galleries, theatres, etc.	129 25%	63 28%	66 23%	7 35%	37 26%	40 26%	20 20%	22 24%	3 33%	11 20%	7 23%	37 21%	10 38% iKOr	15 37% iKOr	7 33%	13 19%	7 25%	3 43%	5 17%	14 40% IKOr	81 25%	48 24%

Columns Tested: A,B - C,D,E,F,G,H - I,J,K,L,M,N,O,P,Q,R,S - T,U



5. Which of the following, if any, do you think would help you to support your students? Base: All English teachers

		Ge	ender			A	ge								Region						Schoo	ol type
	Tabel	Mala	F	40.04	05.04	25.44	45.54	EE 04	05	F I	East Mid-	Link	North	North	Scot	South	South	\A/-1	West Mid-	Yorks /	D LE	Priv
0: :5 1 1000/	Total		Female	18-24	25-34	35-44	45-54	55-64	65+	East	lands	London	East	West	-land	East	West	Wales	lands	Humb	Public	-ate
Significance Level: 90%		a	b	С	d	e	1	g	n	!	j	K	. !	m	n	0	p	q	r	S	t t	u
Significance Level: 95%		A	В	C	D	E	F	G	Н		J	K	L	M	N	0	Р	Q	R	S	T	U
Total	520	229	291	20	143	154	101	93	9	55	30	179	26	41	21	69	28	7	29	35	321	199
1	100%	100%		100%			100%	100%		100%	100%		100%	100%	100%	100%	100%	100%	100%	100%	100%	100%
More access to original literary drafts and historic documents to bring literature to life	128 25%	59 26%	69	3 15%	34 24%	46	25 25%	19 20%	1 11%	12 22%	10 33% ar	45 25%	9	12 29%	6 29%	14 20%	7 25%	-	4 14%	9 26%	66 21%	62 31% T
											٩٠		٩٠									.
Easier access to high-quality literary criticism	400	C4	00	_	20	20	00	47	•	_	7	45	40	44	^	45	_	,	_	40	7.4	40
and new critical perspectives	123	61	62	5	36	36	26	17	3	8	/	45	10	11	6	15	5	1	5	10	74	49
	24%	27%	21%	25%	25%	23%	26%	18%	33%	15%	23%	25%	38% lpr	27%	29%	22%	18%	14%	17%	29%	23%	25%
None of the above	11	8	3	4	4	_	2	1	_	1	_	6	1	1	_	_	1	-	1	_	9	2
	2%	3%	1%	20%	3%	-	2%	1%	-	2%	-	3%	4%	2%	-	-	4%	-	3%	-	3%	1%
		b		DEFG	Ε		е															

